

PROPERTY AND CASUALTY COMPANIES - ASSOCIATION EDITION

QUARTERLY STATEMENT

AS OF MARCH 31, 2021

OF THE CONDITION AND AFFAIRS OF THE

UNITED GUARANTY RESIDENTIAL INSURANCE COMPANY 1279 279

| NAK | (Current) | (Prior) | by Code _15873 Employers | 1D Number 42-0885398 | | |
|-------------------------------|------------------------------|-------------|---------------------------------------|--|--|--|
| Organized under the Laws of | | | , State of Domicile or Port of I | Entry NC | | |
| Country of Domicile | | United Sta | tes of America | | | |
| Incorporated/Organized | 11/27/1963 | | Commenced Business | 12/18/1963 | | |
| Statutory Home Office | 230 North Eln | n Street | | Greensboro, NC, US 27401 | | |
| | (Street and N | lumber) | (City or | Town, State, Country and Zip Code) | | |
| Main Administrative Office | | 230 Nor | th Elm Street | | | |
| | | (Street a | and Number) | | | |
| | Greensboro, NC. US 27401 | | | 800-334-8966 | | |
| (City or 1 | Town, State, Country and Zip | Code) | | rea Code) (Telephone Number) | | |
| Mail Address | Post Office Box 20 | | | Greensboro, NC, US 27420 | | |
| | (Street and Number or F | P.O. Box) | (City or | Town, State, Country and Zip Code) | | |
| Primary Location of Books and | Records | 230 No | rth Elm Street | | | |
| | | (Street a | and Number) | | | |
| | Greensboro, NC, US 27401 | | 800-334-8966 | | | |
| (City or 1 | Town, State, Country and Zip | Code) | (A | rea Code) (Telephone Number) | | |
| Internet Website Address | | www.a | archmi.com | | | |
| Statutory Statement Contact | David | d Lee Dixon | | 336-412-0800 | | |
| Statetory Statement Contact | Davi | (Name) | · · · · · · · · · · · · · · · · · · · | (Area Code) (Telephone Number) | | |
| statute | oryaccountingteam@archmi.c | · / | | 336-217-4402 | | |
| | (E-mail Address) | - | (FAX Number) | | | |
| | | OF | FICERS | | | |
| President & Chief | | | Executive Vice President & | | | |
| Executive Officer | Robert Michae | Schmeiser | Chief Financial Officer | Thomas Harrison Jeter | | |
| | i tobott miningo | Gallinoidor | Senior Vice President & | The nacional de la constant de la co | | |
| Vice President & Secretary | Theresa Mari | e Cameron | | Brian Joseph Smith | | |
| | | 0 | THER | | | |
| Chend Ann Feltaen, Evecut | ive Vice President & Chief | - | Recutive Vice President & Chief | Carl Edward Tyree, Executive Vice President & Chief | | |
| Risk O | | | Actuary | Sales Officer | | |
| Tracie Renee Cranford, S | Senior Vice President & | | | | | |
| Treas | surer | | | | | |
| | | DIRECTORS | OR TRUSTEES | | | |
| Robert Michae | el Schmeiser | | Harrison Jeter | John Edward Gaines | | |
| Carl Edwa | ard Tyree | Thoma | s Michael Hitt | | | |
| | | | | | | |

North Carolina State of - SS: County of Guilford

The officers of this reporting entity being duly sworn, each depose and say that they are the described officers of said reporting entity, and that on the reporting period stated above, all of the herein described assets were the absolute property of the said reporting entity, free and clear from any liens or claims thereon, except as herein stated, and that this statement, together with related exhibits, schedules and explanations therein contained, annexed or referred to, is a full and true statement of all the assets and liabilities and of the condition and affairs of the said reporting entity as of the reporting period stated above, and of its income and deductions therefrom for the period ended, and have been completed in accordance with the NAIC Annual Statement Instructions and Accounting Practices and Procedures manual except to the extent that: {1} state law may differ, or, (2) that state rules or regulations require differences in reporting not related to accounting practices and procedures, according to the best of their information, knowledge and belief, respectively. Furthermore, the scope of this attestation by the described officers also includes the related corresponding electronic filing with the NAIC, when required, that is an exact copy (except for formatting priferences due to electronic filing) of the enclosed statement. The electronic filing may be requested by various regulators in lieu of or in addition to the enclosed statement.

to the enclosed statement

a 11

ADO L

Robert Michael Schmeiser President & Chief Executive Officer

day of

du L

Subscribed and sworn to before me this

Theresa Marie Cameror

Vice President & Secretary

Thomas Harrison Jeter Executive Vice President & Chief Financial Officer

Yes[X]No[]

a. Is this an original filing?

b. If no, Field

- State the amendment number....
 Date filed
- 3. Number of pages attached.....

NOTARY PUBLIC DONNA O. ROBBINS CASWELL COUNTY, NC My Commission Expires Nov. 26, 2021

Arth

ma

202

art

atary

10

| | AS | SETS | | | |
|-------------------------|--|---------------|--------------------|---|-------------------------------|
| | | | 4 | | |
| | | 1 | 2 | 3 Net Admitted Assets | December 31 Prior Year Net |
| | | Assets | Nonadmitted Assets | | Admitted Assets |
| 1. | Bonds | 1,860,542,365 | 0 | 1,860,542,365 | 1,817,684,393 |
| 2. | Stocks: | | | | |
| | 2.1 Preferred stocks | | | | |
| | 2.2 Common stocks | | 0 | | 0 |
| 3. | Mortgage loans on real estate: | | | | |
| | 3.1 First liens | | | | 0 |
| | 3.2 Other than first liens | 0 | 0 | 0 | 0 |
| 4. | Real estate: | | | | |
| | 4.1 Properties occupied by the company (less \$0 | | | | |
| | encumbrances) | 0 | 0 | 0 | 0 |
| | 4.2 Properties held for the production of income (less | | | | |
| | \$0 encumbrances) | 0 | 0 | 0 | 0 |
| | 4.3 Properties held for sale (less \$0 | | | | |
| | encumbrances) | 0 | 0 | 0 | 0 |
| 5. | Cash (\$21,664,961), cash equivalents | | | | |
| | (\$49,695,595) and short-term | | | | |
| | investments (\$0) | | 0 | | |
| 6. | Contract loans (including \$0 premium notes) | 0 | 0 | 0 | 0 |
| 7. | Derivatives | 0 | 0 | 0 | 0 |
| 8. | Other invested assets | | | | 0 |
| 9. | Receivables for securities | | | | .62,260 |
| 10. | Securities lending reinvested collateral assets | | | | |
| 11. | Aggregate write-ins for invested assets | | | | |
| 12. | Subtotals, cash and invested assets (Lines 1 to 11) | | | | |
| 13. | Title plants less \$0 charged off (for Title insurers | | | ,,,,,,,,,,,,,,,,,,,,,,,,,,,,,,,,,,,,,,, | ,, |
| | only) | 0 | 0 | 0 | 0 |
| 14. | Investment income due and accrued | | | | |
| 15. | Premiums and considerations: | | | | |
| | 15.1 Uncollected premiums and agents' balances in the course of collection | 51 561 357 | 0 | 51 561 357 | 51 612 793 |
| | 15.2 Deferred premiums, agents' balances and installments booked but | | | | |
| | deferred and not yet due (including \$0 | | | | |
| | earned but unbilled premiums) | 0 | 0 | 0 | 0 |
| | 15.3 Accrued retrospective premiums (\$0) and | | | | |
| | contracts subject to redetermination (\$0) | 0 | 0 | 0 | 0 |
| 16. | Reinsurance: | | | | |
| 10. | 16.1 Amounts recoverable from reinsurers | 289 959 | 0 | 289,959 | 683 394 |
| | 16.2 Funds held by or deposited with reinsured companies | | | | 0 |
| | 16.3 Other amounts receivable under reinsurance contracts | | | 0 | 0 |
| 17 | Amounts receivable relating to uninsured plans | | | | 0 |
| | Current federal and foreign income tax recoverable and interest thereon | | | | 0 |
| | Net deferred tax asset | | | | |
| 19. | Guaranty funds receivable or on deposit | | | | |
| 20. | Electronic data processing equipment and software | | | | 0 |
| 21. | Furniture and equipment, including health care delivery assets | | | | |
| 2 | (\$ | 0 | 0 | 0 | 0 |
| 22. | Net adjustment in assets and liabilities due to foreign exchange rates | | | | |
| 23. | Receivables from parent, subsidiaries and affiliates | | | | |
| 24. | Health care (\$0) and other amounts receivable | | | | |
| 2 4 . 25. | Aggregate write-ins for other than invested assets | | | | |
| 25. 26. | Total assets excluding Separate Accounts, Segregated Accounts and | | | | |
| 20. | Protected Cell Accounts (Lines 12 to 25) | | | 2,023,176,396 | |
| 27. | From Separate Accounts, Segregated Accounts and Protected Cell | | | | |
| | Accounts | | | | |
| 28. | Total (Lines 26 and 27) | 2,362,920,374 | 339,743,978 | 2,023,176,396 | 1,948,083,909 |
| | DETAILS OF WRITE-INS | | | | |
| 1101. | | | | | |
| 1102. | | | | | |
| 1103. | | | | | |
| 1198. | Summary of remaining write-ins for Line 11 from overflow page | 0 | 0 | 0 | 0 |
| 1199. | Totals (Lines 1101 through 1103 plus 1198)(Line 11 above) | 0 | | - | 0 |
| 2501. | Licensed purchased | | | 0 | 0 |
| 2502. | State premium tax recoverable | | 0 | | |
| 2503. | Prepaid expenses | | | 0 | 0 |
| 2598. | Summary of remaining write-ins for Line 25 from overflow page | | 0 | | |
| 2599. | Totals (Lines 2501 through 2503 plus 2598)(Line 25 above) | 7,502,059 | | | 808,028 |

ASSETS

LIABILITIES, SURPLUS AND OTHER FUNDS

| | | 1 Current Statement Date | 2 December 31, Prior Year |
|----------------|---|--------------------------------|---------------------------------|
| 1. | Losses (current accident year \$ | | |
| 2. | Reinsurance payable on paid losses and loss adjustment expenses | | 0 |
| 3. | Loss adjustment expenses | | 7, 174, 320 |
| 4. | Commissions payable, contingent commissions and other similar charges | | 0 |
| 5. | Other expenses (excluding taxes, licenses and fees) | | |
| 6. | Taxes, licenses and fees (excluding federal and foreign income taxes) | | |
| 7.1 | Current federal and foreign income taxes (including \$1,433,034 on realized capital gains (losses)) | | 5,380,404 |
| 7.2 | Net deferred tax liability | | 0 |
| 8. | Borrowed money \$0 and interest thereon \$0 | | 0 |
| 9. | Unearned premiums (after deducting unearned premiums for ceded reinsurance of \$ | | |
| | including warranty reserves of \$0 and accrued accident and health experience rating refunds | | |
| | including \$0 for medical loss ratio rebate per the Public Health Service Act) | | |
| 10. | Advance premium | | |
| 11. | Dividends declared and unpaid: | | |
| | 11.1 Stockholders | | 0 |
| | 11.2 Policyholders | | 0 |
| 12. | Ceded reinsurance premiums payable (net of ceding commissions) | | |
| 13. | Funds held by company under reinsurance treaties | | 0 |
| 14. | Amounts withheld or retained by company for account of others | | 0 |
| 15. | Remittances and items not allocated | | 2,839,205 |
| 16. | Provision for reinsurance (including \$0 certified) | | 0 |
| 17. | Net adjustments in assets and liabilities due to foreign exchange rates | | 0 |
| 18. | Drafts outstanding | | 0 |
| 19. | Payable to parent, subsidiaries and affiliates | | |
| 20. | Derivatives | | 0 |
| 21. | Payable for securities | | 0 |
| 22. | Payable for securities lending | | 0 |
| 23. | Liability for amounts held under uninsured plans | | 0 |
| 24. | Capital notes \$0 and interest thereon \$0 | | 0 |
| 25. | Aggregate write-ins for liabilities | 1,473,864,847 | 1,437,133,256 |
| 26. | Total liabilities excluding protected cell liabilities (Lines 1 through 25) | | 1,766,696,642 |
| 27. | Protected cell liabilities | | .0 |
| 28. | Total liabilities (Lines 26 and 27) | | |
| 29. | Aggregate write-ins for special surplus funds | | 0 |
| 30. | Common capital stock | | |
| 31. | Preferred capital stock | | |
| 32. | Aggregate write-ins for other than special surplus funds | | .0 |
| 33. | Surplus notes | | .0 |
| 34. | Gross paid in and contributed surplus | | |
| 35. | Unassigned funds (surplus) | | 135,608,579 |
| | Less treasury stock, at cost: | | , , |
| | 36.10 shares common (value included in Line 30 \$ | 0 | 0 |
| | 36.20 shares preferred (value included in Line 31 \$ | | 0 |
| 37. | Surplus as regards policyholders (Lines 29 to 35, less 36) | | 181,387,267 |
| | Totals (Page 2, Line 28, Col. 3) | 2,023,176,396 | 1,948,083,909 |
| | DETAILS OF WRITE-INS | _,, | .,,,, |
| 2501. | Contingency reserve | 1 456 063 823 | 1 419 894 152 |
| 2501. | Deferred ceding commission | | |
| 2502. | Premium refund reserve | | |
| 2503. 2598. | Summary of remaining write-ins for Line 25 from overflow page | | |
| 2598. 2599. | Totals (Lines 2501 through 2503 plus 2598)(Line 25 above) | 1,473,864,847 | 1,437,133,256 |
| 2901. | Totals (Lines 2501 through 2505 plus 2598)(Line 25 above) | | , , , |
| 2901. 2902. | | | |
| 2902. 2903. | | | |
| 2903. 2998. | | | |
| | Summary of remaining write-ins for Line 29 from overflow page | | 0 |
| 2999. | Totals (Lines 2901 through 2903 plus 2998)(Line 29 above) | | - |
| 3201. | | | |
| 3202. | | | |
| 3203. | Summary of ramaining write ing for Ling 22 from everflow page | | 0 |
| 3298. | Summary of remaining write-ins for Line 32 from overflow page | | 0 0 |
| 3299. | Totals (Lines 3201 through 3203 plus 3298)(Line 32 above) | U | U |

STATEMENT OF INCOME

| | | 1 Current | 2 Prior Year | 3 Prior Year Ended |
|---|---|---|----------------------------|---|
| | | Year to Date | to Date | December 31 |
| | UNDERWRITING INCOME | | to Date | December of |
| 1. | | | | |
| 1. | 1.1 Direct (written \$ | 01 160 33/ | 133,995,569 | |
| 1 | 1.2 Assumed (written \$ | | | |
| 1 | 1.3 Ceded (written \$ | | | |
| 1 | | | | |
| 1 | | | | |
| | DEDUCTIONS: | | | |
| 2. | Losses incurred (current accident year \$ | | | 100 001 007 |
| 1 | 2.1 Direct | | | |
| 1 | 2.2 Assumed | | | |
| 1 | 2.3 Ceded | | | |
| 1 | 2.4 Net | | | |
| 3. | Loss adjustment expenses incurred | | | 4,201,831 |
| 4. | Other underwriting expenses incurred | | | |
| 5. | Aggregate write-ins for underwriting deductions | | | 0 |
| 6. | Total underwriting deductions (Lines 2 through 5) | | | |
| 7. | Net income of protected cells | | 0 | 0 |
| 8. | Net underwriting gain or (loss) (Line 1 minus Line 6 + Line 7) | | | 149.630.340 |
| | | | | |
| 9. | Net investment income earned | 9 315 518 | 10 594 357 | |
| 10. | Net realized capital gains (losses) less capital gains tax of \$ | | 12,442,218 | 40,004,113 |
| | | 14 706 459 | | |
| 11. | Net investment gain (loss) (Lines 9 + 10) | | | |
| 1 | OTHER INCOME | | | |
| 12. | Net gain or (loss) from agents' or premium balances charged off (amount recovered | | | |
| | \$0 amount charged off \$0) | | 0 | |
| 13. | Finance and service charges not included in premiums | | 0 | 0 |
| 14. | Aggregate write-ins for miscellaneous income | | 15,500 | 15,500 |
| 15. | Total other income (Lines 12 through 14) | 0 | 15,500 | 15,500 |
| 16. | Net income before dividends to policyholders, after capital gains tax and before all other federal | | | |
| | and foreign income taxes (Lines 8 + 11 + 15) | | | |
| 17. | Dividends to policyholders | | 0 | 0 |
| 18. | Net income, after dividends to policyholders, after capital gains tax and before all other federal and | | | |
| | foreign income taxes (Line 16 minus Line 17) | | | |
| 19. | Federal and foreign income taxes incurred | 8,557,454 | 9,930,729 | 88,128,452 |
| 20. | Net income (Line 18 minus Line 19)(to Line 22) | | 68,288,049 | 138,800,985 |
| 20. | CAPITAL AND SURPLUS ACCOUNT | ,0.0,00. | ,200,010 | , |
| 21. | Surplus as regards policyholders, December 31 prior year | 181,387,267 | 184,787,640 | 184,787,640 |
| | Net income (from Line 20) | | | |
| 22. | | | | |
| 23. | Net transfers (to) from Protected Cell accounts | | | |
| 24. | Change in net unrealized capital gains (losses) less capital gains tax of \$ | | (2,199,435) | |
| 25. | Change in net unrealized foreign exchange capital gain (loss) | 0 | 0 | 0 |
| 26. | Change in net deferred income tax | | | |
| 27. | Change in nonadmitted assets | | | |
| 28. | Change in provision for reinsurance | | 0 | 0 |
| 29. | Change in surplus notes | 0 | 0 | 0 |
| 30. | Surplus (contributed to) withdrawn from protected cells | | 0 | 0 |
| 31. | Cumulative effect of changes in accounting principles | | 0 | 0 |
| 32. | Capital changes: | | | |
| - | 32.1 Paid in | 0 | 0 | 0 |
| 1 | 32.2 Transferred from surplus (Stock Dividend) | | 0 | 0 |
| 1 | 32.3 Transferred to surplus | | 0 | 0 |
| 33. | Surplus adjustments: | | | |
| 55. | 33.1 Paid in | 0 | .0 | 0 |
| | 33.1 Paid in | | | U |
| | | | | 0 |
| | 33.3 Transferred from capital | | | _ |
| 34. 25 | Net remittances from or (to) Home Office | 0 | 0 . | 0 |
| 35. | Dividends to stockholders | | 0 | 0 |
| 36. | Change in treasury stock | | | |
| 37. | Aggregate write-ins for gains and losses in surplus | | (43,287,870) | (144,800,095) |
| 38. | Change in surplus as regards policyholders (Lines 22 through 37) | 13,824,385 | 26,951,025 | (3,400,373) |
| 39. | Surplus as regards policyholders, as of statement date (Lines 21 plus 38) | 195,211,652 | 211,738,665 | 181,387,267 |
| | DETAILS OF WRITE-INS | | | |
| 0501. | | | | |
| 0502. | | | | |
| | | | | |
| 0503 | | | .0 | 0 |
| 0503. 0598. | Summary of remaining write-ins for Line 5 from overflow page | | | |
| 0598. | Summary of remaining write-ins for Line 5 from overflow page Totals (Lines 0501 through 0503 plus 0598)(Line 5 above) | | 0 | Λ |
| 0598. 0599. | Totals (Lines 0501 through 0503 plus 0598)(Line 5 above) | 0 | 0 | 15 500 |
| 0598. 0599. 1401. | | 0 | 0 | 0 |
| 0598. 0599. 1401. 1402. | Totals (Lines 0501 through 0503 plus 0598)(Line 5 above) New Jersey BEIP Credit | 0 | 0 | 0 |
| 0598. 0599. 1401. 1402. 1403. | Totals (Lines 0501 through 0503 plus 0598)(Line 5 above) New Jersey BEIP Credit | 0 | 0 | |
| 0598. 0599. 1401. 1402. 1403. 1498. | Totals (Lines 0501 through 0503 plus 0598)(Line 5 above) New Jersey BEIP Credit Summary of remaining write-ins for Line 14 from overflow page | 0 | 0 | 0 |
| 0598. 0599. 1401. 1402. 1403. 1498. 1499. | Totals (Lines 0501 through 0503 plus 0598)(Line 5 above) New Jersey BEIP Credit Summary of remaining write-ins for Line 14 from overflow page Totals (Lines 1401 through 1403 plus 1498)(Line 14 above) | 0 0 0 0 | 0 15,500 0 15,500 | 0 15,500 |
| 0598. 0599. 1401. 1402. 1403. 1498. 1499. 3701. | Totals (Lines 0501 through 0503 plus 0598)(Line 5 above) New Jersey BEIP Credit Summary of remaining write-ins for Line 14 from overflow page Totals (Lines 1401 through 1403 plus 1498)(Line 14 above) Addition to the contingency reserve | 0 0 0 0 0 0 0 0 0 0 0 | 0 | 0 |
| 0598. 0599. 1401. 1402. 1403. 1498. 1499. | Totals (Lines 0501 through 0503 plus 0598)(Line 5 above) New Jersey BEIP Credit Summary of remaining write-ins for Line 14 from overflow page Totals (Lines 1401 through 1403 plus 1498)(Line 14 above) | 0 0 0 0 0 0 0 0 0 0 0 | 0 | 0 15,500 |
| 0598. 0599. 1401. 1402. 1403. 1498. 1499. 3701. | Totals (Lines 0501 through 0503 plus 0598)(Line 5 above) New Jersey BEIP Credit Summary of remaining write-ins for Line 14 from overflow page Totals (Lines 1401 through 1403 plus 1498)(Line 14 above) Addition to the contingency reserve Release of the contingency reserve due to excess losses | 0 0 0 0 0 0 | 0 | 0 |
| 0598. 0599. 1401. 1402. 1403. 1498. 1499. 3701. 3702. | Totals (Lines 0501 through 0503 plus 0598)(Line 5 above) New Jersey BEIP Credit Summary of remaining write-ins for Line 14 from overflow page Totals (Lines 1401 through 1403 plus 1498)(Line 14 above) Addition to the contingency reserve Release of the contingency reserve due to excess losses | 0 0 0 0 0 0 | 0 | 0 15,500 (169,273,911) .24,473,816 |

CASH FLOW

| | CACITI LON | 1 | 2 | 3 |
|------------|---|-------------------------|-----------------------|---------------------------------|
| | | Current Year To Date | Prior Year To Date | Prior Year Ended December 31 |
| | Cash from Operations | | | |
| 1. Prer | niums collected net of reinsurance | | | |
| 2. Net | investment income | 10,411,132 | | 41,690,516 |
| 3. Misc | cellaneous income | 0 | 15,500 | 15,500 |
| 4. Tota | al (Lines 1 to 3) | 75,926,411 | 87,275,559 | 310, 178, 188 |
| 5. Ben | efit and loss related payments | | 1,818,024 | |
| 6. Net | transfers to Separate Accounts, Segregated Accounts and Protected Cell Accounts | 0 | 0 | 0 |
| 7. Com | nmissions, expenses paid and aggregate write-ins for deductions | | | |
| 8. Divid | dends paid to policyholders | 0 | 0 | 0 |
| 9. Fede | eral and foreign income taxes paid (recovered) net of \$0 tax on capital | | | |
| gai | ins (losses) | 0 | (1) | 95,623,487 |
| 10. Tota | al (Lines 5 through 9) | 13,380,228 | 17,332,504 | 164,365,953 |
| 11. Net | cash from operations (Line 4 minus Line 10) | 62,546,183 | 69,943,055 | 145,812,235 |
| | | | | |
| | Cash from Investments | | | |
| | ceeds from investments sold, matured or repaid: | | | |
| | Bonds | | | |
| | Stocks | | | |
| | Mortgage loans | | | |
| | Real estate | | | |
| | Other invested assets | | | |
| 12.6 | Net gains or (losses) on cash, cash equivalents and short-term investments | 0 | 0 | 0 |
| 12.7 | Miscellaneous proceeds | 6,062,260 | 11,965,425 | 0 |
| 12.8 | Total investment proceeds (Lines 12.1 to 12.7) | | 613,097,408 | 2,097,404,246 |
| 13. Cost | t of investments acquired (long-term only): | | | |
| 13.1 | Bonds | | | 2,253,779,241 |
| 13.2 | Stocks | | 0 | 0 |
| 13.3 | Mortgage loans | 0 | 0 | 0 |
| 13.4 | Real estate | 0 | | |
| 13.5 | Other invested assets | 0 | 0 | 0 |
| 13.6 | Miscellaneous applications | 0 | 12,707 | 61,597 |
| 13.7 | 7 Total investments acquired (Lines 13.1 to 13.6) | 393,145,113 | 632,696,326 | 2,254,137,049 |
| 14. Net | increase (or decrease) in contract loans and premium notes | 0 | 0 | 0 |
| 15. Net | cash from investments (Line 12.8 minus Line 13.7 and Line 14) | (30,932,609) | (19,598,918) | (156,732,803 |
| | | | | |
| | Cash from Financing and Miscellaneous Sources | | | |
| 16. Cas | h provided (applied): | | | |
| 16.1 | Surplus notes, capital notes | 0 | 0 | 0 |
| 16.2 | Capital and paid in surplus, less treasury stock | 0 | 0 | 0 |
| 16.3 | Borrowed funds | 0 | 0 | 0 |
| 16.4 | Net deposits on deposit-type contracts and other insurance liabilities | 0 | 0 | 0 |
| 16.5 | Dividends to stockholders | 0 | 0 | 0 |
| 16.6 | Other cash provided (applied) | 2,132,154 | 6,772,066 | 5,610,410 |
| | cash from financing and miscellaneous sources (Line 16.1 through Line 16.4 minus Line 16.5 s Line 16.6) | 2,132,154 | 6,772,066 | 5,610,410 |
| | | , , , , , | , , | |
| F | RECONCILIATION OF CASH, CASH EQUIVALENTS AND SHORT-TERM INVESTMENTS | | | |
| 18. Net | change in cash, cash equivalents and short-term investments (Line 11, plus Lines 15 and 17) | | | (5,310,158 |
| 19. Cas | h, cash equivalents and short-term investments: | | | |
| 19.1 | Beginning of year | | | |
| 19.2 | P. End of period (Line 18 plus Line 19.1) | 71,360,556 | 100,041,191 | 37,614,829 |
| | mental disclosures of cash flow information for non-cash transactions: | | | |
| 20.0001. C | Change in contingency reserve | | | |
| | Change in premium refund reserve | | | (1,298,868 4,503,111 |
| | Change in escheatable and stale checks | | | |

NOTE 1 Summary of Significant Accounting Policies and Going Concern

Accounting Practices А

The accompanying financial statements of United Guaranty Residential Insurance Company (the "Company") are presented on the basis of accounting practices prescribed or permitted by the North Carolina Department of Insurance (the "Department").

The Department recognizes only statutory accounting practices prescribed or permitted by the state of North Carolina (the "State") for determining and reporting the financial condition and results of operations of an insurance company and for determining its solvency under the North Carolina insurance law. The National Association of Insurance Commissioners' (NAIC) Accounting Practices and Procedures manual (NAIC SAP) has been adopted as a component of prescribed or permitted practices by the State.

There are no changes in surplus in the accompanying financial statements due to differences between the state of North Carolina prescribed accounting practices and those of the NAIC. Reconciliations of net income and policyholder's surplus between the amounts reported in the accompanying financial statements (NC Basis) and NAIC SAP follow:

| | | F/S | F/S | | | |
|---|--------------------|------|--------|----|-------------|-------------------|
| | SSAP # | Page | Line # | | 2021 | 2020 |
| NET INCOME | | | | | | |
| (1) State basis (Page 4, Line 20, Columns 1 & 3) | XXX | XXX | XXX | \$ | 47,978,034 | \$ 138,800,985 |
| (2) State Prescribed Practices that are an increase/(decre | ease) from NAIC SA | AP: | | | | |
| | | | | | | |
| (3) State Permitted Practices that are an increase/(decrease) | ase) from NAIC SA | P: | | | | |
| (4) NAIC SAD (1.2.2-4) | | | | | 17.070.004 | 100 000 005 |
| (4) NAIC SAP (1-2-3=4) | XXX | XXX | XXX | \$ | 47,978,034 | \$ 138,800,985 |
| SURPLUS | | | | | | |
| (5) State basis (Page 3, Line 37, Columns 1 & 2) | XXX | XXX | XXX | \$ | 195,211,652 | \$ 181,387,267 |
| (6) State Prescribed Practices that are an increase/(decre | ease) from NAIC SA | AP: | | | | |
| | | | | 1 | | |
| (7) State Permitted Practices that are an increase/(decrea | ase) from NAIC SA | P: | | | | |
| | | | | | | |
| (8) NAIC SAP (5-6-7=8) | XXX | XXX | XXX | \$ | 195,211,652 | \$ 181,387,267 |

С Accounting Policy

(2) Basis for Bonds, Mandatory Convertible Securities, SVO-Identified Investments and Amortization Method

(2) Basis for Bonds, Mandatory Convertible Securities, SVO-Identified Investments and Amortization Method Bonds, Ioan backed and structured securities ("LBASS") with an NAIC designation (as obtained from the NAIC Investment Analysis Office ("IAO")) of "1" or "2" (considered to be investment grade) are carried at amortized cost. Bonds and LBaSS with an NAIC designation of "3", "4", "5", "5GI", "6" or "6*" (considered to be non-investment grade) are carried at the lower of amortized cost or fair value. LBaSS fair values are determined using independent pricing services and broker quotes. Bond and LBaSS securities are assigned a 5* designation when the following conditions are met: a) the documentation required for a full credit analysis did not exist, b) the issuer/obligor has made all contracted interest and principal payments, and c) an expectation of repayment of interest and principal exists. Bonds and LBaSS that have not been filed and have not received a designation in over a year, from the NAIC IAO, are assigned a 6* designation and carried at zero, with unrealized losses charged to surplus. Bond and LBaSS securities that have been filed and received a 6* designation can carry a value greater than zero. Amortization of premium or discould and LBaSS is calculated using the effective vield method. or discount on bonds and LBaSS is calculated using the effective yield method.

Additionally, mortgage-backed securities and asset backed securities prepayment assumptions were obtained from an outside vendor or internal estimates. The retrospective adjustment method is used to account for the effect of unscheduled payments affecting high credit quality securities, while securities with less than high credit quality and securities for which the collection of all contractual cash flows is not probable are both accounted for using the prospective adjustment method.

(6) Basis for Loan-Backed Securities and Adjustment Methodology

Refer to Note 1.C. (2) above

D. Going Concern

Based upon its evaluation of relevant conditions and events, management does not have substantial doubt about the Company's ability to continue as a going concern.

NOTE 2 Accounting Changes and Corrections of Errors

Not Applicable

NOTE 3 Business Combinations and Goodwill

- Statutory Purchase Method Α. Not Applicable
- в Statutory Merger Not Applicable
- C. Impairment Loss Not Applicable

NOTE 4 Discontinued Operations

Not Applicable

NOTE 5 Investments

D. Loan-Backed Securities

- (1) Description of Sources Used To Determine Prepayment Sources Prepayment assumptions for single class, multi-class mortgage-back and asset-backed securities are obtained from independent third party services or internal estimates. These assumptions are consistent with the current interest rate and economic environment.
- (2) Securities With Recognized Other-Than-Temporary-Impairment Not Applicable
- (3) Recognized OTTI Not Applicable

NOTES TO FINANCIAL STATEMENTS

(4) All impaired securities (fair value is less than cost or amortized cost) for which an other-than-temporary impairment has not been recognized in earnings as a realized loss (including securities with a recognized other-than-temporary impairment for non-interest related declines when a non-recognized interest related impairment remains):

| a) The aggregate amount of unrealized losses: | | |
|--|-------------------|--|
| 1. Less than 12 Months | \$ 1,514,080 | |
| 2. 12 Months or Longer | \$ 654,892 | |
| b)The aggregate related fair value of securities with unrealized losses: | | |
| 1. Less than 12 Months | \$ 129,339,602 | |
| 2. 12 Months or Longer | \$ 40.244.618 | |

- (5) Information Investor Considered In Conclusion That Impairments Are Not Other-Than-Temporary In accordance with SSAP No. 43R, Loan-backed and Structured Securities – Revised, the Company's loan-backed securities are stated at amortized cost. When evaluating whether a decline in value is other-than-temporary, the Company considers several factors, including, but not limited to, the following: The extent and the duration of the decline in value; The reasons for the decline in value (credit event, interest related or market fluctuations); The financial position and access to capital of the issuer, including the current and future impact of any specific events; Our intent to sell the securities, or whether it is more likely than not that we will be required to sell it before recovery; and the financial condition and near term prospects of the issuer. Impairment due to deterioration in credit that results in a conclusion that the present value of cash flows expected to be collected will not be sufficient to recover the amortized cost basis of the securities is considered other-than-temporary. Other declines in fair value (for example, due to interest rate changes, sector credit rating changes or company-specific rating changes) that result in a conclusion that an OTTI has occurred. To the extent that the Company determines that a security is other-than-temporarily impaired, an impairment loss is recognized in the Statement of Income.
- E. Dollar Repurchase Agreements and/or Securities Lending Transactions Not Applicable
- F. Repurchase Agreements Transactions Accounted for as Secured Borrowing Not Applicable
- M. Working Capital Finance Investments
 - Aggregate Maturity Distribution on the Underlying Working Capital Finance Programs Not Applicable
 - 3. Any Events of Default or Working Capital Finance Investments Not Applicable
- N. Offsetting and Netting of Assets and Liabilities Not Applicable
- R. Reporting Entity's Share of Cash Pool by Asset Type Not Applicable
- NOTE 6 Joint Ventures, Partnerships and Limited Liability Companies Not Applicable
- NOTE 7 Investment Income No significant changes
- NOTE 8 Derivative Instruments Not Applicable

NOTE 9 Income Taxes

No significant changes

NOTE 10 Information Concerning Parent, Subsidiaries, Affiliates and Other Related Parties D. Amounts Due From or To Related Parties

 At March 31, 2021 the Company reported a receivable of \$4,860,222 and a payable of (\$8,152,466) from/to affiliated companies. Details of the balances are: Arch U.S. MI Services, Inc. \$4,312,883; United Guaranty Residential Insurance Company of North Carolina \$546,555; Arch Mortgage Assurance Company \$784; Arch Mortgage Insurance Company (\$8,104,807); United Guaranty Services, Inc. (\$42,384); Arch Mortgage Guaranty Company (\$4,058); Arch U.S. MI Holdings, Inc. (\$958); Arch Mortgage Risk Transfer Holdings, Inc. (\$259)

 At December 31, 2020, the Company reported a receivable of \$7,220,263 and a payable of (\$6,833,993) from/to affiliated companies. Details of the balances are: Arch U.S. MI Services, Inc. \$6,867,705; United Guaranty Residential Insurance Company of North Carolina \$351,845, Arch Mortgage Assurance Company, \$713; ; Arch Mortgage Insurance Company (\$6,717,861); Arch U.S. MI Holdings, Inc. (\$82,382); United Guaranty Services, Inc. (\$30,059); Arch Mortgage Guaranty Company (\$3,691)

Intercompany balances are settled monthly.

NOTE 11 Debt

B. FHLB (Federal Home Loan Bank) Agreements Not Applicable

NOTE 12 Retirement Plans, Deferred Compensation, Postemployment Benefits and Compensated Absences and Other Postretirement Benefit Plans

- A. Defined Benefit Plan
 - (4) Components of net periodic benefit cost
 - Not Applicable
- NOTE 13 Capital and Surplus, Dividend Restrictions and Quasi-Reorganizations No significant changes

NOTES TO FINANCIAL STATEMENTS

NOTE 14 Liabilities, Contingencies and Assessments No significant changes

NOTE 15 Leases

No significant changes

NOTE 16 Information About Financial Instruments With Off-Balance Sheet Risk and Financial Instruments With Concentrations of Credit Risk Not Applicable

NOTE 17 Sale, Transfer and Servicing of Financial Assets and Extinguishments of Liabilities B. Transfer and Servicing of Assets

Not Applicable

C. Wash Sales Not Applicable

Α.

- NOTE 18 Gain or Loss to the Reporting Entity from Uninsured Plans and the Uninsured Portion of Partially Insured Plans Not Applicable
- NOTE 19 Direct Premium Written/Produced by Managing General Agents/Third Party Administrators Not Applicable

NOTE 20 Fair Value Measurements

(1) Fair Value Measurements at Reporting Date

| Description for each class of asset or liability | (Level 1) | (Level 2) | (Level 3) | Ne | et Asset Value (NAV) | Total |
|---|------------------|------------------|-----------|----|-------------------------|------------------|
| a. Assets at fair value | | | | | | |
| Other MM Mutual Fund | \$ 49,695,595 | \$ - | \$ - | \$ | - | \$ 49,695,595 |
| Indust. & Misc. | \$ 984,100 | \$ 4,453,907 | \$ - | \$ | - | \$ 5,438,007 |
| SVO Identified Funds | \$ - | \$ 41,111,431 | \$ - | \$ | - | \$ 41,111,431 |
| | \$ - | \$ - | \$ - | \$ | - | \$ - |
| Total assets at fair value/NAV | \$ 50,679,695 | \$ 45,565,338 | \$ - | \$ | - | \$ 96,245,033 |

(2) Fair Value Measurements in (Level 3) of the Fair Value hierarchy

At March 31, 2021, the Company has no assets or liabilities measured at fair value in this category.

(3) Policies When Transfers Between Levels Are Recognized

At the end of each reporting period, the Company evaluates whether or not any event has occured or circumstances have changed that would cause an instrument to be transferred into or out of Level 3. There were no transfers into or out of Level 3 for the quarter ended March 31, 2021.

(4) Description of Valuation Techniques and Inputs Used in Fair Value Measurement

In accordance with SSAP 100R, the valuation techniques used in measuring fair values are based on the following:

Level 1: Fair value measurements that are quoted prices (unadjusted) in active markets that the Company has the ability to access for identical assets or liabilities.

Level 2: Fair value measurements, based on inputs other than quoted prices included in Level 1 that are observable for the asset or liability, either directly or indirectly. Level 2 inputs include quoted prices for similar assets and liabilities in active markets, and inputs other than quoted prices that are observable at commonly quoted intervals.

Level 3: Fair value measurements based on valuation techniques that use significant inputs that are unobservable. These measurements include circumstances in which there is little, if any, market activity for the asset or liability.

(5) Fair Value Disclosures for Derivative Assets and Liabilities Not Applicable

Fair Value Reporting under SSAP 100 and Other Accounting Pronouncements

Not Applicable

в

C. Aggregate fair value for all financial instruments and the level within the fair value hierarchy in which the fair value measurements in their entirety fall.

| Type of Financial Instrument | Aggregate Fair Value | Admitted Assets | (Level 1) | (Level 2) | (Level 3) | Net Asset Value (NAV) | Not Practicable (Carrying Value) |
|--|-------------------------|------------------|----------------|------------------|-----------|--------------------------|-------------------------------------|
| Bonds Cash, cash equivalent and short-term | \$ 1,888,758,105 | \$ 1,860,542,365 | \$ 336,799,875 | \$ 1,551,958,230 | \$- | \$- | \$- |
| investments | \$ 71,360,556 | \$ 71,360,556 | \$ 71,360,556 | \$ - | \$- | \$- | \$- |

D. Not Practicable to Estimate Fair Value

Not Applicable

E. NAV Practical Expedient Investments Not Applicable

NOTE 21 Other Items

No significant changes

NOTES TO FINANCIAL STATEMENTS

No

NOTE 22 Events Subsequent

Subsequent events have been considered through May 12, 2021 for these statutory financial statements which are to be issued on May 12, 2021. There were no events occurring subsequent to the end of the quarter that merited recognition or disclosure in these statements.

A. Did the reporting entity write accident and health insurance premium that is subject to Section 9010 of the Federal Affordable Care Act (YES/NO)?

NOTE 23 Reinsurance

No significant changes

NOTE 24 Retrospectively Rated Contracts & Contracts Subject to Redetermination

F. Risk Sharing Provisions of the Affordable Care Act

(1) Did the reporting entity write accident and health insurance premium which is subject to the Affordable Care Act risk sharing provisions (YES/NO)?

NOTE 25 Change in Incurred Losses and Loss Adjustment Expenses

A. Change in Incurred Losses and Loss Adjustment Expenses

Incurred loss and loss adjustment expenses attributable to insured events of prior years decreased by \$4.2 million and increased by \$2.4 million for the three months ended March 31, 2021 and 2020, respectively, as a result of re-estimation of unpaid losses and loss adjustment expenses. The change is generally the result of ongoing analysis of recent loss development trends. Original estimates are increased or decreased as additional information becomes known regarding individual claims.

B. Information about Significant Changes in Methodologies and Assumptions Not Applicable

NOTE 26 Intercompany Pooling Arrangements

Not Applicable

NOTE 27 Structured Settlements Not Applicable

NOTE 28 Health Care Receivables Not Applicable

Not Applicab

NOTE 29 Participating Policies Not Applicable

NOTE 30 Premium Deficiency Reserves No significant changes

NOTE 31 High Deductibles

Not Applicable

NOTE 32 Discounting of Liabilities for Unpaid Losses or Unpaid Loss Adjustment Expenses Not Applicable

NOTE 33 Asbestos/Environmental Reserves Not Applicable

NOTE 34 Subscriber Savings Accounts Not Applicable

NOTE 35 Multiple Peril Crop Insurance Not Applicable

NOTE 36 Financial Guaranty Insurance

B. Schedule of insured financial obligations at the end of the period Not Applicable

Yes [] No [X]

GENERAL INTERROGATORIES

PART 1 - COMMON INTERROGATORIES

GENERAL

| 1.1 | Did the reporting entity experience any material transactions requiring the filing of Disclosure of Material Transactions with the State of Domicile, as required by the Model Act? | Yes [] No [X] |
|-----|---|--------------------|
| 1.2 | If yes, has the report been filed with the domiciliary state? | Yes [] No [] |
| 2.1 | Has any change been made during the year of this statement in the charter, by-laws, articles of incorporation, or deed of settlement of the reporting entity? | Yes [] No [X] |
| 2.2 | If yes, date of change: | |
| 3.1 | Is the reporting entity a member of an Insurance Holding Company System consisting of two or more affiliated persons, one or more of which is an insurer? If yes, complete Schedule Y, Parts 1 and 1A. | Yes [X] No [] |
| 3.2 | Have there been any substantial changes in the organizational chart since the prior quarter end? | Yes [X] No [] |
| 3.3 | If the response to 3.2 is yes, provide a brief description of those changes. Companies added are Arch Services Holdings Inc. and Arena NV. Arch Re Facultative Underwriters Inc. was dissolved on January 20, 2021. Construction Risk Underwriters, LLC was dissolved on February 1, 2021. Barbican Management Services LTD. was dissolved on March 1, 2021. Arch Capital Services LLC is now 100% owned by Arch Services Holdings Inc. Arch Services Holdings Inc. is 100% owned by Arch Capital Group (U.S.) Inc. Greysbridge Ltd. is a subsidiary of Greysbridge Holdings Ltd. | |
| 3.4 | Is the reporting entity publicly traded or a member of a publicly traded group? | Yes [X] No [] |
| 3.5 | If the response to 3.4 is yes, provide the CIK (Central Index Key) code issued by the SEC for the entity/group. | 947484 |
| 4.1 | Has the reporting entity been a party to a merger or consolidation during the period covered by this statement? If yes, complete and file the merger history data file with the NAIC. | Yes [] No [X] |
| 4.2 | If yes, provide the name of the entity, NAIC Company Code, and state of domicile (use two letter state abbreviation) for any entity that has ceased to exist as a result of the merger or consolidation. | |
| | 1 2 3 Name of Entity NAIC Company Code State of Domicile | |
| | | |
| 5. | If the reporting entity is subject to a management agreement, including third-party administrator(s), managing general agent(s), attorney- in-fact, or similar agreement, have there been any significant changes regarding the terms of the agreement or principals involved? |] No [X] N/A [] |
| 6.1 | State as of what date the latest financial examination of the reporting entity was made or is being made. | 12/31/2017 |
| 6.2 | State the as of date that the latest financial examination report became available from either the state of domicile or the reporting entity. This date should be the date of the examined balance sheet and not the date the report was completed or released. | 12/31/2017 |
| 6.3 | State as of what date the latest financial examination report became available to other states or the public from either the state of domicile or the reporting entity. This is the release date or completion date of the examination report and not the date of the examination (balance sheet date). | 06/22/2019 |
| 6.4 | By what department or departments? | |
| 6.5 | North Carolina Department of Insurance Have all financial statement adjustments within the latest financial examination report been accounted for in a subsequent financial statement filed with Departments? |] No [] N/A [X] |
| 6.6 | Have all of the recommendations within the latest financial examination report been complied with? |] No [] N/A [X] |
| 7.1 | Has this reporting entity had any Certificates of Authority, licenses or registrations (including corporate registration, if applicable) suspended or revoked by any governmental entity during the reporting period? | Yes [] No [X] |
| 7.2 | If yes, give full information: | |
| 8.1 | Is the company a subsidiary of a bank holding company regulated by the Federal Reserve Board? | Yes [] No [X] |
| 8.2 | If response to 8.1 is yes, please identify the name of the bank holding company. | |
| 8.3 | Is the company affiliated with one or more banks, thrifts or securities firms? | Yes [] No [X] |
| 8.4 | If response to 8.3 is yes, please provide below the names and location (city and state of the main office) of any affiliates regulated by a federal regulatory services agency [i.e. the Federal Reserve Board (FRB), the Office of the Comptroller of the Currency (OCC), the Federal Deposit Insurance Corporation (FDIC) and the Securities Exchange Commission (SEC)] and identify the affiliate's primary federal regulator. | |

| 1 | 2 | 3 | 4 | 5 | 6 |
|----------------|------------------------|-----|-----|------|-----|
| Affiliate Name | Location (City, State) | FRB | OCC | FDIC | SEC |
| | | | | | |

GENERAL INTERROGATORIES

| 9.1 | Are the senior officers (principal executive officer, principal financial officer, principal accounting officer or controller, or persons performing similar functions) of the reporting entity subject to a code of ethics, which includes the following standards? (a) Honest and ethical conduct, including the ethical handling of actual or apparent conflicts of interest between personal and professional relationships; (b) Full, fair, accurate, timely and understandable disclosure in the periodic reports required to be filed by the reporting entity; (c) Compliance with applicable governmental laws, rules and regulations; (d) The prompt internal reporting of violations to an appropriate person or persons identified in the code; and (e) Accountability for adherence to the code. | Yes [X] No [] | | | | |
|--------------|---|----------------|--|--|--|--|
| 9.11 | If the response to 9.1 is No, please explain: | | | | | |
| 9.2 9.21 | Has the code of ethics for senior managers been amended? If the response to 9.2 is Yes, provide information related to amendment(s). | Yes [] No [X] | | | | |
| 9.3 9.31 | Have any provisions of the code of ethics been waived for any of the specified officers? | Yes [] No [X] | | | | |
| FINANCIAL | | | | | | |
| 10.1 10.2 | Does the reporting entity report any amounts due from parent, subsidiaries or affiliates on Page 2 of this statement? | Yes [X] No []0 | | | | |

INVESTMENT

| 11.1 11.2 | Were any of the stocks, bonds, or other assets of the reporting entity loaned, placed under option agreement, or ot use by another person? (Exclude securities under securities lending agreements.) | | | Yes [] No [X | |
|--------------|--|----------------|-------|--------------------|-----|
| 12. | Amount of real estate and mortgages held in other invested assets in Schedule BA: | | | | |
| 13. | Amount of real estate and mortgages held in short-term investments: | | | | |
| 14.1 | Does the reporting entity have any investments in parent, subsidiaries and affiliates? | | | Yes [] No [X | 1 |
| 14.2 | If yes, please complete the following: | 1 | | 0 | |
| | | Prior Year-End | | ∠ Current Quart | ter |
| | | Book/Adjusted | | Book/Adjuste | |
| | | Carrying Value | | Carrying Valu | |
| | Bonds | .\$ | 0 | \$ | 0 |
| | Preferred Stock | | | \$ | 0 |
| | Common Stock | | | \$ | 0 |
| | Short-Term Investments | | | \$ | 0 |
| | Mortgage Loans on Real Estate | | | \$ | |
| | All Other | | | \$ | 0 |
| 14.27 | Total Investment in Parent, Subsidiaries and Affiliates (Subtotal Lines 14.21 to 14.26) | .\$ | 0 | \$ | |
| 14.28 | Total Investment in Parent included in Lines 14.21 to 14.26 above | .\$ | 0 | \$ | 0 |
| 15.1 | Has the reporting entity entered into any hedging transactions reported on Schedule DB? | | | Yes [] No [X |] |
| 15.2 | If yes, has a comprehensive description of the hedging program been made available to the domiciliary state? If no, attach a description with this statement. | | Yes [|] No [] N/A | [] |
| 16. | For the reporting entity's security lending program, state the amount of the following as of the current statement da | | | | |
| | 16.1 Total fair value of reinvested collateral assets reported on Schedule DL, Parts 1 and 2 | | \$ | | 0 |
| | 16.2 Total book adjusted/carrying value of reinvested collateral assets reported on Schedule DL, F | Parts 1 and 2 | \$ | | 0 |
| | 16.3 Total payable for securities lending reported on the liability page. | | \$ | | 0 |
| | | | | | |

GENERAL INTERROGATORIES

| 17. 17.1 | offices, vaults or safety custodial agreement w Outsourcing of Critical | y deposit boxes, w /ith a qualified ban Functions, Custo | Special Deposits, real estate, mo rere all stocks, bonds and other se k or trust company in accordance dial or Safekeeping Agreements of requirements of the NAIC Financi | ecurities, owne e with Section of the NAIC Fil | ed throughou 1, III - Gener nancial Cond | It the current year ral Examination C lition Examiners F | held pursuant to a onsiderations, F. landbook? | Yes | [X] No[] |
|--------------|---|--|--|---|---|--|--|-----|--|
| | | 1 | | | | 2 | | | |
| | Bank of New York Mel | Name of Cust | odian(s) | One Mellon C | enter - Roon | Custodian Addr n 1072, Pittsburg | ess h, PA 15258 | | |
| 17.2 | For all agreements that location and a complete | | ith the requirements of the NAIC | Financial Con | dition Examir | ners Handbook, p | rovide the name, | | |
| | 1 | | 2 | | | 3 | | | |
| | Name(Not Applicable | | Location(s) | | | Complete Expla | nation(s) | | |
| 17.3 17.4 | Have there been any c If yes, give full informa | | name changes, in the custodian(to: | s) identified in | 17.1 during | the current quarte | er? | Yes | [] No [X] |
| | 1 Old Custo | odian | 2 New Custodian | Date | 3 of Change | | 4 Reason | | |
| 17.5 | make investment decis | sions on behalf of ccess to the invest | vestment advisors, investment ma the reporting entity. For assets th ment accounts"; "handle securi | at are manage ities"] | ed internally b | | | | |
| | Arch Investment Mana | | or Individual | | ition | | | | |
| | 17.5097 For those firm | ns/individuals liste | d in the table for Question 17.5, d more than 10% of the reporting e | o any firms/ind | lividuals una | ffiliated with the re | eporting entity (i.e. | Yes | [] No[X] |
| | | | d with the reporting entity (i.e. desi t aggregate to more than 50% of t | | | | | Yes | [] No [X] |
| 17.6 | For those firms or indivitable below. | viduals listed in th | e table for 17.5 with an affiliation of | code of "A" (af | filiated) or "U | J" (unaffiliated), pr | ovide the information for t | he | |
| | 1 | | 2 | | | 3 | 4 | | 5 Investment |
| | Central Registration | | Nome of Firm or Individual | | Lagel Entit | h Identifier (I EI) | Desistered With | | Management Agreement (IMA) Filed |
| | Depository Number 129060 | Arch Investment | Name of Firm or Individual Management, LLC | | × × | ty Identifier (LEI) | Registered With | | DS |
| 18.1 18.2 | Have all the filing requ If no, list exceptions: | irements of the Pi | urposes and Procedures Manual c | of the NAIC Inv | estment Ana | alysis Office been | followed? | Yes | [X] No[] |
| 19. | a. Documentation security is not a b. Issuer or obligo c. The insurer has | necessary to perr available. r is current on all o an actual expecta | eporting entity is certifying the follo nit a full credit analysis of the sec contracted interest and principal p ation of ultimate payment of all co 5GI securities? | urity does not payments. ntracted intere | exist or an N est and princi | AIC CRP credit ra | ating for an FE or PL | Yes | [] No [X] |
| 20. | a. The security was b. The reporting er c. The NAIC Desig on a current priv d. The reporting er | s purchased prior htity is holding cap nation was derive rate letter rating he htity is not permitte | reporting entity is certifying the fol to January 1, 2018. ital commensurate with the NAIC d from the credit rating assigned l eld by the insurer and available for ed to share this credit rating of the PLGI securities? | Designation roby an NAIC CF r examination PL security w | eported for th RP in its lega by state insu ith the SVO. | ne security. Il capacity as a NF Irance regulators. | RSRO which is shown | Yes | [] No [X] |
| 21. | FÉ fund: a. The shares were b. The reporting er c. The security had January 1, 2019 d. The fund only or e. The current repo in its legal capad | e purchased prior titity is holding cap I a public credit ra predominantly ho rted NAIC Design city as an NRSRO | ital commensurate with the NAIC ting(s) with annual surveillance as Ids bonds in its portfolio. Nation was derived from the public | Designation ro ssigned by an c credit rating(s | eported for th NAIC CRP ir | ne security. n its legal capacity | r as an NRSRO prior to | | |

GENERAL INTERROGATORIES

PART 2 - PROPERTY & CASUALTY INTERROGATORIES

| 1. | If the reporting entity is a member of a pooling arrangement, did the agreement or the reporting entity's participation change? If yes, attach an explanation. | Yes [|] | No [|] | N/ | 'A [) | (] |
|-----|--|-------|-------|------|----|-----|--------|-----|
| 2. | Has the reporting entity reinsured any risk with any other reporting entity and agreed to release such entity from liability, in whole or in part, from any loss that may occur on the risk, or portion thereof, reinsured? | | Yes [|] | No | [X |] | |
| 3.1 | Have any of the reporting entity's primary reinsurance contracts been canceled? | | Yes [|] | No | [X |] | |
| 3.2 | If yes, give full and complete information thereto. | | | | | | | |
| 4.1 | Are any of the liabilities for unpaid losses and loss adjustment expenses other than certain workers' compensation tabular reserves (see Annual Statement Instructions pertaining to disclosure of discounting for definition of " tabular reserves") discounted at a rate of interest greater than zero? | | Yes [|] | No | [X |] | |

4.2 If yes, complete the following schedule:

| | | | | TOTAL D | ISCOUNT | | DISCOUNT TAKEN DURING PERIOD | | | | | | |
|------------------|----------|----------|--------|---------|---------|-------|------------------------------|--------|------|-------|--|--|--|
| 1 | 2 | 3 | 4 | 5 | 6 | 7 | 8 | 9 | 10 | 11 | | | |
| | Maximum | Discount | Unpaid | Unpaid | | | Unpaid | Unpaid | | | | | |
| Line of Business | Interest | Rate | Losses | LÀE | IBNR | TOTAL | Losses | LÀE | IBNR | TOTAL | | | |
| | | TOTAL | 0 | 0 | 0 | 0 | 0 | 0 | 0 | 0 | | | |

5. Operating Percentages:

| | 5.1 A&H loss percent | | | | 0.00 | 0 % |
|-----|---|-------------|------|-----|-------|-----|
| | 5.2 A&H cost containment percent | | | | .0.00 | 0 % |
| | 5.3 A&H expense percent excluding cost containment expenses | | | | .0.00 | 0 % |
| 6.1 | Do you act as a custodian for health savings accounts? | Yes [|] No | [X |] | |
| 6.2 | If yes, please provide the amount of custodial funds held as of the reporting date | \$ | | | | 0 |
| 6.3 | Do you act as an administrator for health savings accounts? | Yes [|] No | [X |] | |
| 6.4 | If yes, please provide the balance of the funds administered as of the reporting date | \$ | | | | 0 |
| 7. | Is the reporting entity licensed or chartered, registered, qualified, eligible or writing business in at least two states? | Yes [X |] No | [|] | |
| 7.1 | If no, does the reporting entity assume reinsurance business that covers risks residing in at least one state other than the state of domicile of the reporting entity? | Yes [|] No | [|] | |

SCHEDULE F - CEDED REINSURANCE

Showing All New Reinsurers - Current Year to Date

| | | Showing All New 1 | Venisurers - v | | | |
|--------------------------|--|-----------------------------------|----------------|------------------------|-------------------------|----------------------|
| 1 | 2 | 3 | 4 | Current Year to Date 5 | 6 | 7 Effective |
| | , I | | | | - | Effective |
| | , I | | | | Certified | Data of |
| NIAIO | , I | | | | Certilieu | Date of Certified |
| NAIC | , I | | | | Reinsurer | Certified |
| Company Code 19453 | ID | | Domiciliary | | Rating (1 through 6) | Reinsurer |
| Code | Number | Name of Reinsurer | Jurisdiction | Type of Reinsurer | (1 through 6) | Rating |
| 10452 | 12_5616275 | Transatlantia Bainguranga Campany | NY | Authorized | | Rating |
| 19400 | 13-3010273 | | | Unauthor ized | | 10/ 29/ 2020 |
| | ID Number 13-5616275 AA-3191456 AA-3194168 | Transatlantic Reinsurance Company | BMU BMU | Unauthorized | 6 | |
| | AA-3194168J | Aspen Bermuda Ltd | BMU | Unauthor i zed | 6 | |
| | | | | | | |
| | | | | | | 1 |
| | , I | | | | | 1 |
| | | | | | | [|
| | | | | | | f |
| | ······ | | | | | |
| | | | | | | |
| | | | | | | |
| | | | | | | 1 |
| | | | | | | 1 |
| | | | | | | [|
| | | | | | | f |
| + | | | | | | F |
| | ,J | | | | | · |
| | <u>ا</u> | | | | | L |
| | , I | | | | | 1 |
| | I | | | | | ſ |
| | | | | | | |
| | | | | | | |
| | | | | | | |
| | , | | | | | |
| | ا ۱ | | | | | |
| | , I | | | | | 1 |
| | | | | | | [|
| | | | | | | 1 |
| | | | | | | |
| | | | ••••• | | | |
| | ,J | | | | | |
| | | | | | | |
| | | | | | | 1 |
| | | | | | | 1 |
| | | | | | | 1 |
| | ······ | | | | | f |
| + | | | | | · | t |
| | ,J | | | | | |
| | ,I | | | | | |
| | | | | | | |
| l T | | | | | | t |
| | | | | | | 1 |
| | · | | | | | l |
| | | | | | | f |
| + | ,l | | | | | t |
| | ,l | | | | | ŀ |
| | • | | | | | ļ |
| | | | | | l | L |
| | | | | | | 1 |
| | · | | | | | ſ |
| | | | | | | l |
| | | | | | | · |
| | ,J | | | | | ····· |
| | | | l | | | L |
| | , I | | | | 1 | 1 |
| | | | | | | 1 |
| | ·+ | | | | | ſ |
| | | | | | | |
| | ,l | | | | | |
| | ا ا | | | | L ' | <u> </u> |
| | | | | | | ~ |

SCHEDULE T - EXHIBIT OF PREMIUMS WRITTEN Current Year to Date - Allocated by States and Territories

| 2. // 3. // 5. (6. (7. (8. [9. [10. F 11. (12. F 13. [14.] 15.] | States, etc. Alabama Alaska Arizona Arkansas California Colorado Connecticut Delaware District of Columbia Florida Georgia Hawaii Idaho | AK AZ AR CA CO CT DE DC FL | L | 202,510 1,061,929 454,435 2,410,211 | 3 Prior Year To Date | 0 | 5 Prior Year To Date | | 7 Prior Year To Date 2,734,505 245,447 |
|--|--|--|---------|--|--------------------------------|-----------|--------------------------------|-------------|--|
| 2. // 3. // 5. (6. (7. (8. [9. [10. F 11. (12. F 13. [14.] 15.] | Alaska | AK AZ AR CA CO CT DE DC FL | | | 1,455,368 | | | | |
| 2. // 3. // 5. (6. (7. (8. [9. [10. F 11. (12. F 13. [14.] 15.] | Alaska | AK AZ AR CA CO CT DE DC FL | LL | | | 0 | | | |
| 3. // 4. // 5. (6. (7. (8. [9. [10. F 11. (12. F 13. [14. [15.] | Arizona Arkansas California Colorado Connecticut Delaware District of Columbia Florida Georgia Hawaii | AZ CA CO CT DE DC FL | LLLLLLL | 1,061,929 454,435 2,410,211 | | (3.837) | | | |
| 4. <i>A</i> 5. (6. (7. (8. [9. [10. F 11. (12. H 13. I 14. I 15. I | Arkansas California Colorado Connecticut Delaware District of Columbia Florida Georgia Hawaii Idaho | AR CA CO CT DE DC FL | LL | | | | | | 1,788,716 |
| 5. (6. (7. (8. [9. [10. F 11. (12. F 13. I 14. I 15. I | California Colorado Connecticut Delaware District of Columbia Florida Georgia Hawaii Idaho | CA CO CT DE DC FL | LLL | | | | | | |
| 6. (7. (8. [9. [10. F 11. (12. F 13. [14. [15.] | Colorado Connecticut Delaware District of Columbia Florida Georgia Hawaii Idaho | CO CT DE DC FL | L | | 4,283,530 | | | | |
| 7. (8. [9. [10. F 11. (12. F 13. [14.] 15.] | Connecticut Delaware District of Columbia Florida Georgia Hawaii Idaho | CT DE DC | L | | | (4,239) | | | 1,474,300 |
| 8. [9. [10. F 11. (12. F 13. [14.] 15.] | Delaware District of Columbia Florida Georgia Hawaii Idaho | DE DC FL | | · · · · · · | , , | | , | | 4,589,393 |
| 9. [10. F 11. (12. F 13. I 14. I 15. I | District of Columbia Florida Georgia Hawaii Idaho | DC | | | | | | | |
| 10. F 11. (12. F 13. I 14. I 15. I | Florida Georgia Hawaii Idaho | FL | L | | | | | | |
| 11. (12. H 13. I 14. I 15. I | Georgia Hawaii Idaho | | | | | | | | |
| 12. H 13. H 14. H 15. H | Hawaii Idaho | | L | | | | | | |
| 13. I 14. I 15. I | ldaho | | L | , , | | | | | 5,766,345 |
| 14. I 15. I | | | L | | | | , | | 1, 128,046 |
| 15. I | Illinois | | L | | | | | | |
| | | | L | | | | | | 14,611,692 |
| 16. I | Indiana | | L | | | | | | 4,011,657 |
| | lowa | IA | L | | 1,770,544 | | | | |
| 17. ł | Kansas | KS | L | | | | | | |
| 18. ł | Kentucky | KY | L | | | | | | 1,309,701 |
| 19. L | Louisiana | LA | L | | | | | | 3, 173, 924 |
| | Maine | | L | | | | (1,021) | | |
| | Maryland | | | | | | | | |
| | Massachusetts | | L | | | | | , , , | |
| | Michigan | | Ļ | , , , , | | (50,313) | | | |
| | Minnesota | | FF. | , , | | | | | |
| | Mississippi | | F | | | | | | |
| | Missouri | | | | | | | | |
| | | | | | | | | | |
| | Montana | | L | | | | | | |
| | Nebraska | | | · · · · · | , , | | | | 1,019,155 |
| | Nevada | | L | | | | | | 1,905,273 |
| | New Hampshire | | L | | | | | | 1,738,859 |
| | New Jersey | | | | , , | | | | |
| 32. 1 | New Mexico | NM | L | | | | | | |
| | New York | | L | | | | | | |
| 34. N | North Carolina | NC | L | | | | | | 9,715,117 |
| 35. N | North Dakota | ND | L | | | (332) | | | |
| 36. 0 | Ohio | OH | L | | | 118,572 | | | |
| | Oklahoma | | L | | | | | 3,945,430 | 1,913,481 |
| | Oregon | | | | | | | | |
| | Pennsylvania | | L | | | | | | |
| | Rhode Island | | | | | | | | |
| | South Carolina | | ⊢ ا | | 0 400 474 | | | | |
| | South Dakota | | ⊢ I | 101.011 | | | | | 101 100 |
| | | | L | | 1,683,083 | | | , | |
| | Tennessee | | | | | | | 4,134,971 | , , |
| | Texas | | L | | | | | | |
| | Utah | | L | · · · · · · | 1,505,098 | (2,780) | | ,, | 1,041,963 |
| | Vermont | | L | · · · · · · | | | | | |
| | Virginia | | L | 1,440,583 | | | (167,977) | , , | 4,721,346 |
| | Washington | | L | 1,528,776 | | (19,690) | | | 1,990,148 |
| 49. <i>\</i> | West Virginia | WV | L | , , | · · · · · | | | | |
| | Wisconsin | | L | | | | | | 2,467,536 |
| | Wyoming | | L | | | (332) | | | |
| | American Samoa | | N | 0 | 0 | 0 | 0 | | 0 |
| | Guam | | N | | 0 | | | 0 | .0 |
| | Puerto Rico | | N | 0 | 0 | 0 | 0 | 0 | 0 |
| | U.S. Virgin Islands | | L | | | | (300) | 0 | 0 |
| | Northern Mariana | | | ······································ | | | | | 0 |
| JU. 1 | Islands | MP | N | 0 | 0 | 0 | 0 | 0 | 0 |
| 57. (| Canada | | N | 0 | 0 | 0 | 0 | 0 | 0 |
| | Aggregate Other Alie | | XXX | 0 | 0 | 0 | | 0 | 0 N |
| | Totals | | | 63,697,747 | 101,053,491 | 4,706,078 | 22,607,045 | 363,037,809 | 208,848,316 |
| | | | ~~~ | 00,031,141 | 101,000,401 | 4,100,010 | 22,007,043 | 000,007,008 | 200,040,010 |
| | DETAILS OF WRITE- | | | | | | | | |
| | | | XXX | - | | | | | |
| | | | XXX | | | | | | |
| 58003 | | | XXX | | | | | | |
| 58998. 3 | Summary of remaining | | | | | | | | |
| | write-ins for Line 58 f | from | 10.57 | | _ | | _ | | • |
| | overflow page | | XXX | 0 | 0 | 0 | 0 | 0 | 0 |
| 58999 | Totals (Lines 58001 th | | | | | | | | |
| | 58003 plus 58998)(L above) | .ine 58 | XXX | 0 | 0 | 0 | 0 | 0 | 0 |

(a) Active Status Counts:

L - Licensed or Chartered - Licensed Insurance carrier or domiciled RRG.....

E - Eligible - Reporting entities eligible or approved to write surplus lines in the state (other

.....0 lines in the state of domicile.

.....0

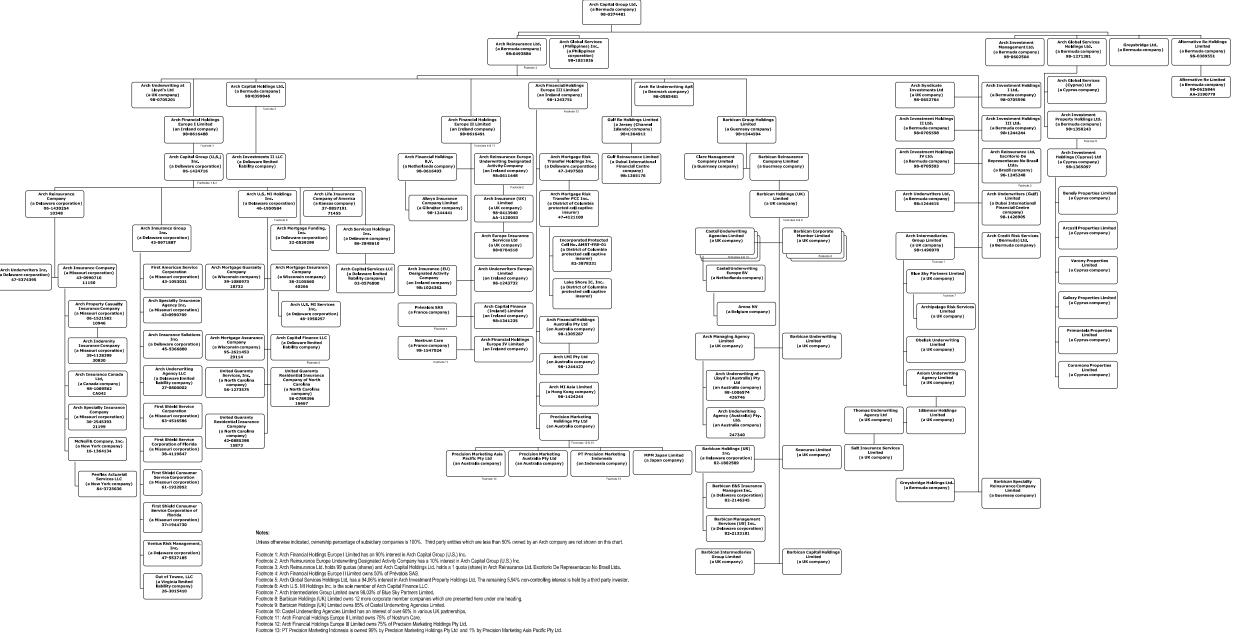
Q - Qualified - Qualified or accredited reinsurer.0

N - None of the above - Not allowed to write

.....5 business in the state ...

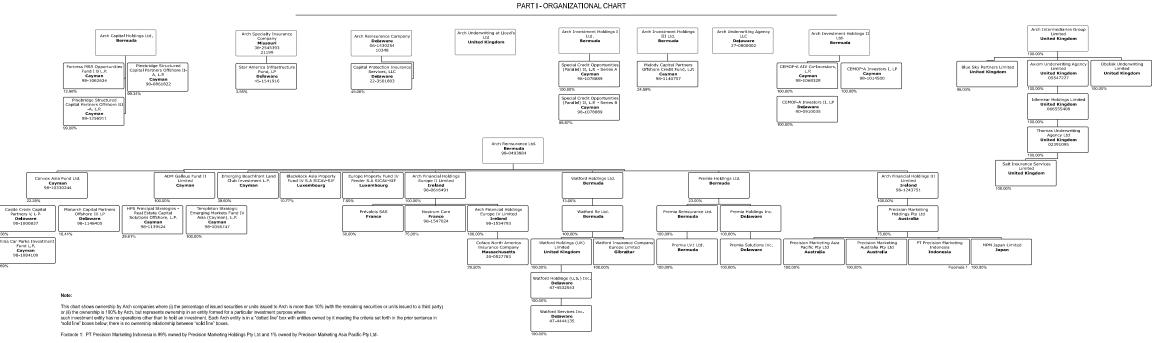
...0

SCHEDULE Y – INFORMATION CONCERNING ACTIVITIES OF INSURER MEMBERS OF A HOLDING COMPANY GROUP PART I – ORGANIZATIONAL CHART



Key: For each entity, the company name (jurisdiction), FEIN # (where applicable) and NAIC # (or equivalent number if applicable) are listed.

SCHEDULE Y - INFORMATION CONCERNING ACTIVITIES OF INSURER MEMBERS OF A HOLDING COMPANY GROUP



Key: For each entity, the company name (jurisdiction), FEIN # (where applicable) and NAIC # (or equivalent number if applicable) are listed.

The figures in the chart are at December 31, 2020; such figures are updated on an annual basis in line with normal practices.

| Group | 2 | 3 | 4 | 5 | 6 | / | 8 | 9 | 10 | 11 | 12 | 13 | 14 | 15 | 16 |
|-------|------------|---------|--------------------------|---------|--------|--------------------|--|------------|-----------|---|-------------------|---------|-----------------------------|---------|---------------------------------------|
| | | | | | | | | | | | Tuno | | | | 1 |
| | | | | | | | | | | | Туре | | | | |
| | | | | | | | | | | | of Control | Control | | | |
| | | | | | | | | | | | (Ownership, | is | | ls an | |
| | | | | | | Name of Securities | | | Relation- | | Board, | Owner- | | SCA | |
| | | | | | | Exchange | | Domi- | ship | | Management, | ship | | Filing | |
| | | NAIC | | | | if Publicly Traded | Names of | ciliary | to | | Attorney-in-Fact, | Provide | | Re- | |
| | | Company | ID | Federal | | (U.S. or | Parent, Subsidiaries | Loca- | Reporting | Directly Controlled by | Influence, | Percen- | Ultimate Controlling | quired? | , |
| | Crown Nama | Code | Number | RSSD | CIK | International) | Or Affiliates | tion | Entity | (Name of Entity/Person) | Other) | | Entity(ies)/Person(s) | (Y/N) | * |
| Code | Group Name | Code | | R99D | | | | | | | | tage | Entity(les)/Person(s) | (1/N) | + |
| | | | 98-0374481 | | 947484 | NASDAQ | Arch Capital Group Ltd. | BMU | UIP | N/A | N/A | 0.000 | N/A | N | |
| | | | 02-0576800 | | | | Arch Capital Services LLC | DE | | Arch Services Holdings Inc | Ownership | | Arch Capital Group Ltd | N | |
| | | | 98-0602504 | | | | Arch Investment Management Ltd | BMU | | Arch Capital Group Ltd | Ownership | | Arch Capital Group Ltd | N | |
| | | | 98-0493884 | | | | Arch Reinsurance Ltd | BMU | IA | Arch Capital Group Ltd | Ownership | | Arch Capital Group Ltd | N | |
| | | | 98-1031826 | | | | Arch Global Services (Philippines) Inc | PHL | | Arch Capital Group Ltd | Ownership | | Arch Capital Group Ltd | N | |
| | | | | | | | Arch Global Services (Cyprus) Ltd | CYP | | Arch Global Services Holdings Ltd | Ownership | | Arch Capital Group Ltd | N | |
| | | | | | | | Arch Global Services Holdings Ltd. | BMU | | Arch Capital Group Ltd | Ownership | | Arch Capital Group Ltd. | N | |
| | | | 98-1244615 | | | | Arch Underwriters Ltd. | BMU | NIA | Arch Reinsurance Ltd. | Ownership | | Arch Capital Group Ltd | N | |
| | | | 98-0705201 | | | | Arch Underwriting at Lloyd's Ltd | GBR | NIA | Arch Reinsurance Ltd. | Ownership | 100.000 | Arch Capital Group Ltd. | Ν | |
| | | | | | | | Axiom Underwriting Agency Limited | GBR | NIA | Arch Intermediaries Group Limited | Ownership. | 100.000 | Arch Capital Group Ltd. | N | 1 |
| | | | | | | | Idlemear Holdings Limited | GBR | | Axiom Underwriting Agency Limited | Ownership | 100.000 | Arch Capital Group Ltd. | N | |
| | | | | | | | Thomas Underwriting Agency Limited | GBR | | Idlemear Holdings Limited | Ownership | 100.000 | Arch Capital Group Ltd. | N | 1 |
| | | | | | | | Salt Insurance Services Limited | GBR | | Thomas Underwriting Agency Limited | Ownership | 100.000 | Arch Capital Group Ltd. | N | |
| | | | | | | | Arch Underwriting Agency (Australia) Pty. | | | Thomas onder with thing Agency Limited | omior on p | | nion oupital oroup Ltu. | | 1 |
| | | | | | | | Ltd. | AUS | NIA | Arch Managing Agency Limited | Ownership | | Arch Capital Group Ltd. | м | |
| | | | 98-0399846 | | | | | AUS BMU | | Arch Reinsurance Ltd. | Ownership | | Arch Capital Group Ltd. | NN | |
| | | ••••• | 98-0399846 98-0616488 | | | | Arch Capital Holdings Ltd. | | | Arch Reinsurance Ltd. | | | | | |
| | | | | | | | Arch Financial Holdings Europe Limited | IRL | | | Ownership | | Arch Capital Group Ltd | N | |
| | | | 98-0585481 | | | | Arch Re Underwriting ApS | DNK | | Arch Reinsurance Ltd. | Ownership | | Arch Capital Group Ltd | N | |
| | | | 98-0652764 | | | | Arch Syndicate Investments Ltd | GBR | | Arch Reinsurance Ltd | Ownership | 100.000 | Arch Capital Group Ltd | N | |
| | | | | | | | Gulf Re Holdings Limited | JEY | | Arch Reinsurance Ltd | Ownership | | Arch Capital Group Ltd | N | |
| | | | | | | | Gulf Reinsurance Limited | ARE | | Gulf Re Holdings Limited | Ownership | 100.000 | Arch Capital Group Ltd | N | |
| | | | 98-0705596 | | | | Arch Investment Holdings Ltd. | BMU | NIA | Arch Reinsurance Ltd. | Ownership | 100.000 | Arch Capital Group Ltd | N | |
| | | | 98-0705598 | | | | Arch Investment Holdings II Ltd. | BMU | NIA | Arch Reinsurance Ltd. | Ownership | | Arch Capital Group Ltd | N | |
| | | | 99-1244244 | | | | Arch Investment Holdings III Ltd. | BMU | NIA | Arch Reinsurance Ltd. | Ownership | | Arch Capital Group Ltd. | N | |
| | | | 98-0705593 | | | | Arch Investment Holdings IV Ltd. | BMU | NIA | Arch Reinsurance Ltd. | Ownership | 100.000 | Arch Capital Group Ltd. | N | 1 |
| | | | | | | | Watford Holdings Ltd. | BMU | | Arch Reinsurance Ltd. | Ownership | 13.000 | Arch Capital Group Ltd. | N | 2 |
| | | | | | | | Watford Re Ltd. | BMU | | Watford Holdings Ltd. | Ownership | 100.000 | Arch Capital Group Ltd. | N | |
| | | | | | | | Watford Holdings (UK) Limited | GBR | | Watford Re Ltd. | Ownership | 100.000 | Arch Capital Group Ltd. | N | |
| | | | | | | | Watford Holdings (U.S.) Inc. | DE | | Watford Holdings (UK) Limited | Ownership | 100.000 | Arch Capital Group Ltd. | N | |
| | | | | | | | Watford Insurance Company Europe Limited | GIB | | Watford Holdings (UK) Limited | Ownership | | Arch Capital Group Ltd. | N | |
| | | | | | | | | DE | | | | | | N | |
| | | | | | | | Watford Services Inc. | UE | NIA | Watford Holdings (U.S.) Inc | Ownership | | Arch Capital Group Ltd | N | |
| | | | | | | | Arch Reinsurance Ltd. Escritorio De | | | | | | | | |
| | | | 99-1245248 | | | | Representacao Ltda. | BRA | NIA | Arch Reinsurance Ltd | Ownership | | Arch Capital Group Ltd | N | |
| | | | | | | | Arch Underwriting at Lloyd's (Australia) Pty | | | | | | | | |
| | | | 98-1006574 | | | | Ltd | AUS | | Arch Managing Agency Limited | Ownership | | Arch Capital Group Ltd | N | |
| | | | 98-0616491 | | | | Arch Financial Holdings Europe II Limited | IRL | | Arch Reinsurance Ltd | Ownership | | Arch Capital Group Ltd | N | |
| | | | 98-1243751 | | | | Arch Financial Holdings Europe III Limited | IRL | | Arch Reinsurance Ltd | Ownership | | Arch Capital Group Ltd | N | |
| | | | 98-1244422 | | | | Arch LMI Pty Ltd | AUS | | Arch Financial Holdings Australia Pty Ltd . | Ownership | | Arch Capital Group Ltd | N | |
| | | | | | | | | | | Arch Financial Holdings Europe III Limited | | | | | |
| | | | 98-1305287 | | | | Arch Financial Holdings Australia Pty Ltd | AUS | NIA | | Ownership | | Arch Capital Group Ltd | N | |
| | | | | | | | · · · | | | Arch Financial Holdings Europe III Limited | | | | | |
| | | | 47-3497583 | | 1 | | Arch Mortgage Risk Transfer Holdings Inc | DE | NIA | | Ownership | 100.000 | Arch Capital Group Ltd | Ν | |
| | | | 47-4121100 | | | | Arch Mortgage Risk Transfer PCC Inc. | DC | | Arch Mortgage Risk Transfer Holdings Inc. | Ownership | 100.000 | Arch Capital Group Ltd. | N | 1 |
| | | | 82-3878331 | | | | Incorporated Protected Cell No. AMRT-FRE-01. | DC | | Arch Mortgage Risk Transfer PCC Inc. | Ownership | 100.000 | Arch Capital Group Ltd. | N | |
| | | | 98-0616493 | | | | Arch Financial Holdings B.V. | NLD | | | Ownership | | Arch Capital Group Ltd. | N | 1 |
| | | | 0010100 | | | | Arch Insurance (EU) Designated Activity | | | | since on p | | | | |
| | | | 98-1024362 | | | | Company | IRL | IA | Arch Financial Holdings Europe II Limited . | Ownership | 100.000 | Arch Capital Group Ltd. | N | |
| | | | 98-1243732 | | | | Arch Underwriters Europe Limited | IRL | | | Ownership | 100.000 | Arch Capital Group Ltd. | N | |
| | | | 30-1243/32 | | | | Arch Reinsurance Europe Underwriting | InL | NIA | Arch Financial noturnys Europe II Limited. | owner sinp | | Alon Capital Group Ltu. | | |
| | | | 00.0011440 | | 1 | | | 101 | 1.4 | And Financial Heldings Functional 1997 11 | 0 | 100,000 | Analy On Stall Ones and the | м | |
| | | | 98-0611448 | | | | Designated Activity Company | IRL | | Arch Financial Holdings Europe II Limited . | Ownership | | Arch Capital Group Ltd | N | · · · · · · · · · · · · · · · · · · · |
| | | | 06-1424716 | | | | Arch Capital Group (U.S.) Inc | DE | | Arch Financial Holdings Europe Limited | Ownership | | Arch Capital Group Ltd | N | |
| | | | | | 1 | | | | | Arch Reinsurance Europe Underwriting | | | | | |
| | | | 06-1424716 | | | | Arch Capital Group (U.S.) Inc | DE | | Designated Activity Company | Ownership | | Arch Capital Group Ltd | N | |
| | | <u></u> | 98-1244441 | | | | Alwyn Insurance Company Limited | GIB | IA | Arch Financial Holdings B.V. | Ownership | | Arch Capital Group Ltd | N | |

| - | - | - | | | - | - | - | - | | | | | | | |
|--------|--------------------------------|---------|------------|---------|-----|--------------------|--|--------------|-----------|--|-------------------|---------|-------------------------|---------|----|
| 1 | 2 | 3 | 4 | 5 | 6 | 7 | 8 | 9 | 10 | 11 | 12 | 13 | 14 | 15 | 16 |
| | | | | | | | | | | | Туре | lf | | | |
| | | | | | | | | | | | of Control | Control | | | |
| | | | | | | | | | | | (Ownership, | is | | ls an | |
| | | | | | | Name of Securities | | | Relation- | | Board. | Owner- | | SCA | |
| | | | | | | Exchange | | Domi- | ship | | Management, | ship | | Filing | |
| | | | | | | | | - | | | | | | 5 | |
| _ | | NAIC | | | | if Publicly Traded | Names of | ciliary | to | | Attorney-in-Fact, | Provide | | Re- | |
| Group | | Company | ID | Federal | | (U.S. or | Parent, Subsidiaries | Loca- | Reporting | Directly Controlled by | Influence, | Percen- | Ultimate Controlling | quired? | |
| Code | Group Name | Code | Number | RSSD | CIK | International) | Or Affiliates | tion | Entity | (Name of Entity/Person) | Other) | tage | Entity(ies)/Person(s) | (Y/N) | * |
| | | | | | | | | | | Arch Reinsurance Europe Underwriting | | | | | 1 |
| | | | 98-0413940 | | | | Arch Insurance (UK) Limited | GBR | IA | Designated Activity Company | Ownership | 100.000 | Arch Capital Group Ltd. | N | |
| 1279 | Arch Capital Group (U.S.) Inc. | 10348 | 06-1430254 | | | | Arch Reinsurance Company | DE | IA | Arch Capital Group (U.S.) Inc. | Ownership | 100.000 | Arch Capital Group Ltd. | N | |
| | ······ | | 47-5374395 | | | | Arch Underwriters Inc. | DE | NIA | Arch Reinsurance Company | Ownership. | 100.000 | Arch Capital Group Ltd. | N | |
| | | | 98-0389551 | | | | Alternative Re Holdings Limited | BMU | NIA | Arch Capital Group Ltd. | Ownership | 100.000 | Arch Capital Group Ltd. | N | |
| | | | 98-0704518 | | | | Arch Europe Insurance Services Ltd | GBR | NIA | Arch Insurance (UK) Limited | Ownership | 100.000 | Arch Capital Group Ltd. | N | |
| | | | 43-0971887 | | | | Arch Insurance Group Inc. | DE | NIA | Arch Capital Group (U.S.) Inc. | Ownership | 100.000 | Arch Capital Group Ltd. | N | |
| | | | 22-3501803 | | | | Capital Protection Insurance Services, LLC | DE | NIA | Arch Reinsurance Company | Ownership. | | Arch Capital Group Ltd. | N | |
| | | | 98-0625844 | | | | Alternative Re Limited | BMU | IA | Alternative Re Holdings Limited | Ownership | 100.000 | Arch Capital Group Ltd. | N | |
| | | | 43-0990709 | | | | | | NIA | Arch Insurance Group Inc. | | 100.000 | Arch Capital Group Ltd. | N | |
| | Arab Carital Craw (11.0.) Ir- | | 43-0990709 | | | | Arch Specialty Insurance Agency Inc. | MO | | | Ownership | | | N N | |
| | Arch Capital Group (U.S.) Inc. | | | | | | Arch Insurance Company | MO | IA | Arch Reinsurance Company | Ownership | | Arch Capital Group Ltd. | | |
| | N/A | | 43-1053031 | | | | First American Service Corporation | MO | NIA | Arch Insurance Group Inc. | Ownership | | Arch Capital Group Ltd | N | |
| 1279 | Arch Capital Group (U.S.) Inc | 10946 | 06-1521582 | | | | Arch Property Casualty Insurance Company | MO | IA | Arch Insurance Company | Ownership | | Arch Capital Group Ltd | N | |
| 1279 | Arch Capital Group (U.S.) Inc | 21199 | 36-2545393 | | | | Arch Specialty Insurance Company | MO | IA | Arch Insurance Company | Ownership | | Arch Capital Group Ltd | N | |
| 1279 | Arch Capital Group (U.S.) Inc | 30830 | 39-1128299 | | | | Arch Indemnity Insurance Company | MO | IA | Arch Property Casualty Insurance Company | Ownership | | Arch Capital Group Ltd | N | |
| | | | 45-5366880 | | | | Arch Insurance Solutions Inc. | DE | NIA | Arch Insurance Group Inc | Ownership | | Arch Capital Group Ltd | N | |
| | | | 98-1089562 | | | | Arch Insurance Canada Ltd. | CAN | IA | Arch Insurance Company | Ownership | | Arch Capital Group Ltd | N | |
| | | | 46-1950584 | | | | Arch U.S. MI Holdings Inc | DE | NIA | Arch Capital Group (U.S.) Inc. | Ownership | | Arch Capital Group Ltd | N | |
| | | | 46-1950584 | | | | Arch Capital Finance LLC | DE | NIA | Arch U.S. MI Holdings Inc. | Ownership | | Arch Capital Group Ltd. | N | |
| | | | 46-1950257 | | | | Arch U.S. MI Services Inc. | DE | NIA | Arch Mortgage Insurance Company | Ownership | 100.000 | Arch Capital Group Ltd. | N | |
| | Arch Capital Group (U.S.) Inc. | 40266 | 36-3105660 | | | | Arch Mortgage Insurance Company | | IA | Arch U.S. MI Holdinas Inc. | Ownership | 100.000 | Arch Capital Group Ltd. | N | |
| . 1279 | Arch Capital Group (U.S.) Inc. | 18732 | 39-1080973 | | | | Arch Mortgage Guaranty Company | | IA | Arch U.S. MI Holdings Inc. | Ownership. | 100.000 | Arch Capital Group Ltd. | N | |
| | Arch Capital Group (U.S.) Inc. | 29114 | 95-2621453 | | | | Arch Mortgage Assurance Company | WI | IA | Arch U.S. MI Holdings Inc. | Ownership | 100.000 | Arch Capital Group Ltd. | N | |
| | | | | | | | Arch Investment Holdings (Cyprus) Ltd | CYP | NIA | Arch Investment Property Holdings Ltd. | Ownership | 100.000 | Arch Capital Group Ltd. | N | |
| | | | | | | | A of threatmant horarigo (opproo) Eta | | | Arch Global Services | cantor on p | | | | |
| | | | | | | | Arch Investment Property Holdings Ltd. | BMU | NIA | Holdings Ltd. | Ownership | 94.060 | Arch Capital Group Ltd. | N | |
| | | | | | | | Arch Investment Property Holdings Ltd. | | NIA | AFP Capital Management Limited | Ownership | 5.940 | Individuals | N | |
| | | | | | | | Arch investment Property Horaings Ltd | DIVIU | NIA | Arch Financial Holdings | owner ship | | Individuals | N | |
| | | | 98-1341235 | | | | And On the Figure (Includ) Lighted | IDI | NIA | | 0 | 100.000 | Arch Capital Group Ltd. | м | |
| | | | 98-1341235 | | | | Arch Capital Finance (Ireland) Limited | IRL CYP | | Europe II Limited | Ownership | | | N N | |
| | | | | | | | Benely Properties Limited | | NIA | Arch Investment Holdings (Cyprus) Ltd | Ownership | | Arch Capital Group Ltd. | | |
| | | | | | | | Arcozil Properties Limited | CYP | NIA | Arch Investment Holdings (Cyprus) Ltd | Ownership | | Arch Capital Group Ltd | N | |
| | | | | | | | Varony Properties Limited | <u>.</u> CYP | NIA | Arch Investment Holdings (Cyprus) Ltd | Ownership | | Arch Capital Group Ltd | N | |
| | | | | | | | Galozy Properties Limited | CYP | NIA | Arch Investment Holdings (Cyprus) Ltd | Ownership | | Arch Capital Group Ltd | N | |
| | | | | | | | Primantela Properties Limited | <u>.</u> CYP | NIA | Arch Investment Holdings (Cyprus) Ltd | Ownership | | Arch Capital Group Ltd | N | |
| | | | | | | | Coramono Properties Limited | CYP | NIA | Arch Investment Holdings (Cyprus) Ltd | Ownership | | Arch Capital Group Ltd | N | |
| | | | 56-1273575 | | | | United Guaranty Services, Inc. | NC | NIA | Arch U.S. MI Holdings Inc. | Ownership | | Arch Capital Group Ltd. | N | |
| 1 | | | | | | | United Guaranty Residential Insurance Company | / | | | | | | | |
| | Arch Capital Group (U.S.) Inc. | | 56-0789396 | | | | of North Carolina | NC | IA | Arch U.S. MI Holdings Inc. | Ownership | | Arch Capital Group Ltd. | N | |
| | | | | | | | United Guaranty Residential Insurance Company | / | | | | | | | |
| | Arch Capital Group (U.S.) Inc | 15873 | 42-0885398 | | | | , company | NC | IIA | Arch U.S. MI Holdings Inc. | Ownership | | Arch Capital Group Ltd. | Ν | |
| | | | | | | | Prévalois SAS | FRA | NIA | Arch Financial Holdings Europe II Limited | Ownership. | 50.000 | Arch Capital Group Ltd. | N | |
| | | | | | | | Emerging Beachfront Land Club Investment L.P. | | | | | | | | 1 |
| | | | | | | | Land gring beaching inter Land or up investment L.I. | CYM | отн | Arch Reinsurance Ltd. | Ownership. | 0.000 | Arch Capital Group Ltd. | Ν | 3 |
| | | | | | | | Special Credit Opportunities (Parallel) II, | | | Al ch hemsul ance Ltu. | owner strip | | | | |
| | | | | | | | L.P Series A | CYM | OTH | Arch Investment Holdings Ltd. | Ownership | 100.000 | Arch Capital Group Ltd. | N | 3 |
| ••••• | | | | | | | | | עת | ALCH THVESTMENT HOTUTINGS I LTU. | Umilet SITP | | הוטה טמעדומו טוטטע בנט. | | s |
| | | | | | | | Special Credit Opportunities (Parallel) II, | 0)/// | 0711 | Angle Jacobski (Jacobski Jacobski Jacob | 0 mmmhi | 00.070 | Arch Or itst Orace tit | | 3 |
| | | | | | | | L.P Series B | CYM | OTH | Arch Investment Holdings Ltd. | Ownership | | Arch Capital Group Ltd | N | |
| | | | | | | | Fortress MSR Opportunities Fund I B L.P | CYM | OTH | Arch Capital Holdings Ltd | Ownership | 0.000 | Arch Capital Group Ltd | N | |
| | | | | | | | ADM Galleus Fund II Limited | CYM | OTH | Arch Reinsurance Ltd. | Ownership | 0.000 | Arch Capital Group Ltd. | N | |
| | | | | | | | Convex Asia Fund Ltd. | CYM | OTH | Arch Reinsurance Ltd | Ownership | | Arch Capital Group Ltd | N | |
| | | | | | | | Melody Capital Partners Offshore Credit Fund, | 1 | | | | | | | |
| | | | | | | | L.P | CYM | DTH | Arch Investment Holdings III Ltd | Ownership | | Arch Capital Group Ltd | N | |
| | | 1 | | | 1 | | Castle Creek Capital Partners V, L.P. | DE | OTH | Arch Reinsurance Ltd. | Ownership | 24,560 | Arch Capital Group Ltd. | N | 3 |

| | | | | | | | | 1 | r | | | | | | |
|-------|-------------------------------|----------|------------|---------|------|--------------------|--|---------|-----------|--------------------------------------|-------------------|---------|-------------------------|---------|----------------|
| 1 | 2 | 3 | 4 | 5 | 6 | 7 | 8 | 9 | 10 | 11 | 12 | 13 | 14 | 15 | 16 |
| | | | | | | | | | | | Туре | lf | | | |
| | | | | | | | | | | | of Control | Control | | | |
| | | | | | | | | | | | | | | 10.00 | |
| | | | | | | | | | | | (Ownership, | is | | ls an | |
| | | | | | | Name of Securities | | | Relation- | | Board, | Owner- | | SCA | |
| | | | | | | Exchange | | Domi- | ship | | Management, | ship | | Filing | |
| | | NAIC | | | | if Publicly Traded | Names of | ciliary | to | | Attorney-in-Fact, | Provide | | Re- | |
| Group | | Company | ID | Federal | | (U.S. or | Parent, Subsidiaries | Loca- | Reporting | Directly Controlled by | Influence. | Percen- | Ultimate Controlling | auired? | , |
| | | | | | 011/ | | | | | | | | | | * |
| Code | Group Name | Code | Number | RSSD | CIK | International) | Or Affiliates | tion | Entity | (Name of Entity/Person) | Other) | tage | Entity(ies)/Person(s) | (Y/N) | ^ |
| | | | | | | | HPS Principal Strategies - Real Estate | | | | | | | | |
| | | | | | | | Capital Solutions Offshore, L.P. | CYM | OTH | Arch Reinsurance Ltd. | Ownership | | Arch Capital Group Ltd | N | 3 |
| | | | | | | | Pinebridge Structured Capital Partners | | | | | | | | |
| | | | | | | | Offshore II-A, L.P. | CYM | 0TH | Arch Capital Holdings Ltd. | Ownership | | Arch Capital Group Ltd. | N | 3 |
| | | | | | | | Monarch Capital Partners Offshore III LP | DE | OTH | Arch Reinsurance Ltd. | Ownership | 16.440 | Arch Capital Group Ltd. | N | |
| | | | 45-1541916 | | | | Star America Infrastructure Fund. LP | DE | OTH. | Arch Specialty Insurance Company | Ownership | 0.000 | Arch Capital Group Ltd. | N | 3 |
| | | | 101010 | | | | China Car Parks Investment Fund L.P. | CYM | OTH | Arch Reinsurance Ltd. | Owner ship | 14.690 | Arch Capital Group Ltd. | N | 3 |
| | | | | | | | Templeton Strategic Emerging Markets Fund IV | | | | owner arrp | | | | |
| | | | | | | | | 01/11 | OTH | Arch Reinsurance Ltd. | Ownership | 100,000 | Arch Capital Group Ltd. | м | |
| | | | | | | | Asia (Cayman), L.P. | CYM | | | | | | N. | 3 |
| | | | | | | | CEMOF-A Investors I, LP | CYM | OTH | Arch Investment Holdings II Ltd | Ownership | | Arch Capital Group Ltd | N | |
| | | | | | | | CEMOF-A Investors II, LP | DE | 0TH | Arch Investment Holdings II Ltd | Ownership | | Arch Capital Group Ltd | N | 3 |
| | | | | | | | CEMOF-A AIV Co-Investors, LP | CYM | OTH | Arch Investment Holdings II Ltd | Ownership | | Arch Capital Group Ltd | N | |
| | | | | | | | Pinebridge Structured Capital Partners | | | | | | | | |
| | | | | | | | Offshore III-A. L.P. | CYM | OTH. | Arch Capital Holdings Ltd. | Ownership. | 99.000 | Arch Capital Group Ltd | N | 3 |
| | | | | | | | BlackRock Asia Property Fund IV S.A SICAV- | | | | | | | | |
| | | | | | | | SIF | LUX | ОТН | Arch Reinsurance Ltd. | Ownership. | 0.000 | Arch Capital Group Ltd. | N | |
| | | | | | | | Europe Property Fund IV Feeder S.A SICAV-SIF | | | | owner simp | | | | ······ v ····· |
| | | | | | | | Europe Property Fund IV Feeder S.A SICAV-SIF | 1.1.17/ | 0711 | | a 1: | 0.000 | | | |
| | | ••••• | | | | | | LUX | OTH | Arch Reinsurance Ltd. | Ownership | 0.000 | Arch Capital Group Ltd | N | 3 |
| | | | | | | | Premia Holdings Ltd | BMU | NIA | Arch Reinsurance Ltd | Ownership | | Arch Capital Group Ltd | N | 4 |
| | | | | | | | Premia Reinsurance Ltd | BMU | IA | Premia Holdings Ltd. | Ownership | | Arch Capital Group Ltd | N | |
| | | | | | | | Premia LV1 Ltd. | BMU | NIA | Premia Reinsurance Ltd. | Ownership | | Arch Capital Group Ltd | N | |
| | | | | | | | Premia Holdings Inc. | DE | NIA | Premia Holdings Ltd. | Ownership. | | Arch Capital Group Ltd. | N | |
| | | | | | | | Premia Solutions Inc. | DE | NIA | Premia Holdings Inc. | Ownership | | Arch Capital Group Ltd. | N | |
| | | | 32-0539299 | | | | Arch Mortgage Funding, Inc. | DE | NIA | Arch Capital Group (U.S.) Inc. | Ownership | 100.000 | Arch Capital Group Ltd. | N | |
| | | | 98-1490970 | | | | Arch Intermediaries Group Limited | GBR | NIA | Arch Reinsurance Ltd. | Ownership. | 100.000 | Arch Capital Group Ltd. | N | |
| | | | 30-1430370 | | | | Blue Sky Partners Limited | GBR | NIA | Arch Intermediaries Group Limited | Ownership | 98.030 | Arch Capital Group Ltd. | N | |
| | | | | | | | | | | | | | | | |
| | | | | | | | Archipelago Risk Services Limited | GBR | NIA | Blue Sky Partners Limited | Ownership | | Arch Capital Group Ltd | N | |
| | | | | | | | Lake Shore IC, Inc | DC | IA | Arch Mortgage Risk Transfer PCC Inc | Ownership | | Arch Capital Group Ltd | N | |
| | | | 16-1364134 | | | | McNeil & Company, Inc | NY | IA | Arch Insurance Company | Ownership | | Arch Capital Group Ltd | N | |
| | | | | | | | Obelisk Underwriting Limited | GBR | NIA | Arch Intermediaries Group Limited | Ownership | | Arch Capital Group Ltd | N | |
| | | | 83-4516586 | | | | First Shield Service Corporation | MO | NIA | Arch Insurance Group Inc. | Ownership | | Arch Capital Group Ltd | N | |
| | | | 38-4119847 | | | | First Shield Service Corporation of Florida | MO | NIA. | Arch Insurance Group Inc. | Ownership | | Arch Capital Group Ltd. | N | |
| | | | 61-1932852 | | | | First Shield Consumer Service Corporation | MO | NIA | Arch Insurance Group Inc. | Ownership | 100.000 | Arch Capital Group Ltd. | N | |
| | | | 01 1002002 | | | | First Shield Consumer Service Corporation of | | | Aren maaranee areap me. | owner arrp | | | | |
| | | | 37-1944730 | | | | Florida | MO | NIA | Arch Insurance Group Inc. | Ownership | 100.000 | Arch Capital Group Ltd. | N | |
| ••••• | | | 37-1944730 | | | | | | | Arch Reinsurance Group Inc. | | | | N. | |
| | | | 47.5507405 | | | | Arch Credit Risk Services (Bermuda) Ltd | BMU | NIA | | Ownership | | Arch Capital Group Ltd. | N | · [····· |
| | | - | 47-5537185 | | | | Ventus Risk Management, Inc. | DE | NIA | Arch Insurance Group Inc. | Ownership | | Arch Capital Group Ltd | N | |
| 1279 | Arch Capital Group (U.S.) Inc | 71455 | 37-0857191 | | | | Arch Life Insurance Company of America | KS | NIA | Arch Capital Group (U.S.) Inc | Ownership | | Arch Capital Group Ltd | N | |
| | | | 84-3725636 | | | | Penflex Actuarial Services LLC | NY | NIA | McNeil & Company, Inc. | Ownership | | Arch Capital Group Ltd | N | |
| | | | | | | | Barbican Group Holdings Limited | GGY | NIA | Arch Reinsurance Ltd. | Ownership | | Arch Capital Group Ltd. | N | |
| | | | | | | | Clare Management Company Limited | GGY | NIA | Barbican Group Holdings Limited | Ownership | | Arch Capital Group Ltd. | N | |
| | | | | | | | Barbican Reinsurance Company Limited | GGY | IA | Barbican Group Holdings Limited | Ownership | 100.000 | Arch Capital Group Ltd. | N | |
| | | | | | | | Barbican Specialty Reinsurance Company | | | Sarbrean areap norange Emitted | | | non oup tur oroup ztur | | |
| | | | | | | | Limited | GGY | IA | Arch Reinsurance Ltd. | Ownership | 100.000 | Arch Capital Group Ltd | N | |
| | | | | | | | | | | | | | | NL | |
| | | | | | | | Barbican Holdings (UK) Limited | GBR | NIA | Barbican Reinsurance Company Limited | Ownership. | | Arch Capital Group Ltd | N. | |
| | | | 82-1882589 | | | | Barbican Holdings (US) Inc. | DE | NIA | Barbican Holdings (UK) Limited | Ownership | | Arch Capital Group Ltd | N | |
| | | | 82-2146345 | | | | Barbican E&S Insurance Managers Inc | DE | IA | Barbican Holdings (US) Inc | Ownership | | Arch Capital Group Ltd | N | |
| | | | 82-2133181 | | | | Barbican Management Services (US) Inc | DE | NIA | Barbican Holdings (US) Inc | Ownership | | Arch Capital Group Ltd | N | |
| | | | | | | | Barbican Corporate Member Limited | GBR | NIA | Barbican Holdings (UK) Limited | Ownership | | Arch Capital Group Ltd | N | |
| | | | | | | | Arch Managing Agency Limited | GBR | NIA | Barbican Holdings (UK) Limited | Ownership | 100.000 | Arch Capital Group Ltd. | Ν | |
| | | | | | | | Barbican Underwriting Limited | GBR | NIA | Barbican Holdings (UK) Limited | Ownership | 100.000 | Arch Capital Group Ltd. | N | |
| | | | | | | | Castel Underwriting Agencies Limited | GBR | NIA | Barbican Holdings (UK) Limited | Owner ship | | Arch Capital Group Ltd | N | 1 |
| | | | | | | | Castel Underwriting Europe BV | NLD | NIA. | Castel Underwriting Agencies Limited | Ownership | 100.000 | Arch Capital Group Ltd. | D | |
| | | | | | | | | | | | | | | | |
| | | | | | | | Seacurus Limited | | NIA | Barbican Holdings (UK) Limited | Ownership | 100.000 | Arch Capital Group Ltd | N. | |

| 1 | 2 | 3 | 4 | 5 | 6 | 7 | 8 | 9 | 10 | 11 | 12 | 13 | 14 | 15 | 16 |
|-------|--------------------------------|---------|------------|---------|-----|--------------------|---|----------|-----------|--|---------------------------------------|---------|-------------------------|---------|----|
| | | | | | | | | | | | Туре | lf | | | |
| | | | | | | | | | | | of Control | Control | | | |
| | | | | | | | | | | | (Ownership, | is | | ls an | |
| | | | | | | Name of Securities | | | Relation- | | Board, | Owner- | | SCA | |
| | | | | | | Exchange | | Domi- | ship | | Management, | ship | | Filina | |
| | | NAIC | | | | if Publicly Traded | Names of | ciliary | to | | Attorney-in-Fact, | Provide | | Re- | |
| Group | | Company | ID | Federal | | (U.S. or | Parent, Subsidiaries | Loca- | Reporting | Directly Controlled by | Influence, | Percen- | Ultimate Controlling | quired? | |
| Code | | Code | Number | RSSD | CIK | International) | Or Affiliates | tion | Entity | (Name of Entity/Person) | Other) | tage | Entity(ies)/Person(s) | (Y/N) | * |
| Coue | Gloup Marile | | 98-1547024 | ROOD | UIN | international) | Nostrum Care | FRA | | Arch Financial Holdings Europe II Limited | , | | Arch Capital Group Ltd. | (1/1) | |
| | | | 90-104/024 | | | | Barbican Intermediaries Group Limited | GBR | | Barbican Holdings (UK) Limited | Ownership | | Arch Capital Group Ltd | IN | |
| | | | 98-1544594 | | | | Barbican Capital Holdings Limited | GBR | | Barbican Holdings (UK) Limited Barbican Holdings (UK) Limited | Ownership Ownership | | Arch Capital Group Ltd | IN | |
| | | | 90-1044094 | | | | Arch Financial Holdings Europe IV Limited | IRL | | | Ownership | | Arch Capital Group Ltd. | N | |
| | | | | | | | Arch Investments II LLC | n∟ DE | | Arch Capital Holdings Ltd. | Ownership | | Arch Capital Group Ltd. | N | |
| | | | | | | | | | | Arch Financial Holdings Europe III Limited | | | | · ····· | |
| | | | | | | | Precision Marketing Holdings Pty Ltd | AUS | NIA | Arch I maneral norunigs Europe III Emitted | Ownership | | Arch Capital Group Ltd. | N | |
| | | | | | | | Precision Marketing Asia Pacific Pty Ltd | AUS | | Precision Marketing Holdings Pty Ltd | Owner ship | | Arch Capital Group Ltd. | N | |
| | | | | | | | Precision Marketing Australia Pty Ltd | AUS | | Precision Marketing Holdings Pty Ltd | Ownership | | Arch Capital Group Ltd. | N | |
| | | | | | | | PT Precision Marketing Indonesia | IDN | | Precision Marketing Holdings Pty Ltd | Owner ship | | Arch Capital Group Ltd. | N | |
| | | | | | | | PT Precision Marketing Indonesia | IDN | | | Ownership | | Arch Capital Group Ltd. | N | |
| | | | | | | | MPM Japan Limited | JPN | | Precision Marketing Holdings Pty Ltd | Ownership. | | Arch Capital Group Ltd. | N | |
| | Arch Capital Group (U.S.) Inc. | | 26-3015410 | | | | Out of Towne, LLC | VA | | Arch Insurance Group Inc. | Ownership | | Arch Capital Group Ltd. | Ν | |
| | | | | | | | Greysbridge Ltd. | BMU | NIA | Arch Capital Group Ltd. | Ownership. | | Arch Capital Group Ltd. | N | |
| | | | | | | | Greysbridge Holdings Ltd. | BMU | NIA | Arch Reinsurance Ltd. | Ownership | | Arch Capital Group Ltd. | N | |
| | | | 86-2848610 | | | | Arch Services Holdings Inc. | DE | NIA | Arch Capital Group (U.S.) Inc. | Ownership | | Arch Capital Group Ltd. | N | |
| | | | | | | | Arena NV | BEL | NIA | Castel Underwriting Europe BV | Ownership | | Arch Capital Group Ltd. | N | |
| | | | | | | | | | | - • | · · · · · · · · · · · · · · · · · · · | | | | |
| | | | | | | | | | | | | | | | |

| Asterisk | Explanation |
|----------|--|
| 1 | The Vanguard Group, Inc. owns 8.52% of the common shares of Arch Capital Group Ltd. |
| 2 | Watford holdings Ltd. is owned by various shareholders, each holding less than 10% of the voting shares, except for Arch Reinsurance Ltd., which holds approximately 13% of the voting shares of Watford Holdings Ltd. |
| 3 | Entity is an investment vehicle which is not operated or controlled by Arch. |
| 4 | Premia Holdings Ltd. is owned by unaffiliated shareholders, and Arch Reinsurance Ltd. holds approximately 23.21% of the voting shares of Premia Holdings Ltd. |
| | |

STATEMENT AS OF MARCH 31, 2021 OF THE UNITED GUARANTY RESIDENTIAL INSURANCE COMPANY PART 1 - LOSS EXPERIENCE

| | Current Year to Date | | | | | |
|-------------------------|---|--|--------------------------------|--------------------------------|---|--|
| | Line of Business | 1 Direct Premiums Earned | 2 Direct Losses Incurred | 3 Direct Loss Percentage | Prior Year to Date Direct Loss Percentage | |
| 1. | Fire | | 0 | 0.0 | | |
| 2. | Allied Lines | 0 | 0 | .0.0 | | |
| 3. | Farmowners multiple peril | | 0 | .0.0 | 0.0 | |
| 4. | Homeowners multiple peril | 0 | 0 | | | |
| 5. | Commercial multiple peril | 0 | | .0.0 | | |
| 6. | Mortgage guaranty | | 22,993,750 | .25.2 | | |
| 8. | Ocean marine | | | 0.0 | 0.0 | |
| 9. | Inland marine | | 0 | 0.0 | 0.0 | |
| 10. | Financial guaranty | 0 | | 0.0 | 0.0 | |
| 11.1 | Medical professional liability - occurrence | | | .0.0 | 0.0 | |
| 11.2 | Medical professional liability - claims-made | | | 0.0 | 0.0 | |
| 12. | Earthquake | 0 | | 0.0 | 0.0 | |
| 13. | Group accident and health | | 0 | 0.0 | 0.0 | |
| 14. | Credit accident and health | | 0 | 0.0 | 0.0 | |
| 15. | Other accident and health | | 0 | | 0.0 | |
| 16. | Workers' compensation | | | | 0.0 | |
| 17.1 | Other liability - occurrence | | | 0.0 | 0.0 | |
| 17.1 | Other liability - claims-made | | | 0.0 | 0.0 | |
| 17.2 | Excess workers' compensation | | 0 | | | |
| 17.3 | | | | 0.0 | | |
| 18.2 | Products liability - occurrence | | | 0.0 | 0.0 | |
| | Products liability - claims-made | | 0 | 0.0 | | |
| | Private passenger auto liability | | 0 | 0.0 | | |
| , | Commercial auto liability | | 0 | 0.0 | | |
| 21. | Auto physical damage | | 0 | 0.0 | | |
| 22. | Aircraft (all perils) | | 0 | 0.0 | | |
| 23. | Fidelity | | 0 | 0.0 | | |
| 24. | Surety | | 0 | 0.0 | 0.0 | |
| 26. | Burglary and theft | | 0 | .0.0 | 0.0 | |
| 27. | Boiler and machinery | 0 | 0 | 0.0 | 0.0 | |
| 28. | Credit | 0 | 0 | .0.0 | | |
| 29. | International | 0 | 0 | | | |
| 30. | Warranty | 0 | 0 | 0.0 | 0.0 | |
| 31. | Reinsurance - Nonproportional Assumed Property | | XXX | XXX | XXX | |
| 32. | Reinsurance - Nonproportional Assumed Liability | | | XXX | XXX | |
| 33. | Reinsurance - Nonproportional Assumed Financial Lines | XXX | | XXX | XXX | |
| 34. | Aggregate write-ins for other lines of business | | 0 | 0.0 | 0.0 | |
| 35. | Totals | 91, 169, 334 | 22,993,750 | 25.2 | 17.9 | |
| 3401. 3402. 3403. | DETAILS OF WRITE-INS | | | | | |
| 3498. | Summary of remaining write-ins for Line 34 from overflow page | | | 0.0 | 0.0 | |
| 3499. | Totals (Lines 3401 through 3403 plus 3498)(Line 34 above) | ······································ | 0 | 0.0 | <u>0.0</u> 0.0 | |
| 3433. | Totais (Lines 3401 tillough 3403 plus 3430)(Line 34 abuve) | 0 | 0 | 0.0 | 0.0 | |

PART 2 - DIRECT PREMIUMS WRITTEN

| | Line of Business | 1 Current Quarter | 2 Current Year to Date | 3 Prior Year Year to Date |
|-----------|---|----------------------|------------------------------|---------------------------------|
| 1. | Fire | | | 0 |
| 2. | Allied Lines | 0 | 0 | 0 |
| 3. | Farmowners multiple peril | 0 | | .0 |
| 4. | Homeowners multiple peril | 0 | 0 | .0 |
| 5. | Commercial multiple peril | 0 | 0 | 0 |
| 6. | Mortgage guaranty | | | |
| 8. | Ocean marine | | 0 | 0 |
| 9. | Inland marine | 0 | 0 | 0 |
| 10. | Financial guaranty | | 0 | 0 |
| 11.1 | Medical professional liability - occurrence | | 0 | 0 |
| | Medical professional liability - claims-made | 0 | 0 | 0 |
| 12. | Earthquake | 0 | 0 | 0 |
| 13. | Group accident and health | | | 0 |
| 14. | Credit accident and health | 0 | 0 | 0 |
| 15. | Other accident and health | 0 | 0 | 0 |
| 16. | Workers' compensation | 0 | 0 | 0 |
| 17.1 | Other liability - occurrence | 0 | 0 | 0 |
| 17.2 | Other liability - claims-made | 0 | 0 | 0 |
| 17.3 | Excess workers' compensation | 0 | | .0 |
| 18.1 | Products liability - occurrence | | | 0 |
| 18.2 | Products liability - claims-made | 0 | | .0 |
| 19.1,19.2 | Private passenger auto liability | 0 | 0 | 0 |
| 19.3,19.4 | Commercial auto liability | 0 | 0 | 0 |
| 21. | Auto physical damage | | 0 | 0 |
| 22. | Aircraft (all perils) | | | 0 |
| 23. | Fidelity | 0 | 0 | 0 |
| 24. | Surety | 0 | 0 | 0 |
| 26. | Burglary and theft | | 0 | 0 |
| 27. | Boiler and machinery | 0 | | .0 |
| 28. | Credit | | 0 | 0 |
| 29. | International | 0 | | |
| 30. | Warranty | 0 | 0 | 0 |
| 31. | Reinsurance - Nonproportional Assumed Property | | XXX | XXX |
| 32. | Reinsurance - Nonproportional Assumed Liability | XXX | | XXX |
| | Reinsurance - Nonproportional Assumed Financial Lines | | XXX | XXX |
| | Aggregate write-ins for other lines of business | | 0 | 0 |
| | Totals | 63,697,747 | 63,697,747 | 101,053,491 |
| | DETAILS OF WRITE-INS | | | |
| 3401. | | | | |
| 3402. | | | | |
| 3403. | | | | |
| | Summary of remaining write-ins for Line 34 from overflow page | 0 | 0 | 0 |
| 3499. | Totals (Lines 3401 through 3403 plus 3498)(Line 34 above) | 0 | 0 | 0 |

PART 3 (000 omitted) LOSS AND LOSS ADJUSTMENT EXPENSE RESERVES SCHEDULE

| | | | | | 2000/01 | 200010000 | | | | | | | | |
|----|--------------------------------------|------------------|--------------|---------------|-----------------|-----------------|-----------------|-----------------|-----------------|----------------|-----------------|-----------------------------------|-----------------------------------|-----------------------------------|
| | | 1 | 2 | 3 | 4 | 5 | 6 | 7 | 8 | 9 | 10 | 11 | 12 | 13 |
| | | | | | | | | | | | | Prior Year-End | Prior Year-End | |
| | | | | | | | | | Q.S. Date Known | | | Known Case Loss | IBNR Loss and | Prior Year-End |
| | | | | | | 2021 Loss and | | Q.S. Date Known | Case Loss and | | | and LAE Reserves | LAE Reserves | Total Loss and |
| | | | | Total Prior | 2021 Loss and | LAE Payments on | | Case Loss and | LAE Reserves on | | | Developed | Developed | LAE Reserve |
| | | | Prior Year- | Year-End Loss | LAE Payments on | | Total 2021 Loss | LAE Reserves on | | | Total Q.S. Loss | (Savings)/ | (Savings)/ | Developed |
| | Years in Which | Prior Year-End | End IBNR | and LAE | Claims Reported | Unreported | and LAE | Claims Reported | or Reopened | Q.S. Date IBNR | and LAE | Deficiency | Deficiency | (Savings)/ |
| | Losses | Known Case Loss | Loss and LAE | Reserves | as of Prior | as of Prior | Payments | and Open as of | Subsequent to | Loss and LAE | Reserves | (Cols.4+7 | (Cols. 5+8+9 | Deficiency |
| | Occurred | and LAE Reserves | Reserves | (Cols. 1+2) | Year-End | Year-End | (Cols. 4+5) | Prior Year End | Prior Year End | Reserves | (Cols.7+8+9) | minus Col. 1) | minus Col. 2) | (Cols. 11+12) |
| 1. | 2018 + Prior | | | | 1,045 | | | | 118 | 533 | | (3,595) | (101) | (3,696) |
| 2. | 2019 | | | | | 45 | | | | | | (6,000) | (283) | (6,283) |
| 3. | Subtotals 2019 + Prior | | | | 1,841 | | | | | | | (9,595) | (384) | (9,979) |
| 4. | 2020 | | | | | 8 | | | 4,705 | | | | (3,791) | |
| 5. | Subtotals 2020 + Prior | | | | | 240 | 1,187 | | 5,010 | 6,065 | | (72) | (4,175) | (4,247) |
| 6. | 2021 | | | | XXX | 0 | 0 | | | 53 | | XXX | XXX | XXX |
| 7. | Totals | 211,939 | 15,490 | 227,429 | 947 | 240 | 1,187 | 210,920 | 26,947 | 6,118 | 243,985 | (72) | (4,175) | (4,247) |
| 8. | Prior Year-End Surplus As Regards | 404.007 | | | | | | | | | | Col. 11, Line 7 As % of Col. 1 | Col. 12, Line 7 As % of Col. 2 | Col. 13, Line 7 As % of Col. 3 |
| | Policyholders | 181,387 | | | | | | | | | | Line 7 | Line 7 | Line 7 |

2. (27.0) 3. (1.9) Col. 13, Line 7 As a % of Col. 1

1. 0.0

Line 8

4. (2.3)

4


SUPPLEMENTAL EXHIBITS AND SCHEDULES INTERROGATORIES

The following supplemental reports are required to be filed as part of your statement filing. However, in the event that your company does not transact the type of business for which the special report must be filed, your response of NO to the specific interrogatory will be accepted in lieu of filing a "NONE" report and a bar code will be printed below. If the supplement is required of your company but is not being filed for whatever reason enter SEE EXPLANATION and provide an explanation following the interrogatory questions.

| | | Response |
|----|---|----------|
| 1. | Will the Trusteed Surplus Statement be filed with the state of domicile and the NAIC with this statement? | NO |
| 2. | Will Supplement A to Schedule T (Medical Professional Liability Supplement) be filed with this statement? | NO |
| 3. | Will the Medicare Part D Coverage Supplement be filed with the state of domicile and the NAIC with this statement? | NO |
| 4. | Will the Director and Officer Insurance Coverage Supplement be filed with the state of domicile and the NAIC with this statement? | NO |

Explanations:

- 1. The data for this supplement is not required to be filed.
- 2. The data for this supplement is not required to be filed.
- 3. The data for this supplement is not required to be filed.
- 4. The data for this supplement is not required to be filed.
- Bar Codes: 1. Trusteed Surplus Statement [Document Identifier 490]
- 2. Supplement A to Schedule T [Document Identifier 455]
- 3. Medicare Part D Coverage Supplement [Document Identifier 365]
- 4. Director and Officer Supplement [Document Identifier 505]



STATEMENT AS OF MARCH 31, 2021 OF THE UNITED GUARANTY RESIDENTIAL INSURANCE COMPANY **OVERFLOW PAGE FOR WRITE-INS**

| Addition | al Write-ins for Assets Line 25 | | | | | | |
|----------|---|--------|------------------------|---------------------|-----------------|--|--|
| | | | Current Statement Date | | | | |
| | | 1 | 2 | 3 | December 31 | | |
| | | | | Net Admitted Assets | Prior Year Net | | |
| | | Assets | Nonadmitted Assets | (Cols. 1 - 2) | Admitted Assets | | |
| 2504. | Other | | 0 | | | | |
| 2597. | Summary of remaining write-ins for Line 25 from overflow page | 74,305 | 0 | 74,305 | 35,100 | | |

SCHEDULE A - VERIFICATION Real Estate

| | | 1 | 2 |
|-----|---|--------------|------------------|
| | | | Prior Year Ended |
| | | Year to Date | December 31 |
| 1. | Book/adjusted carrying value, December 31 of prior year | | |
| 2. | Cost of acquired: | | |
| | 2.1 Actual cost at time of acquisition | | |
| | 2.2 Additional investment made after acquisition | | |
| 3. | Current year change in encumbrances | | |
| 4. | Total gain (loss) on disposals | | |
| 5. | Deduct amounts received on disposals | | |
| 6. | Total foreign exchange change in book/adjusted rying and | | |
| 7. | Deduct current year's other than temporary impainment receptized | | |
| 8. | Deduct current year's depreciation | | |
| 9. | Book/adjusted carrying value at the end of current period (Lines 1+2+3+4-5+6-7-8) | | |
| 10. | Deduct total nonadmitted amounts | | |
| 11. | Statement value at end of current period (Line 9 minus Line 10) | | |

SCHEDULE B - VERIFICATION

| | Mortgage Loans | 1 | 2 |
|-----|--|--------------|---------------------------------|
| | | Year to Date | Prior Year Ended December 31 |
| 1. | Book value/recorded investment excluding accrued interest, December 31 of prior year | | |
| 2. | Cost of acquired: | | |
| | 2.1 Actual cost at time of acquisition | | |
| | 2.2 Additional investment made after acquisition | | |
| 3. | Capitalized deferred interest and other | | |
| 4. | Accrual of discount | | |
| 5. | Unrealized valuation increase (decrease) | | |
| 6. | Total gain (loss) on disposals | | |
| 7. | Deduct amounts received on disposals | | |
| 8. | Deduct amortization of premium and mortgage in test premium and monitore uses and the miting and the second se | | |
| 9. | Total foreign exchange change in book value/recursed involument exchange accrued atterest manual manual manual and the second se | | |
| 10. | Deduct current year's other than temporary impairment recognized | | |
| 11. | Book value/recorded investment excluding accrued interest at end of current period (Lines 1+2+3+4+5+6-7-8+9-10) | | |
| 12. | Total valuation allowance | | |
| 13. | Subtotal (Line 11 plus Line 12) | | |
| 14. | Deduct total nonadmitted amounts | | |
| 15. | Statement value at end of current period (Line 13 minus Line 14) | | |

SCHEDULE BA - VERIFICATION

| | Other Long-Term Invested Assets | 1 | 2 |
|-----|--|--------------|------------------|
| | | | Prior Year Ended |
| | | Year to Date | December 31 |
| 1. | Book/adjusted carrying value, December 31 of prior year | | |
| 2. | Cost of acquired: | | |
| | 2.1 Actual cost at time of acquisition | | |
| | 2.2 Additional investment made after acquisition | | |
| 3. | Capitalized deferred interest and other | | |
| 4. | Accrual of discount | | |
| 5. | Unrealized valuation increase (decrease) | | |
| 6. | Total gain (loss) on disposals | | |
| 7. | Deduct amounts received on disposals | | |
| 8. | Deduct amortization of premium and depreciation | | |
| 9. | Total foreign exchange change in book/adjusted carrying value | | |
| 10. | Deduct current year's other than temporary impairment recognized | | |
| 11. | Book/adjusted carrying value at end of current period (Lines 1+2+3+4+5+6-7-8+9-10) | | |
| 12. | Deduct total nonadmitted amounts | | |
| 13. | Statement value at end of current period (Line 11 minus Line 12) | | |

SCHEDULE D - VERIFICATION

Bonds and Stocks

| | | 1 | 2 |
|-----|---|---------------|------------------|
| | | | Prior Year Ended |
| | | Year to Date | December 31 |
| 1. | Book/adjusted carrying value of bonds and stocks, December 31 of prior year | 1,817,684,395 | 1,609,464,016 |
| 2. | Cost of bonds and stocks acquired | | 2,253,779,241 |
| 3. | Accrual of discount | | |
| 4. | Unrealized valuation increase (decrease) | | |
| 5. | Total gain (loss) on disposals | 6,823,974 | |
| 6. | Deduct consideration for bonds and stocks disposed of | | |
| 7. | Deduct amortization of premium | | 2,321,364 |
| 8. | Total foreign exchange change in book/adjusted carrying value | | 0 |
| 9. | Deduct current year's other than temporary impairment recognized | 0 | |
| 10. | Total investment income recognized as a result of prepayment penalties and/or acceleration fees | | |
| 11. | Book/adjusted carrying value at end of current period (Lines 1+2+3+4+5-6-7+8-9+10) | 1,861,526,467 | 1,817,684,395 |
| 12. | Deduct total nonadmitted amounts | 0 | 0 |
| 13. | Statement value at end of current period (Line 11 minus Line 12) | 1,861,526,467 | 1,817,684,395 |

SCHEDULE D - PART 1B

Showing the Acquisitions, Dispositions and Non-Trading Activity During the Current Quarter for all Bonds and Preferred Stock by NAIC Designation

| Du | ing the Current Quarter fo | | | U U | | 6 | 7 | 8 |
|-------------------------------------|----------------------------|-----------------|-----------------|----------------------|--------------------|--------------------|--------------------|--------------------|
| | 1 Book/Adjusted | 2 | 3 | 4 | 5 Book/Adiusted | ь Book/Adjusted | / Book/Adjusted | 8 Book/Adjusted |
| | Carrying Value | Acquisitions | Dispositions | Non-Trading Activity | Carrying Value | Carrying Value | Carrying Value | Carrying Value |
| | Beginning | During | During | During | End of | End of | End of | December 31 |
| NAIC Designation | of Current Quarter | Current Quarter | Current Quarter | Current Quarter | First Quarter | Second Quarter | Third Quarter | Prior Year |
| BONDS | | | | | | | | |
| 1. NAIC 1 (a) | 1,374,117,743 | | 273,436,953 | | 1,418,958,888 | 0 | 0 | 1,374,117,743 |
| 2. NAIC 2 (a) | | 60, 182,031 | | | 419,559,915 | 0 | 0 | |
| 3. NAIC 3 (a) | | 1,792,958 | | | | 0 | 0 | |
| 4. NAIC 4 (a) | | 0 | 0 | | | 0 | 0 | |
| 5. NAIC 5 (a) | 0 | 0 | 0 | 0 | 0 | 0 | 0 | 0 |
| 6. NAIC 6 (a) | 0 | 0 | 0 | 0 | 0 | 0 | 0 | C |
| 7. Total Bonds | 1,817,684,393 | 392,161,013 | 349,326,270 | 23,229 | 1,860,542,365 | 0 | 0 | 1,817,684,393 |
| PREFERRED STOCK | | | | | | | | |
| 8. NAIC 1 | 0 | 0 | 0 | 0 | 0 | 0 | 0 | |
| 9. NAIC 2 | 0 | 0 | 0 | 0 | 0 | 0 | 0 | (|
| 10. NAIC 3 | 0 | 0 | 0 | 0 | 0 | 0 | 0 | |
| 11. NAIC 4 | 0 | 0 | 0 | 0 | 0 | 0 | 0 | (|
| 12. NAIC 5 | 0 | 0 | 0 | 0 | 0 | 0 | 0 | (|
| 13. NAIC 6 | 0 | 0 | 0 | 0 | 0 | 0 | 0 | |
| 14. Total Preferred Stock | 0 | 0 | 0 | 0 | 0 | 0 | 0 | (|
| 15. Total Bonds and Preferred Stock | 1,817,684,393 | 392,161,013 | 349,326,270 | 23,229 | 1,860,542,365 | 0 | 0 | 1,817,684,393 |

(a) Book/Adjusted Carrying Value column for the end of the current reporting period includes the following amount of short-term and cash equivalent bonds by NAIC designation:

SCHEDULE DA - PART 1

| | Short-Te | erm Investments | | | |
|----------------|---------------------------------|-----------------|-------------|------------------------------------|--|
| | 1 | 2 | 3 | 4 | 5 |
| | Book/Adjusted Carrying Value | Par Value | Actual Cost | Interest Collected Year-to-Date | Paid for Accrued Interest Year-to-Date |
| 9199999 Totals | 0 | xxx | 0 | 0 | 0 |

SCHEDULE DA - VERIFICATION

| | | 1 | 2 |
|-----|---|--------------|---------------------------------|
| | | Year To Date | Prior Year Ended December 31 |
| 1. | Book/adjusted carrying value, December 31 of prior year | 0 | 2, 199, 942 |
| 2. | Cost of short-term investments acquired | 0 | 1,985,611 |
| 3. | Accrual of discount | 0 | 14,447 |
| 4. | Unrealized valuation increase (decrease) | 0 | 0 |
| 5. | Total gain (loss) on disposals | | 0 |
| 6. | Deduct consideration received on disposals | 0 | 4,200,000 |
| 7. | Deduct amortization of premium | 0 | 0 |
| 8. | Total foreign exchange change in book/adjusted carrying value | 0 | 0 |
| 9. | Deduct current year's other than temporary impairment recognized | 0 | 0 |
| 10. | Book/adjusted carrying value at end of current period (Lines 1+2+3+4+5-6-7+8-9) | 0 | 0 |
| 11. | Deduct total nonadmitted amounts | 0 | 0 |
| 12. | Statement value at end of current period (Line 10 minus Line 11) | 0 | 0 |

Schedule DB - Part A - Verification - Options, Caps, Floors, Collars, Swaps and Forwards **NONE**

Schedule DB - Part B - Verification - Futures Contracts

ΝΟΝΕ

Schedule DB - Part C - Section 1 - Replication (Synthetic Asset) Transactions (RSATs) Open **NONE**

Schedule DB-Part C-Section 2-Reconciliation of Replication (Synthetic Asset) Transactions Open **NONE**

Schedule DB - Verification - Book/Adjusted Carrying Value, Fair Value and Potential Exposure of Derivatives

ΝΟΝΕ

SCHEDULE E - PART 2 - VERIFICATION (Cash Equivalents)

| | | 1 | 2 |
|-----|---|--------------|---------------------------------|
| | | Year To Date | Prior Year Ended December 31 |
| 1. | Book/adjusted carrying value, December 31 of prior year | | 23,045,375 |
| 2. | Cost of cash equivalents acquired | | 1,232,117,749 |
| 3. | Accrual of discount | 0 | 0 |
| 4. | Unrealized valuation increase (decrease) | 0 | 0 |
| 5. | Total gain (loss) on disposals | | |
| 6. | Deduct consideration received on disposals | | 1,236,962,895 |
| 7. | Deduct amortization of premium | 0 | 0 |
| 8. | Total foreign exchange change in book/adjusted carrying value | 0 | 0 |
| 9. | Deduct current year's other than temporary impairment recognized | 0 | 0 |
| 10. | Book/adjusted carrying value at end of current period (Lines 1+2+3+4+5-6-7+8-9) | | |
| 11. | Deduct total nonadmitted amounts | 0 | 0 |
| 12. | Statement value at end of current period (Line 10 minus Line 11) | 49,695,596 | 18,200,229 |

Schedule A - Part 2 - Real Estate Acquired and Additions Made

ΝΟΝΕ

Schedule A - Part 3 - Real Estate Disposed **NONE**

Schedule B - Part 2 - Mortgage Loans Acquired and Additions Made **NONE**

Schedule B - Part 3 - Mortgage Loans Disposed, Transferred or Repaid **NONE**

Schedule BA - Part 2 - Other Long-Term Invested Assets Acquired and Additions Made **NONE**

Schedule BA - Part 3 - Other Long-Term Invested Assets Disposed, Transferred or Repaid

ΝΟΝΕ

SCHEDULE D - PART 3

Show All Long-Term Bonds and Stock Acquired During the Current Quarter

| | | · | 01101171 | Long-Term Bonds and Stock Acquired During the Current Quarter | | | | | |
|--|---|---------|--------------------------|---|---------------------------------|-------------|---------------|---|---|
| 1 | 2 | 3 | 4 | 5 | 6 | 7 | 8 | 9 | 10 NAIC Designation, NAIC Designation Modifier |
| CUSIP Identification 91282C-AV-3 | Description | Foreign | Date Acquired | Name of Vendor | Number of Shares of Stock | Actual Cost | Par Value | Paid for Accrued Interest and Dividends | and SVO Admini- strative Symbol |
| 91282C-BC-4 | UNITED STATES TREASURY | | | J P MORGAN SECURITIES | | 2,484,668 | 2,500,000 | | 1.A |
| 91282C-BD-2 | UNITED STATES TREASURY | | 01/21/2021 | Various | | | .40,000,000 | | 1.A |
| 91282C-BE-0 | UNITED STATES TREASURY | | | J P MORGAN SECURITIES | | | 20,000,000 | | 1.A |
| 91282C-BH-3 | UNITED STATES TREASURY | | | JP Morgan Securities Inc. | | | .3,420,000 | | 1.A |
| 91282C-BK-6 | UNITED STATES TREASURY | | | Var ious | | 23,005,529 | 23,000,000 | | 1.A |
| 91282C-BL-4 | UNITED STATES TREASURY | | | BARCLAYS CAPITAL INC. | | 3,865,219 | 4,050,000 | | 1.A |
| 91282C-BM-2 | UNITED STATES TREASURY | | 03/08/2021 | Various | | | 6,650,000 | | 1.A |
| 91282C-BQ-3 | UNITED STATES TREASURY | | 03/08/2021 | MORGAN STANLEY & CO. LLC | | | 3,780,000 | | 1.A |
| 91282C-BR-1 | UNITED STATES TREASURY | | | Various | | | | | 1.A |
| | otal - Bonds - U.S. Governments | | | | | 127.555.229 | 128, 105, 000 | 29.860 | |
| 00206R-JX-1 | LAT&T INC | 1 | 01/28/2021 | CITIGROUP GLOBAL MARKETS INC. | | | .500,000 | | 2.B FE |
| 00206R-MJ-8 | AT&T INC | | 03/19/2021 | CITIGROUP GLOBAL MARKETS INC. | | | | | 2.B FE |
| 00206R-ML-3 | AT&T INC | | 03/19/2021 | CITIGROUP GLOBAL MARKETS INC. | | | .7,395,000 | | 2.B FE |
| 03761U-AG-1 | APOLLO INVESTMENT CORP | | | Various | | 365, 103 | 356.000 | | 2.0 FE |
| 03768U-AA-7 | APIDOS CLO XXXV - CDO | С | 02/16/2021 | BANK OF AMERICA SECURITIES | | 4,000,000 | 4,000,000 | | 1.A FE |
| 03879Y-AJ-6 | ARCLO 2019-FL1 D - CDO/CMBS | C | | J P MORGAN SECURITIES | | 2,003,477 | 2,000,000 | | 2.B FE |
| 03880W-AJ-7 | ARCLO 2020-FL1 D - CDO/CMBS | C | | J P MORGAN SECURITIES | | | 2,000,000 | | 2.A FE |
| 04002R-AG-5 | AREIT 20CRE4 C - CMBS | C | .02/01/2021 | Various | | 1,511,250 | 1,500,000 | | 2. Z |
| 04010L-BA-0 | ARES CAPITAL CORP | | | Various | | | 2,215,000 | 538 | 2.C FE |
| 05364C-BE-1 | AVERY AR2 - CDO | C | | CITIGROUP GLOBAL MARKETS INC. | | 5,000,000 | 5,000,000 | 0 | 1.A FE |
| 05369A-AK-7 | AVIATION CAPITAL GROUP LLC | | 01/12/2021 | CITIGROUP GLOBAL MARKETS INC. | | | | | 2.C FE |
| 05608X-AC-6 | BXMT 20FL3 AS - CD0 | | 01/08/2021 | WELLS FARGO SECURITIES LLC | | | | | 1. Z |
| 05608X-AG-7 | BXMT 20FL3 C - CDO | | 01/08/2021 | WELLS FARGO SECURITIES LLC | | 1,602,500 | | | 1. Z |
| 05684B-AB-3 | BAIN CAPITAL SPECIALTY FINANCE INC | | 03/03/2021 | GOLDMAN | | | | | 2. Z |
| 05875F-AY-3 | BALLY AR2 - CD0 | | 01/08/2021 | J P MORGAN SECURITIES | | 4,000,000 | | | 1.A FE |
| 07133P-AA-7 | BATLN 17 A1 - CD0 | C | 02/01/2021 | . RBC CAPITAL MARKETS | | | | 0 | 1.A FE |
| 08179X-AW-5 | BSP 2RR AR2 - CD0 | C | 02/17/2021 | CITIGROUP GLOBAL MARKETS INC | | | | 0 | 1.A FE |
| 08179X-BA-2 | BSP 2RR A22 - CDO | C | 02/17/2021 | CITIGROUP GLOBAL MARKETS INC | | | | 0 | 1.C FE |
| 097023-DE-2 | BOEING CO | | 02/02/2021 | BANC OF AMERICA/FIXED INCOME | | 4,500,000 | | 0 | 2.C FE |
| 097023-DG-7 | BOEING CO | | 02/02/2021 | BANK OF AMERICA SECURITIES | | | | | 2.C FE |
| 11135F-BK-6 | BROADCOM INC | | 03/26/2021 | Not Available | | | | | 2.0 FE |
| 11135F-BL-4 | | | 03/26/2021 | Not Available | | | | | 2.0 FE |
| 12325J-AH-4 | BUSINESS DEVELOPMENT CORPORATION OF AMERICA | | 03/24/2021 | WELLS FARGO SECURITIES LLC | | | | | 2.0 FE |
| 12327B-AA-4 125523-CM-0 | BJETS 211 A - ABS | | 03/02/2021 03/01/2021 | MORGAN STANLEY & COMPANY CITIGROUP GLOBAL MARKETS INC. | | | | | 1.F FE 2.B FE |
| 125523-CM-0 12563E-AA-1 | CIGNA CORP CIFC 211 A1 - CDO | <u></u> | | CITIGHOUP GLUBAL MARKETS INC | | | | 0 | 2.8 FE |
| 12563L-AQ-0 | CLIF 202 A - BNBS | v | 01/22/2021 | WELLS FARGO SECURITIES LLC | | | | | |
| 12565K-AA-5 | CLIF 202 A - RMBS | | | MITSUBISHI UFJ SECURITIES | | | | 020 | 1.F FE |
| 125740-20-2 | INVESTCORP CREDIT MANAGEMENT BDC INC | | | NATL FINANCIAL SERVICES CORP (NFS) | | | | U | 2. Z |
| 120740-20-2 140501-AB-3 | CAPITAL SOUTHWEST CORP | | | RAYMOND JAMES & ASSOCIATES | | | | | 2. 2 1.G PL |
| 17327C-AM-5 | CITIGROUP INC | | 01/21/2021 | CITIGROUP GLOBAL MARKETS INC. | | | 10.000.000 | | 1.G FE |
| 23802W-AA-9 | COLO 211 A2 - ABS | | 02/24/2021 | Unknown | | 2,999,422 | 3,000,000 | | 1. Z |
| 24422E-VN-6 | JOHN DEERE CAPITAL CORP | | | GOLDMAN SACHS & CO, NY | | | | | 1.F FE |
| 25160P-AF-4 | DEUTSCHE BANK AG (NEW YORK BRANCH) | | | DEUTSCHE BANC SECURITIES INC. | | 1, 133,000 | 1, 133,000 | | 2.A FE |
| 25278X-AR-0 | DIAMONDBACK ENERGY INC | | 03/18/2021 | CREDIT SUISSE SECURITIES (USA) | | 307,946 | 309,000 | 0 | 2.C FE |
| 25278X-AS-8 | DIAMONDBACK ENERGY INC | | 03/18/2021 | J.P. MORGAN SECURITIES INC. | | | .240,000 | 0 | 2.0 FE |
| 26113*-AA-7 | DYAL IV ISSUER B | | | Unknown | | | | | 2. Z |
| 261130-AA-5 | DYAL IV ISSUER A | | | Unknown | | | 1,755,000 | | 2. Z |
| 29002G-AB-7 | ELNW4 IV A - CDO | C | 01/21/2021 | WELLS FARGO ADVISORS LLC | | | 3,000,000 | | 1.A FE |
| 29250N-BD-6 | ENBRIDGE INC | C | 02/16/2021 | DEUTSCHE BANC SECURITIES INC. | | | | | 2.A FE |
| 30070R-AG-7 | XAN 20RSO8 C - CD0 | C | 01/21/2021 | BARCLAYS CAPITAL INC | | 1,001,563 | | | 1.G FE |
| 30212P-BF-1 | EXPEDIA GROUP INC | | 02/26/2021 | Various | | 1,616,169 | | | 2.C FE |
| 36166N-AB-9 | GE CAPITAL FUNDING LLC | | 02/03/2021 | MORGAN STANLEY & CO LLC | | | | | 2.A FE |
| 361841-AQ-2 | GLP CAPITAL LP | | 02/24/2021 | WELLS FARGO SECURITIES LLC | | 1,083,325 | | | 2.C FE |
| 36321P-AD-2 | GALAXY PIPELINE ASSETS BIDCO LTD | C | 02/09/2021 | CITIGROUP GLOBAL MARKETS INC. | | | | 0 | 1.0 FE |
| | | | | | | | | | |

SCHEDULE D - PART 3

Show All Long-Term Bonds and Stock Acquired During the Current Quarter

| | | | SHOW AI | Long-Term Bonds and Stock Acquired During the Current Quarte | | | | | |
|----------------|---|---------------|-------------|--|-----------|-------------|-------------|------------------------------|--------------|
| 1 | 2 | 3 | 4 | 5 | 6 | 7 | 8 | 9 | 10 |
| | | | | | | | - | | NAIC |
| | | | | | | | | | |
| | | | | | | | | | Designation, |
| | | | | | | | | | NAIC |
| | | | | | | | | | |
| | | | | | | | | | Designation |
| | | | | | | | | | Modifier |
| | | | | | | | | | |
| | | | | | | | | | and |
| | | | | | | | | | SVO |
| | | | | | NL STREET | | | Del 1 Contra de la contra de | |
| | | | | | Number of | | | Paid for Accrued | Admini- |
| CUSIP | | | Date | | Shares of | | | Interest and | strative |
| | Description | Foreign | | Name of Vender | | Actual Cost | DerVelue | | |
| Identification | Description | Foreign | Acquired | Name of Vendor | Stock | Actual Cost | Par Value | Dividends | Symbol |
| 376535-AC-4 | GLADSTONE CAPITAL CORP | | | RAYMOND JAMES & ASSOCIATES | | | .417.000 | | 1.G PL |
| 376546-80-0 | GLADSTONE INVESTMENT CORP | | | PERSHING DIV OF DLJ SEC LNDING | | | 647.325 | . 0 | 2. Z |
| 38136F-BG-7 | GLM 18R AR2 - CDO | C | 03/10/2021 | WELLS FARGO ADVISORS LLC | | 6,000,000 | 6,000,000 | | 1.A FE |
| | | · | | | | | | | |
| 38138J-AC-7 | GOLDENTREE LOAN MANAGEMENT US CLO 9, LTD CDO | C | 01/22/2021 | BANK OF AMERICA SECURITIES | | 2,000,000 | | | 1.A FE |
| 38141G-XG-4 | GOLDMAN SACHS GROUP INC | | 01/22/2021 | GOLDMAN SACHS & CO, NY | | | | | 1.G FE |
| 38141G-XX-7 | GOLDMAN SACHS GROUP INC | 1 I | .03/01/2021 | Goldman Sachs & Co. | 1 | 1.000.000 | 1.000.000 | | 1.F FE |
| 42809H-AG-2 | HESS CORP | | | MORGAN STANLEY & COMPANY | Γ | | 500.000 | | 2.C FE |
| | | · ····· · | | | | | | | |
| 44045A-40-9 | HORIZON TECHNOLOGY FINANCE CORP | | 03/23/2021 | STIFEL NICOLAUS & COMPANY | | | | | 2. Z |
| 46090R-AA-2 | INVESTCORP CREDIT MANAGEMENT BDC INC | | 03/24/2021 | . RAYMOND JAMES & ASSOCIATES | | | | | 2. Z |
| 46647P-BW-5 | JPMORGAN CHASE & CO | 1 I | .01/28/2021 | J P MORGAN SECURITIES | 1 | 14.000.000 | 14.000.000 | | 1.F FE |
| 46647P-BZ-8 | JPMORGAN CHASE & CO | | 03/09/2021 | J P MORGAN SECURITIES | | 4,500,000 | 4,500,000 | | 1.F FE |
| | | | | | | | | | |
| 489170-AF-7 | KENVAMETAL INC | 1 h | | Various | | 1,465,703 | 1,463,000 . | | 2.B FE |
| 53946M-AE-7 | LNCR 2018-CRE1 B - CDO/CMBS | . C | | JP MORGAN SECURITIES LLC | | | 1,000,000 | | 1. Z |
| 53946M-AJ-6 | LNCR 2018-CRE1 D - CD0 | C | | MORGAN STANLEY & COMPANY | | | | | 2. Z |
| 55282X-AG-5 | MF1 21FL5 C - CDO | | | Credit Suisse First Boston | | 2,000,000 | 2,000,000 | | 1.G FE |
| 55282X-AJ-9 | MF1 21FL5 D - CD0 | | 03/15/2021 | Credit Suisse First Boston | | 2.002.500 | 2,000,000 | | 2.B FE |
| | | - | | | ····· | | | | |
| 59319W-AE-1 | MF1 2020-FL3 D - CDO/CMBS | | 03/18/2021 | . WELLS FARGO SECURITIES LLC | | 1,655,629 | 1,651,500 | | 2.B FE |
| 610335-AB-7 | MONROE CAPITAL CORP | . I L | | RAYMOND JAMES & ASSOCIATES | | | | 0 | 2.A PL |
| 617446-8\-2 | MORGAN STANLEY | | | MORGAN STANLEY & COMPANY | | 6,000,000 | 6,000,000 | 0 | 1.F FE |
| 62947A-AF-0 | | | | WELLS FARGO SECURITIES LLC | | 1,999,020 | 2,000,000 | | 1.F FE |
| | | | | | | | | V | |
| 62954W-AA-3 | NTT FINANCE CORP | C | 02/24/2021 | MORGAN STANLEY & CO. LLC | | | | 0 | 1.F FE |
| 62954W-AB-1 | NTT FINANCE CORP | C | | MORGAN STANLEY & CO. LLC | | | | 0 | 1.F FE |
| 62954W-AC-9 | NTT FINANCE CORP | С | 02/24/2021 | MORGAN STANLEY & CO. LLC | | 15.000.000 | 15.000.000 | 0 | 1.F FE |
| 652526-70-8 | NEWTEK BUSINESS SERVICES CORP | 0 | | Various | | 1,019,163 | 1.018.775 | | 2.A PL |
| | | | | | | | | 0 | |
| 67103B-30-8 | OFS CAPITAL CORP | | 02/12/2021 | NATL FINANCIAL SERVICES CORP (NFS) | | | | 0 | 2.B PL |
| 67103B-40-7 | OFS CAPITAL CORP | | | NATL FINANCIAL SERVICES CORP (NFS) | | | | 0 | 2.B PL |
| 67103B-50-6 | OFS CAPITAL CORP | | .02/22/2021 | NATL FINANCIAL SERVICES CORP (NFS) | | 228.665 | 235.625 | 0 | 2.B PL |
| 67103B-60-5 | OFS CAPITAL CORP | | 01/26/2021 | NATL FINANCIAL SERVICES CORP (NFS) | | | 18.375 | | 2.B PL |
| | OCT31 31BR AR - CDO | | | WELLS FARGO ADVISORS LLC | | | | | |
| 67575X-AN-1 | | | 01/15/2021 | | | | | | 1.A FE |
| 675920-AJ-1 | OCT30 A1R - CD0 | C | 01/25/2021 | CITIGROUP GLOBAL MARKETS INC. | | 4,000,000 | | | 1.A FE |
| 68389X-CC-7 | ORACLE CORP | | 03/22/2021 | BANK OF AMERICA SECURITIES | | | | 0 | 2.A FE |
| 691543-70-6 | OXFORD LANE CAPITAL CORP | | | NATL FINANCIAL SERVICES CORP (NFS) | | 1,699,622 | 1,744,275 | | 2. Z |
| 69181V-30-5 | OXFORD SQUARE CAPITAL CORP | | 03/19/2021 | NATL FINANCIAL SERVICES COPP (NES) | | | | | 2. Z |
| | | | | | | | | | |
| 694308-JS-7 | PACIFIC GAS AND ELECTRIC CO | | 03/08/2021 | . CREDIT SUISSE SECURITIES (USA) | | | | | 2.C FE |
| 694308-JT-5 | PACIFIC GAS AND ELECTRIC CO | | | . CREDIT SUISSE SECURITIES (USA) | | | | | 2.C FE |
| 70806A-AA-4 | PENNANTPARK FLOATING RATE CAPITAL LTD | | | GOLDMAN | 1 | | 387,000 | 0 | 2. Z |
| 71675B-AA-8 | PETRONAS ENERGY CANADA LTD | С | | BANK OF AMERICA SECURITIES | | | 6,500,000 | 0 | 1.G FE |
| 72650R-BN-1 | PLAINS ALL AMERICAN PIPELINE LP | 1 | 01/28/2021 | CITIGROUP GLOBAL MARKETS INC. | 1 | | 1,000,000 | | 2.0 FE |
| | | | | | | | | | |
| 74368C-BA-1 | PROTECTIVE LIFE GLOBAL FUNDING | | 01/05/2021 | US BANCORP | | | | | 1.E FE |
| 75383H-AA-9 | RPTOR I A - ABS | C | 01/01/2021 | DEUTSCHE BANC ALEX. BROWN INST | | | | | 3.A FE |
| 75620T-AW-8 | RECETTE CLO LTD CDO | 1 | | BANK OF AMERICA SECURITIES | 1 | 3,000,000 | 3,000,000 | 0 | 1.A FE |
| 75884E-AC-6 | REGATTA XVIII LTD CDO | Ic I | | NONURA SECURITIES/FIXED INCOME | 1 | | 3,000,000 | | 1.C FE |
| 78485W-AG-4 | STWD 2019-FL1 C - CDO/CMBS | ····· | | MORGAN STANLEY CO | | | | | 1.G FE |
| | | | | | | | | | |
| 80349A-AD-1 | SARATOGA INVESTMENT CORP | | 03/03/2021 | . RAYMOND JAMES & ASSOCIATES | | | | | 2. Z |
| 83012A-AA-7 | SIXTH STREET SPECIALTY LENDING INC | 1 L | | BANK OF AMERICA SECURITIES | l | | 4,750,000 | 0 | 2.C FE |
| 86275#-AA-1 | STRATEGIC CREDIT OPPORTUNITIES PARTNERS, LLC | 1 1 | | Unknown | 1 | 2,000,000 | 2,000,000 | N | 2. Z |
| 86746E-AA-5 | SUHIL-21A-A - ABS | | | CREDIT SUISSE SECURITIES | Γ | 1.999.977 | 2,000,000 | | 1. Z |
| | | | | | | | | | |
| 87275Q-AE-7 | TRTX 2018-FL2 B - CMBS | | 01/29/2021 | J P MORGAN SECURITIES | | 1,000,576 | | | 1. Z |
| 87276W-AJ-2 | TRTX 21FL4 D - CDO | C | 03/25/2021 | WELLS FARGO SECURITIES LLC | | | | | 2. Z |
| 88315L-AL-2 | TMCL 211 A - RMBS | С | | WELLS FARGO SECURITIES LLC | | | 2.000.000 | 840 | 1.F FE |
| 896442-40-7 | TRINITY CAPITAL INC | | | STIFEL NICOLAUS & COMPANY | Γ | | | | 2.C PL |
| | | · ····· · | | | | | | | |
| 89677Y-A@-9 | TRIPLEPOINT VENTURE GROWTH BDC CORP. | | 03/01/2021 | Unknown | | | | | 2. Z |
| 89680H-AA-0 | TCF 2020-1 A - ABS | | | WELLS FARGO SECURITIES LLC | | 1,958,632 | | | 1.F FE |
| 89680H-AE-2 | TCF 211 A - RMBS | . I I | | Unknown | 1 | | 3.000.000 | | 1.F FE |
| 90352W-AD-6 | STEAM 211 A - RMBS | | | CREDIT SUISSE SECURITIES | | 1,999,953 | | | 1.F FE |
| 90931G-AA-7 | UNITED AIRLINES PASS THROUGH TRUST 2020-1 - ABS | | | MORGAN STANLEY & COMPANY | | | 487.913 | | 1.G FE |
| | UNITED ATRLINES MASS TRAUGHT THUST 2020-1 - ABS | | | | | | | | |
| 90932V-AA-3 | UNITED AIRLINES PASS THROUGH TRUST 2020-1 - ABS | | 01/25/2021 | . Goldman Sachs & Co. | | | | 0 | 2.C FE |
| | | - | - | | | | | | |

SCHEDULE D - PART 3

Show All Long-Term Bonds and Stock Acquired During the Current Quarter

| | | | ong-Term Bonds and Stock Acquired During the Current Quarter | 1 | | | | |
|---|---------|------------|--|-----------|---------------|---------------|------------------|------------------|
| 1 2 | 3 | 4 | 5 | 6 | 7 | 8 | 9 | 10 |
| | | | | | | | | NAIC |
| | | | | | | | | Designation, |
| | | | | | | | | NAIC |
| | | | | | | | | Designation |
| | | | | | | | | Modifier |
| | | | | | | | | and |
| | | | | | | | | SVO |
| | | | | Number of | | | Paid for Accrued | Admini- |
| CUSIP | | Date | | Shares of | | | Interest and | strative |
| Identification Description | Foreign | Acquired | Name of Vendor | Stock | Actual Cost | Par Value | Dividends | Symbol |
| 90933H-AA-3 UNITED AIRLINES CLASS B PASS THROUGH CERTIFICATES | | 01/14/2021 | BARCLAYS CAPITAL INC FIXED INC | | 1,818,164 | 1,857,639 | | 3.A FE |
| 91832Y-AJ-7 VMC 2018-FL2 D - CD0/CMBS | | | WELLS FARGO SECURITIES LLC | | 1,469,825 | | | 2. Z |
| 91834P-AG-0 VMC 2019-FL3 C - CD0/CMBS | | | BANC OF AMERICA/FIXED INCOME | | 1, 126, 152 | 1, 145, 249 | | 1. Z |
| 92343V-EP-5 | | | RBC CAPITAL MARKETS, LLC | | | | | 2.A FE 2.A FE |
| 92343V-GH-1 | | | J.P. MORGAN SECURITIES INC. | | 1.880.909 | 1.890.000 | U | 2.A FE |
| 3899999. Subtotal - Bonds - Industrial and Miscellaneous (Unaffiliated) | | | | | 264.605.784 | 263, 932, 314 | 139.153 | |
| 8399997. Total - Bonds - Part 3 | | | | | 392, 161, 013 | 392.037.314 | 169,014 | XXX |
| 8399998. Total - Bonds - Part 5 | | | | | XXX | XXX | XXX | XXX |
| 8399999. Total - Bonds | | | | | 392,161,013 | 392,037,314 | 169.014 | |
| 8999997. Total - Preferred Stocks - Part 3 | | | | | 0 | XXX | 0 | XXX |
| 8999998. Total - Preferred Stocks - Part 5 | | | | | XXX | XXX | XXX | XXX |
| 8999999. Total - Preferred Stocks | | | | | 0 | XXX | 0 | XXX |
| 31336#-10-6 | | 03/02/2021 | Unknown | | | | 0 | |
| 9199999. Subtotal - Common Stocks - Industrial and Miscellaneous (Unaffiliated) Other | | | | | 984, 100 | XXX | 0 | XXX |
| 9799997. Total - Common Stocks - Part 3 | | | | | 984, 100 | XXX | 0 | XXX |
| 9799998. Total - Common Stocks - Part 5 | | | | | XXX | XXX | XXX | XXX |
| 9799999. Total - Common Stocks | | | | | 984, 100 | XXX | 0 | XXX |
| 9899999. Total - Preferred and Common Stocks | | | | | 984, 100 | XXX | 0 | XXX |
| 9999999 - Totals | | | | | 393, 145, 113 | XXX | 169,014 | XXX |

SCHEDULE D - PART 4

| | | | | | | ing renni be | | | | | Disposed | of During the Current | Quartor | | | | | | | |
|--------------|--|------|------------|---------------------------|-----------|---------------|-------------|-------------|-------------|------------|-------------|--------------------------|-----------|----------------------|-----------|-----------|-------------------------|-----------|--------------|---------------------------------------|
| 1 | 2 | 3 | 4 | 5 | 6 | 7 | 8 | 9 | 10 | C | hange In Ro | ok/Adjusted Carrying Val | lue | 16 | 17 | 18 | 19 | 20 | 21 | 22 |
| ' | 2 | Ŭ | - | 5 | 0 | ' | 0 | 5 | 10 | | | | | 10 | | 10 | 15 | 20 | 21 | |
| | | | | | | | | | | 11 | 12 | 13 14 | 15 | | | | | | | NAIC |
| | | | | | | | | | | | | | | | | | | | | Desig- |
| | | | | | | | | | | | | | | | | | | | | 0 |
| | | | | | | | | | | | | | | | | | | | | nation, |
| | | | | | | | | | | | | | | | | | | | | NAIC |
| | | | | | | | | | | | | | | | | | | | | |
| | | | | | | | | | | | | Total | Total | | | | | | | Desig- |
| | | | | | | | | | | | | | | | | | | Bond | | nation |
| | | | | | | | | | | | | Current Change in | Foreign | | | | | DUIIU | | |
| | | | | | | | | | | | | Year's Book/ | Exchange | Book/ | | | | Interest/ | | Modifier |
| | | | | | | | | | Drier Veer | | O | | | | Foreign | | | | Ctotod | |
| | | | | | | | | | Prior Year | | Current | Other Than Adjusted | Change in | Adjusted | Foreign | | | Stock | Stated | and |
| | | | | | | | | | Book/ | Unrealized | Year's | Temporary Carrying | Book | Carrying | Exchange | Realized | | Dividends | Con- | SVO |
| 011010 | | | | | | | | | | | | | | | | | T () O (| | | |
| CUSIP | | | | | Number of | | | | Adjusted | Valuation | (Amor- | Impairment Value | /Adjusted | Value at | Gain | Gain | Total Gain | Received | tractual | Admini- |
| Ident- | | For- | Disposal | Name | Shares of | Consid- | | Actual | | | | | | Disposal | (Loss) on | (Loss) on | (Loss) on | During | Maturity | strative |
| iuent- | | | | | | | | Actual | Carrying | Increase/ | tization)/ | Recog- (11 + 12 - | Carrying | | (Loss) on | · / | · · · · | 0 | , | Suduve |
| ification | Description | eign | Date | of Purchaser | Stock | eration | Par Value | Cost | Value | (Decrease) | Accretion | nized 13) | Value | Date | Disposal | Disposal | Disposal | Year | Date | Symbol |
| | | | | | | | | | | (200.0000) | | | 10.00 | | | | | | | 4.4 |
| | G2 MA6819 - RMBS | | 03/01/2021 | Paydown | | | | | | 0 | (18,441) | | 0 | | 0 | 0 | 0 | 1,485 | 08/20/2050 | I.A |
| 36179V-TV-2 | G2 MA6864 - RMBS | | 03/01/2021 | Paydown | | | | | | 0 | (2,522) | | 0 | | 0 | 0 | 0 | | 09/20/2050 | |
| | GNR 2018-068 A - CMBS | | 03/01/2021 | Pavdown | | | 2.286.037 | 2.241.617 | 2.260.949 | 0 | | | 0 | 2.286.037 | 0 | 0 | 0 | | | 1 4 |
| | | | | | | | | | | 0 | | | 0 | | 0 | 4 000 | 4 000 | | | |
| | UNITED STATES TREASURY | | 03/31/2021 | Various | | 7 , 708 , 438 | 7,700,000 | 7,705,791 | 7,704,160 | 0 | (714) | | 0 | 7,703,446 | 0 | | | 5,875 | 04/30/2022 | |
| 912828-ZX-1 | UNITED STATES TREASURY | | 02/24/2021 | Various | | | | | | 0 | | | 0 | | 0 | | | 4,921 | 06/30/2022 | 1.A |
| 912828-77-9 | UNITED STATES TREASURY | | 01/29/2021 | J P MORGAN SECURITIES | | 10,994,414 | | 10,979,375 | 10,982,544 | 0 | | | 0 | 10,983,127 | 0 | | | | 07/15/2023 | 1.A |
| | | | | JP Morgan Securities | | | | | | ſ | | [| | | [| | | | | · · · · · · · · · · · · · · · · · · · |
| | | l | | | 1 | | | | | 1 | 1 | | | | 1 | | | | | 1 |
| 91282C-AP-6 | UNITED STATES TREASURY | | 03/23/2021 | Inc | | 4,986,914 | | | | 0 | | | 0 | 4,992,031 | 0 | (5,117) | (5, 117) | 2,747 | 10/15/2023 | |
| | UNITED STATES TREASURY | | 01/06/2021 | GOLDMAN SACHS & CO, NY | | 2,793,188 | | 2,803,477 | 2,803,843 | ٥ | 62 | 0 62 | ٥ | 2,803,905 | ٥ | (10,717) | (10,717) | | | 1 A |
| | | | | | | | | | | 0 | | | 0 | | | | | | | |
| 91282C-AV-3 | UNITED STATES TREASURY | | 02/22/2021 | Various | | | | | 0 | 0 | 237 | 0 | 0 | | 0 | (113,387) | (113,387) | | 11/15/2030 | 1.A |
| | | | | WELLS FARGO ADVISORS LLC | | | | | | 1 | 1 | 1 | | | 1 | 1 | | | | |
| 91282C_4V_7 | UNITED STATES TREASURY | l | 01/06/2021 | | 1 | 2,993,421 | | | 3,002,082 | n | 18 | | 0 | | n | (8,679) | (8,679) | | | 1 4 |
| | | | | | | | | | | 0 | | | 0 | | 0 | | | | | |
| | UNITED STATES TREASURY | | 01/06/2021 | J P MORGAN SECURITIES | | 9,589,125 | | 9,594,375 | 9,594,451 | 0 | | | 0 | 9,594,469 | 0 | (5,344) | (5,344) | 3,758 | 11/30/2025 | 1.A |
| | UNITED STATES TREASURY | | 03/01/2021 | Various | | | | | | 0 | 1.719 | 0 1.719 | 0 | | 0 | (40,679) | (40,679) | | | 1.A |
| | | | | WELLS FARGO ADVISORS LLC | | ,. ,. | , , , | | | | , , | | | ,, | | , , | , , | , | | |
| | | | | WELES I ANGU ADVISONS EEG | | | | | - | | | | | | | | | | | |
| 91282C-BC-4 | UNITED STATES TREASURY | | 01/29/2021 | | | 2,494,727 | 2,500,000 | 2,484,668 | Ø | 0 | 160 | | 0 | 2,484,828 | 0 | 9,898 | 9,898 | | 12/31/2025 | 1.A |
| | | | | CITIGROUP GLOBAL MARKETS | | | | | | | | | | | | | | | | |
| 012920_84_2 | UNITED STATES TREASURY | | 02/24/2021 | INC. | | 3, 380, 991 | 3,420,000 | | ٥ | 0 | | | 0 | 3,383,816 | 0 | (2,825) | (2,825) | | 01/31/2026 | 1 / |
| | UNTILD STATES THEADONT | | | | | | | | y | 0 | | | 0 | | 0 | (2,023) | (2,023) | | | |
| | | | | JP Morgan Securities | | | | | | | | | | | | | | | | |
| 91282C-BM-2 | UNITED STATES TREASURY | | 03/19/2021 | Inc. | | 6,614,412 | | 6,616,230 | 0 | 0 | 517 | | 0 | 6,616,748 | 0 | (2,336) | (2,336) | | 02/15/2024 | 1.A |
| | | | | DEUTSCHE BANK | | | | | | | | | | | | | | | | |
| | | | | | | | | | - | | | | | | | | | | | |
| 91282C-BQ-3 | UNITED STATES TREASURY | | 03/19/2021 | SECURITIES, INC | | 3,710,011 | 3,780,000 | | 0 | 0 | | | 0 | 3,716,071 | 0 | (6,060) | (6,060) | 1, 181 | 02/28/2026 | 1.A |
| 0500000 | Subtotal - Bonds - U.S. Governments | | | | | 135,692,277 | 136,242,814 | 135,805,454 | 106.725.143 | 0 | 8,817 | 0 8.817 | 0 | 135,839,334 | 0 | (147,057) | (147.057) | 71.324 | XXX | XXX |
| | | | 04/40/0004 | | | | | | | 0 | | | • | | | | | | | |
| 30314D-AG-4 | FREMF 2019-K96 C - CMBS | | 01/19/2021 | Adjustment | | 1,086,484 | 1,000,000 | 1,045,000 | 1,044,082 | 0 | (225) | | 0 | 1,043,857 | 0 | | | 5,292 | 08/25/2056 | 1.A |
| 3100000 | Subtotal - Bonds - U.S. Special Reven | 1165 | | | | 1,086,484 | 1.000.000 | 1,045,000 | 1.044.082 | 0 | (225) | 0 (225) | 0 | 1.043.857 | 0 | 42.628 | 42,628 | 5,292 | XXX | XXX |
| J133333. C | Sublotal - Donus - 0.5. Special Reven | ues | 1 | | 1 | 1,000,404 | 1,000,000 | 1,045,000 | 1,044,002 | 0 | (223) | 0 (223) | 0 | 1,043,037 | 0 | 42,020 | 42,020 | J, 292 | 7000 | ~~~~ |
| 1 | | 1 | | JP Morgan Securities | 1 | 1 | | | | 1 | 1 | | | | 1 | 1 | | | | |
| 02079K-AD-9 | ALPHABET INC | | 02/23/2021 | Inc | | 6,617,380 | 7,000,000 | | | 0 | | 0 | 0 | | 0 | (364,453) | (364,453) | | 08/15/2030 | 1.C FE |
| | | | | MILLENNIUM ADVISORS, LLC | | | , , | | | | | | | , | | | | , | | |
| | | | | WILLENWIOW ADVISONS, LLC | | 005 005 | 050 000 | 007 707 | 004 505 | | (000) | | | 004 005 | | | a | | 05 (00 (0000 | 0.0.55 |
| | ALTRIA GROUP INC | | 01/14/2021 | | | | 650,000 | | | 0 | (239) | | 0 | | 0 | | | 4, 101 | | |
| 02209S-BB-8 | ALTRIA GROUP INC | | 02/10/2021 | Call @ 100.00 | | 4,221,910 | | | | 0 | (439) | | 0 | | 0 | (10,223) | (10,223) | | 02/14/2024 | |
| | | | 1 | MILLENNIUM ADVISORS, LLC | | | | | | | , | | | ·····, , | | ,, | ,, | , | | |
| 000000 011 5 | | l | 00/00/0001 | MILLING ADVISONS, LLC | 1 | 400,000 | 470.000 | 470.007 | 470.000 | _ | | | | 470.000 | _ | 0.077 | 0.057 | 4 6 4 6 | 05 (00 (0005 | |
| 02209S-BH-5 | | | 02/26/2021 | | | | | | | 0 | 2 | | 0 | | 0 | | 8,057 | 1,310 | 05/06/2025 | 2.B FE |
| 023772-AB-2 | AMERICAN AIRLINES 2013-1 PASS THROUGH TR | | 01/29/2021 | Various | | | 1,089,482 | | | 0 | 2,619 | | 0 | | 0 | 64,660 | 64,660 | | 01/15/2027 | 3.B FE |
| 1 | | | | SUNTRUST ROBINSON | | | | | | 1 | 1 | | | | 1 | 1 | | | | |
| 020274 44 0 | AMEDICAN TOWED CODD | | 02/02/0004 | | | 0.005.000 | 2 000 000 | 0 047 000 | 0 040 000 | _ | (7 404) | 0 (7.404) | _ | 0 044 400 | _ | E4 014 | E4 044 | 00.004 | 10/15/0000 | 2055 |
| 03027X-AK-6 | | | 03/02/2021 | HUMPHREY INC | | 3,295,380 | 3,000,000 | | 3,248,600 | 0 | (7,431) | | 0 | | 0 | 54,211 | 54,211 | | | |
| 038222-AN-5 | APPLIED MATERIALS INC | | 01/19/2021 | . GOLDMAN SACHS & CO, NY | | | | | | 0 | | | 0 | | 0 | | 80,345 | | 06/01/2030 | 1.G FE |
| | | l | | WELLS FARGO SECURITIES | 1 | 1 | | | | 1 | 1 | | | | 1 | 1 | | | | |
| 03870V_AC_2 | ARCLO 2019-FL1 C - CDO/CMBS | c | | LLC | 1 | | | | | ^ | | 0 | ^ | | ^ | | | | | 1.F FE |
| | ANULU 2013-FLI 6 - 000/0/003 | v | | | | | | | | 0 | | | 0 | | 0 | | | | | |
| 1 | | l | | JP MORGAN SECURITIES LLC | 1 | 1 | | | | 1 | 1 | | | | 1 | 1 | | | | |
| 03880W-AC-2 | ARCLO 2020-FL1 AS - CDO/CMBS | С | 03/10/2021 | 1 | | 1,300,406 | | | | 0 | 0 | 0 0 | 0 | 1,300,000 | 0 | | | | 02/15/2035 | 1.A FE |
| | | J | | WELLS FARGO SECURITIES | | | | | | | | | | | | | | | | |
| | | | | | 1 | | | | | | | | | | | | | | | |
| | ARCL0 2020-FL1 D - CD0 | C | 01/21/2021 | LLC | | 1,000,000 | 1,000,000 | 1,001,875 | 1,000,613 | 0 | (26) | | 0 | 1,000,587 | 0 | (587) | (587) | 2,962 | 02/15/2035 | 2.A FE |
| 04002R-AE-0 | AREIT 20CRE4 B - CMBS | C | 03/17/2021 | Various | l | 1,235,500 | 1,200,000 | 1, 169, 784 | 1, 176, 873 | | 2,226 | | 0 | 1, 179, 098 | | | | | 04/17/2037 | |
| | AREIT 20CRE4 C - CMBS | C | 03/17/2021 | | | 1,515,625 | 1,500,000 | 1,511,250 | | <u>ہ</u> | (3,632) | | ۵. ۱ | 1,507,618 | <u>ہ</u> | | 8.007 | | 04/17/2037 | |
| 04002H-A0-5 | ANLII 200NE4 0 - 0MD0 | v | | Various | | 1,010,025 | | | 0 | 0 | (3,032) | (3,632) | 0 | | 0 | | 8,00/ | | | |
| | | l | | WELLS FARGO SECURITIES | 1 | 1 | | | | 1 | 1 | | | | 1 | 1 | | | | |
| 05369A-AK-7 | AVIATION CAPITAL GROUP LLC | | 03/03/2021 | LLC | L | | | | 0 | 0 | | | 0 | | | (6,803) | (6,803) | | .01/30/2026 | 2.C FE |
| | BX 19XL E - CMBS | | 03/15/2021 | Paydown | | | | | | ۵ ۱ | 3 | 0 5 | 0 | | 0 | n | | | | |
| 000004-AM-2 | DA IJAL L - UNDO | | | | | | | | | 0 | | » | | | | | | 04 | | |
| 1 | | l | | WELLS FARGO SECURITIES | 1 | 1 | | | | 1 | 1 | | | | 1 | 1 | | | | |
| 05608X-AC-6 | BXMT 20FL3 AS - CDO/CMBS | | 03/10/2021 | LLC | | | | | Q | 0 | 0 | | 0 | | 0 | | | 1,777 | 11/17/2037 | |
| 1 | | | | MORGAN STANLEY & COMPANY | | | | | | | | | | | | | | | | |
| 050040 40 0 | | | 00/04/0001 | MOTORIA OTAMELT & OUWFANT | | 454,000 | 450.000 | 454 740 | • | _ | | | _ | 454 740 | _ | | | ~ | 00 /40 /0000 | |
| UOD048-AB-3 | BAIN CAPITAL SPECIALTY FINANCE INC | | 03/04/2021 | | | | | | Ø | 0 | 0 | 0 | 0 | | 0 | | | ۵ | 03/10/2026 | |
| | | | | J.P. MORGAN SECURITIES | | | | | | 1 | 1 | 1 | | | 1 | 1 | | | | |
| 06051G H-3 | BANK OF AMERICA CORP | l | 03/19/2021 | INC. | 1 | 1.002.330 | | 1,000,000 | 1.000.000 | 0 | ٥ | 0 0 | Λ | 1,000,000 | 0 | | | 3.420 | | 1 F FF |
| | | | | | | | | | | 0 | (0.000) | 0 (3.602) | 0 | | 0 | | | | | |
| UX ID1N-AN-7 | BMARK 2020-B16 XD - CMBS | | 02/03/2021 | Bank of America | | | 0 | | | 0 | (3,602) | | 0 | | 0 | | | | 02/18/2053 | 2.C FE |
| | | | | | | | | | | | | | | | | | | | | |

SCHEDULE D - PART 4

| - | | | | | ing ronn be | | | | | Biopocoa o | i Bainig a | | | | | | | | | |
|---------------|---|---------------|-----------------------------|-----------|-------------|-----------|-----------|------------|------------|--------------|------------|-------------|-----------|-----------|------------|------------|-------------------------|-----------|--------------|----------|
| 1 | 2 | 3 4 | 5 | 6 | 7 | 8 | 9 | 10 | C | hange In Boo | k/Adjusted | Carrying Va | lue | 16 | 17 | 18 | 19 | 20 | 21 | 22 |
| | - | ů i | Ũ | v | | Ŭ | Ŭ | 10 | | | | | | 10 | | 10 | 10 | 20 | | |
| | | | | | | | | | 11 | 12 | 13 | 14 | 15 | | | | | | | NAIC |
| | | | | | | | | | | | | | | | | | | | | Desig- |
| | | | | | | | | | | | | | | | | | | | | Desig- |
| | | | | | | | | | | | | | | | | | | | | nation, |
| | | | | | | | | | | | | | | | | | | | | |
| | | | | | | | | | | | | | | | | | | | | NAIC |
| | | | | | | | | | | | | Total | Total | | | | | | | Deela |
| | | | | | | | | | | | | Total | Total | | | | | | | Desig- |
| | | | | | | | | | | | Current | Change in | Foreign | | | | | Bond | | nation |
| | | | | | | | | | | | | | | | | | | | | |
| | | | | | | | | | | | Year's | Book/ | Exchange | Book/ | | | | Interest/ | | Modifier |
| | | | | | | | | Prior Year | | Current | Other Ther | | | Adjusted | Earoian | | | Stock | Stated | and |
| | | | | | | | | FIIUI Teal | | Current | Other Thar | n Adjusted | Change in | Adjusted | Foreign | | | | Sidleu | |
| | | | | | | | | Book/ | Unrealized | Year's | Temporary | / Carrying | Book | Carrying | Exchange | Realized | | Dividends | Con- | SVO |
| 011010 | | | | | | | | | | | | | | | | | T () O (| | | |
| CUSIP | | | | Number of | | | | Adjusted | Valuation | (Amor- | Impairment | t Value | /Adjusted | Value at | Gain | Gain | Total Gain | Received | tractual | Admini- |
| Idont | | For Disposel | Nomo | Shares of | Conoid | | Actual | Corning | | • | | | | Dianaaal | (1 000) 00 | (1 000) 00 | (1 000) 00 | During | Maturity | atrativa |
| Ident- | | For- Disposal | Name | Shales of | Consid- | | Actual | Carrying | Increase/ | tization)/ | Recog- | (11 + 12 - | Carrying | Disposal | (Loss) on | (Loss) on | (Loss) on | During | | strative |
| ification | Description | eign Date | of Purchaser | Stock | eration | Par Value | Cost | Value | (Decrease) | Accretion | nized | 13) | Value | Date | Disposal | Disposal | Disposal | Year | Date | Symbol |
| | | | | Otook | | | | | (Decrease) | | mzcu | / | Value | | Diopodui | Diopodui | Diopodui | | | |
| 09228Y-AB-8 | BBIRD 2016-1 A - ABS | C | . Paydown | | | | | | 0 | (243) | 0 | (243) | 0 | | 0 | 0 | 0 | | 12/16/2041 | . 1.F FE |
| | | | WELLS FARGO SECURITIES | | | | | | | | | | | | | | | | | |
| 100710 11/ 0 | P00701 010 00 | 00/10/0001 | | | 0 705 075 | 0 500 000 | 0 107 050 | 0 100 000 | | | | | | 0 100 100 | | 007 575 | 007 575 | 10.000 | 00 /04 /0007 | 1.0.55 |
| 100/43-AK-9 | BOSTON GAS CO | | LLC | | 2,765,975 | 2,500,000 | | 2,498,368 | 0 | | 0 | | 0 | 2,498,400 | 0 | | | | 08/01/2027 | . 1.G FE |
| | | | WELLS FARGO ADVISORS LLC | | | | | | | | | | | | | | | | | |
| 101107 04 4 | DODTON COLENTIELO CODD | 00/10/0001 | | | 2 702 505 | 2 500 000 | 0 404 705 | 2 405 000 | 0 | 50 | 0 | | 0 | 0 405 145 | 0 | 000 450 | 000 450 | 10,000 | 00/04/0000 | 0.0.55 |
| | BOSTON SCIENTIFIC CORP | | | | 3,703,595 | | | | 0 | | 0 | | 0 | | 0 | | | | 06/01/2030 | . 2.B FE |
| 110122-CM-8 | BRISTOL-MYERS SQUIBB CO | | . Call @ 100.00 | | | | 2,526,160 | | 0 | | 0 | | 0 | | 0 | 6,541 | 6,541 | | 07/26/2024 | . 1.F FE |
| | BRISTOL-MYERS SQUIBB CO | 03/09/2021 | Call @ 100.00 | | 122,365 | 116.000 | | 116,468 | 0 | (69) | 0 | (69) | 0 | 116.399 | ٥ | (399) | (399) | 3,949 | 02/20/2023 | 1.F FE |
| | | | | | | | | | | | | | | | ······ | | | | | |
| | BRISTOL-MYERS SQUIBB CO | | . Call @ 100.00 | | 3, 839, 150 | 3,500,000 | | 3,657,276 | | (7, 154) | 0 | (7, 154) | 0 | | 0 | (150,122) | (150,122) | | 05/15/2024 | . 1.F FE |
| 11043X-AA-1 | IAGLN 2019-1 AA - ABS | | Paydown | | | | | | 0 | 0 | 0 | 0 | 0 | | 0 | 0 | 0 | 625 | 06/15/2034 | 1.F FE |
| | | | | | | | | | ^ | | | | ^ | | ۰. ۱ | 107 000 | | | | |
| 11135F-AZ-4 | BROADCOM INC | | . Not Available | | | | | | 0 | | 0 | (437) | 0 | | 0 | | | | 04/15/2026 | 2.C FE |
| 11135F-BB-6 | BROADCOM INC | | Not Available | | | | | 164,806 | 0 | 9 | 0 | 9 | 0 | 164.815 | 0 | | | 1,964 | | 2.C FE |
| 11135F-BC-4 | BROADCOM INC | .03/26/2021 | Not Available | | | | | | 0 | 4 | ٥. | 4 | 0 | | ٥ | | | .15.886 | .04/15/2025 | 2.C FE |
| | | | | | | | | | | | 0 | | | | | | | | | |
| 12531Y-AP-3 | CFCRE 2016-C4 AHR - CMBS | | Paydown | | 4,700 | 4,700 | 4,727 | | 0 | (13) | 0 | (13) | 0 | 4,700 | 0 | 0 | 0 | | 05/10/2058 | . 1.D FM |
| | | | RBC CAPITAL MARKETS, LLC | | | | | | | | | | | | | | | | | |
| 105500 111 0 | 0.000 0000 | 04/00/0004 | TIDO ONI TINE MATINETO, LEO | | 500.000 | 500.000 | 554 400 | F 10 000 | | ((00) | | (100) | | 540,400 | | 10 554 | 10 554 | | 10 /15 /0000 | 0 D 55 |
| 125523-AH-3 | CIGNA COHP | | | | | | | | 0 | (492) | 0 | (492) | 0 | | 0 | | | 6,441 | 10/15/2028 | . 2.B FE |
| 12563L - AN-7 | CLIF 2020-1 A - ABS | | Pavdown | | | | | | 0 | | 0 | 6 | 0 | | 0 | 0 | 0 | | . 09/18/2045 | 1 F FF |
| | CLIF 202 A - RMBS | | , | | | | | | 0 | | | | | | | | | | | |
| | | | . Paydown | | | | | Q | 0 | (321) | 0 | (321) | 0 | | 0 | 0 | 0 | | 09/18/2045 | |
| 12563L-AS-6 | CLIF 203 A - ABS | | Paydown | | | | | | 0 | | 0 | | 0 | | 0 | 0 | 0 | | 10/18/2045 | 1.F FE |
| | | | NATL FINANCIAL SERVICES | | , | , | , | | | | | | | , , | | | | | | |
| | | | | | | | | | | | | | | | | | | | | |
| 125740-20-2 | INVESTCORP CREDIT MANAGEMENT BDC INC | | CORP (NFS) | | | | | Q | 0 | (1) | 0 | (1) | 0 | | 0 | 4 | 4 | Ω | 07/01/2023 | |
| 126650_CY_6 | CVS HEALTH CORP | | . Goldman Sachs & Co | | | | | | 0 | (2) | 0 | (2) | 0 | | 0 | | | | 03/25/2028 | 2.B FE |
| | | | | | | | | | 0 | (2) | 0 | (2) | 0 | | 0 | | | | | |
| 126650-DH-0 | CVS HEALTH CORP | | . Goldman Sachs & Co | | | | | | 0 | 4 | 0 | 4 | 0 | | 0 | | | | 04/01/2027 | . 2.B FE |
| | | | WELLS FARGO SECURITIES | | | | | | | | | | | | | | | | | |
| 100050 011 0 | | 00/00/0004 | | | 007 007 | 000,000 | 000 007 | 000.004 | | | 0 | | | 000.000 | 0 | 0.404 | 0 404 | 5 044 | 00/04/0007 | 0 D FF |
| | CVS HEALTH CORP | | LLC | | | | | | 0 | | 0 | | 0 | | 0 | | 3,461 | 5,041 | | . 2.B FE |
| 140501-AB-3 | CAPITAL SOUTHWEST CORP | | Various | | | | | 0 | 0 | (51) | 0 | (51) | 0 | | 0 | | | 3.048 | 01/31/2026 | |
| | CLAST 171 A - ABS | | Pavdown | | 137,259 | 107,314 | | 107.314 | 0 | 0 | 0 | 0 | 0 | 107.314 | 0 | | | 1,219 | | 2.B FE |
| | | | | | | | | | 0 | | 0 | | 0 | | 0 | | | | | |
| 14856C-AA-7 | CLAST 2018-1 A - ABS | | Paydown | | | | | | 0 | | 0 | | 0 | | 0 | 0 | 0 | | 06/15/2043 | . 1.F FE |
| 161175_BB_0 | CHARTER COMMUNICATIONS OPERATING LLC | | Goldman Sachs & Co | | 1,597,231 | 1,520,000 | 1,591,965 | 1,557,337 | 0 | (2,225) | 0 | (2,225) | 0 | 1,555,112 | 0 | | | | 07/23/2022 | 2.C FE |
| | | | | | | | | | | | | (2,223) | | | | | | | | . 2.012 |
| | | | BMO CAPITAL MARKETS CORP | | | | | | | | | | | | | | | | | |
| 172967-MR-9 | CITIGROUP INC | | 1 | | 2.041.420 | | | 2.000.000 | | 0 | 0 | | 0 | 2,000,000 | | | | | 05/15/2024 | 1.G FE |
| | | | MORGAN STANLEY & COMPANY | | | | | | | | | | | | | | | | | |
| | | | MUTICAN STANLET & COMPANY | | - | | | | 1 | | | 1 | 1 | | 1 | | | | | |
| 191216-CR-9 | COCA-COLA CO | | | | 5, 131,710 | 4,500,000 | 4,499,145 | 4,499,230 | 0 | | 0 | 6 | 0 | 4,499,236 | 0 | 632,474 | | | 03/25/2027 | . 1.E FE |
| 193051-AA-7 | COLD 2020-ICE5 A - CMBS | | Paydown | | | | | | 0 | 0 | 0 | 0 | 0 | | 0 | | | | | . 1.D FM |
| | | | | | | | | | | | | | | | | | | | | |
| | CONTINENTAL WIND LLC | | . Paydown | | | | | | 0 | | 0 | 16 | 0 | | 0 | 0 | 0 | 4,511 | 02/28/2033 | . 2.B FE |
| 22160K-AP-0 | COSTCO WHOLESALE CORP | 02/23/2021 | Various | | 4.736.288 | 4,750,000 | 4.741.688 | 4.742.228 | | 75 | | | 0 | 4.742.302 | 0 | (6.015) | (6.015) | 22.311 | 04/20/2030 | 1.E FE |
| | | | | | | | | | ^ | (734) | o | | ^ | | | | | | | |
| 228227-BD-5 | CROWN CASTLE INTERNATIONAL CORP | | . Loop Capital Markets | | | | | | 0 | | 0 | (734) | ·····0 | 415,770 | 0 | | | | | |
| 22822V-AB-7 | CROWN CASTLE INTERNATIONAL CORP | | Jane Street | | | | | | 0 | (51) | 0 | (51) | 0 | | 0 | | | | 02/15/2026 | . 2.C FE |
| | | | WELLS FARGO SECURITIES | | , <u> </u> | 1 | | | | | | | | | | | , | | | |
| 000001/ 15 5 | | 00/00/0000 | | | 0 004 4 | 0.000.000 | 0.040 | 0.040 | I . | | | | | | | 000 / | 000 477 | | 00/15/0005 | 0.0.55 |
| 22822V-AC-5 | CROWN CASTLE INTERNATIONAL CORP | | . LLC | | 3,234,370 | 2,900,000 | 2,810,854 | 2,843,554 | 0 | | 0 | 1,409 | 0 | | 0 | | | | 06/15/2026 | . 2.C FE |
| | | | U.S. BANCORP | | | | 1 | 1 | 1 | 1 | | 1 | 1 | | 1 | 1 | | | | 1 |
| 0000011 10 0 | ODOWNL CARTLE INTERNATIONAL CORP. | 00 (00 (000) | | | 440.410 | 440.000 | 400.040 | 400.004 | | | • | | _ | 400.050 | | 0 700 | 0 700 | 4 400 | 00/04/0001 | 0.0.55 |
| 22822V-AG-6 | CROWN CASTLE INTERNATIONAL CORP | | . INVESTMENTS, INC | | 119,118 | | | | ·····0 | | 0 | | j0 | | 0 | 9,768 | 9,768 | 1,496 | 09/01/2024 | . 2.0 FE |
| | | | U.S. BANCORP | | | | 1 | 1 | 1 | 1 | | 1 | 1 | | 1 | 1 | | | | 1 |
| 000001/ 11/ 7 | CROWN CASTLE INTERNATIONAL CORP | 02/02/2021 | INVESTMENTS, INC. | | 197.797 | 175 000 | 107 450 | 169.007 | 0 | 66 | 0 | 66 | 0 | 169.073 | 0 | 00 704 | 28.724 | 3,122 | 00/15/0000 | 0.0.55 |
| | CHUNIN CASILE INTERNATIONAL COMP | | | | | | | | | | 0 | | 0 | | | | | | 02/15/2028 | . 2.0 FE |
| | | | JANE STREET EXECUTION | | | | | | | | | | | | | | | | | |
| 222221_17 0 | DTE ENERGY CO | | SERVICES LLC | | 1, 126, 850 | 1,000,000 | | | <u>م</u> | 43 | 0 | 43 | 0 | | <u>م</u> | | | | 03/15/2027 | 2.B FE |
| | | | | | | | | | ······ | | 0 | | ·····.0 | | 0 | | | | | |
| 24422E-VN-6 | JOHN DEERE CAPITAL CORP | | . Various | | 9,997,350 | | | D | 0 | | 0 | | 0 | | 0 | | 4,408 | 1,000 | 01/17/2024 | . 1.F FE |
| | DUKE ENERGY CORP | | Jane Street | | 2,162,840 | 2,000,000 | 1,909,630 | 1,927,854 | 0 | | n | | 0 | 1,928,077 | 0 | | | .18,697 | | 2.A FE |
| | | | | | | | | | | | 0 | | 0 | | 0 | | | | | |
| 26827E-AA-3 | ECAF I A1 - ABS | D | . Paydown | | | | | | 0 | | 0 | | 0 | | 0 | 0 | 0 | | | . 3.C FE |
| 26885B-AD-2 | EQM MIDSTREAM PARTNERS LP | | Adjustment | | 2, 133, 203 | 1,989,000 | 2,015,076 | 2,004,493 | 0 | (308) | ٥ | (308) | 0 | | 0 | | | | 07/15/2023 | . 3.C FE |
| | | | | | | | | | | | | | | | | | | | | |
| | | | J.P. MORGAN SECURITIES | | | | 1 | 1 | 1 | 1 | | 1 | 1 | | 1 | 1 | | | | 1 |
| 29250N-BD-6 | ENBRIDGE INC | C | INC | | | | | | 0 | 0 | 0 | 0 | 0 | | 0 | | | | 02/17/2023 | 2.A FE |
| | | | WELLS FARGO SECURITIES | | | | | | | | | | | | | | | | | |
| | | 1 1. | | | | _ | | | 1 | | | 1 | 1 | | | 1 . | | | | |
| 30161N-AU-5 | EXELON CORP | | LLC | | 5, 553, 100 | | | | 0 | | 0 | 1,404 | 0 | | 0 | | | | 04/15/2026 | . 2.B FE |
| | FEDERAL EXPRESS CORPORATION 2020-1 PASS | | | | 253.995 | 253.995 | 253,995 | 253.995 | 0 | 0 | 0 | 0 | 0 | 253.995 | 0 | 0 | 0 | | 08/20/2035 | |
| 1+000-MM-1 | I LULINE ENTITION CONFUNATION 2020-1 FASS | | . i ayuuwii | | | | | | 0 | U | 0 | U | JU | 200,990 | U | U | 0 | | | |
| | | | | | | | | | | | | | | | | | | | | |

SCHEDULE D - PART 4

| | | | | | | ing ronn be | | | | | Biopocou | er Baring a | | Quartor | | | | | | | |
|---------------|--------------------------------------|-----------------|---------------|--------------------------|-----------|--------------|------------|------------|------------|--|-------------|-------------|--|--|------------|-------------|------------|------------|-----------|--------------|---------------------------------------|
| 1 | 2 | 3 | 4 | 5 | 6 | 7 | 8 | 9 | 10 | CH | hange In Ro | ok/Adjusted | Carrying Va | lue | 16 | 17 | 18 | 19 | 20 | 21 | 22 |
| | 2 | 0 | - | 0 | U | ' | 0 | J | 10 | | | | | | 10 | | 10 | 10 | 20 | 21 | |
| | | | | | | | | | | 11 | 12 | 13 | 14 | 15 | | | | | | | NAIC |
| | | | | | | | | | | | | | | | | | | | | | Deale |
| | | | | | | | | | | | | | | | | | | | | | Desig- |
| | | | | | | | | | | | | | | | | | | | | | notion |
| | | | | | | | | | | | | | | | | | | | | | nation, |
| | | | | | | | | | | | | | | | | | | | | | NAIC |
| | | | | | | | | | | | | | | | | | | | | | NAIC |
| | | | | | | | | | | | | | Total | Total | | | | | | | Desig- |
| | | | | | | | | | | | | | TOLAI | TOLAI | | | | | | | Desig- |
| | | | | | | | | | | | | Current | Change in | Foreign | | | | | Bond | | nation |
| | | | | | | | | | | | | | | | | | | | | | |
| | | | | | | | | | | | | Year's | Book/ | Exchange | Book/ | | | | Interest/ | | Modifier |
| | | | | | | | | | | | | | | | | | | | | | |
| | | | | | | | | | Prior Year | | Current | Other Than | Adjusted | Change in | Adjusted | Foreign | | | Stock | Stated | and |
| | | | | | | | | | | | | | | | , | 0 | | | | | |
| | | | | | | | | | Book/ | Unrealized | Year's | Temporary | Carrying | Book | Carrying | Exchange | Realized | | Dividends | Con- | SVO |
| | | | | | Ni | | | | | | | | | | | | | Tatal Oala | | | A aliantiat |
| CUSIP | | | | | Number of | | | | Adjusted | Valuation | (Amor- | Impairment | Value | /Adjusted | Value at | Gain | Gain | Total Gain | Received | tractual | Admini- |
| Idopt | | For | Dianaaal | Nome | Charge of | Conoid | | Actual | Corrige | 1 | ` | | | | Dianaaal | (1 000) 00 | (1 000) 00 | (1 000) 00 | During | Moturity | atrativa |
| Ident- | | For- | Disposal | Name | Shares of | Consid- | | Actual | Carrying | Increase/ | tization)/ | Recog- | (11 + 12 - | Carrying | Disposal | (Loss) on | (Loss) on | (Loss) on | During | Maturity | strative |
| ification | Description | eign | Date | of Purchaser | Stock | eration | Par Value | Cost | Value | (Deersees) | | | ` 13) | Value | Date | Disposal | Disposal | Disposal | Year | Date | Symbol |
| Incation | Description | eign | Dale | of Furchaser | SLUCK | eration | Fai value | COSL | value | (Decrease) | Accretion | nized | 13) | value | Dale | Disposal | Dispusai | Disposal | real | Dale | Symbol |
| 344611_44_2 | FMBT 2019-FBLU A - CMBS | | 01/07/2021 . | J P MORGAN SECURITIES | | | | | | 0 | (3,847) | 0 | (3,847) | 0 | | 0 | | | | 12/12/2036 | 1 D EM |
| | | | | | | 10, 321, 404 | | 10,200,000 | 10,200,700 | 0 | (0,047) | | (0,047) | 0 | 10,223,000 | 0 | | | | | |
| | | | | WELLS FARGO SECURITIES | | | | | | | | | | | | | | | | | |
| 000E0D A L C | GPMT 2019-FL2 D - CD0 | | | LLC | | | | | | 0 | | 0 | | 0 | | 0 | | | 1,849 | 00/00/0000 | |
| 30209B-AJ-0 | GPMT 2019-FL2 D - GDU | | | | | | | | | 0 | | | | 0 | | U | 1,204 | 1,204 | | | |
| | | | | NATL FINANCIAL SERVICES | | | | | | | | | | | | | | | | | |
| 976EAC 00 0 | OLADOTONE INVECTMENT CODD | 1 | | | | 07 000 | | | ^ | · · | · · | · · | · · | _ | 04.050 | | 0.050 | 0.050 | ~ | 05/01/0000 | |
| 3/0040-80-0 | GLADSTONE INVESTMENT CORP | | | . CORP (NFS) | | | | | Q | 0 | 0 | 0 | 0 | 0 | | 0 | | 3,050 | u | 05/01/2026 . | |
| 1 | | 1 | 1 | TD SECURITIES (USA) LLC | | 1 | | | | 1 | 1 | 1 | 1 | 1 | | | 1 | | | | |
| 004440 101 0 | | 1 | 00/04/0001 | | | 504 405 | 500.000 | 500,000 | 500 000 | _ | | | | _ | 500 000 | _ | 4 105 | 4 405 | 000 | 40 /00 /0000 | 4 5 55 |
| | GOLDMAN SACHS GROUP INC | | 03/01/2021 . | | | | | | | 0 | 0 | 0 | 0 | 0 | | 0 | 1, 425 | 1,425 | | 12/09/2026 | 1.F FE |
| 38217K_AP_0 | GOODG 161 B - ABS | 1 | 03/15/2021 . | Paydown | | | | | | 0 | | 0 | | 0 | | 0 | 0 | 0 | (1) | 10/15/2052 | 1.C FE |
| | | | | | | | | | | 0 | | ,0 | | ······································ | | 0 | | 0 | | | |
| 38217T-AA-3 | GOODG 2020-1 A - ABS | 1 | 03/15/2021 . | Paydown | | | | | | 0 | | 0 | | 0 | | 0 | 0 | 0 | 0 | 04/15/2055 | 1.A FE |
| | | 6 | | | | 3,500,000 | | | | ^ | ^ | ^ | ^ | ^ | | ^ | ^ | ^ | | | |
| | HLM 14-2019 A1 - CD0 | U | 03/17/2021 . | . Paydown | | | 3,500,000 | | 3,500,000 | 0 | 0 | 0 | 0 | 0 | 3,500,000 | 0 | 0 | 0 | | 07/25/2030 | 1.A FE |
| 40437W-AG-3 | HLM 14-2019 B - CD0 | С | 03/17/2021 | Paydown | | 2,500,000 | 2,500,000 | 2,500,000 | 2,500,000 | 0 | 0 | 0 | 0 | 0 | 2,500,000 | 0 | 0 | 0 | 18,892 | .07/25/2030 | 1.C FE |
| | | v | | | | | | | | | | | | | | | | | | | |
| 42329G-AA-8 | SNVA 171 A - ABS | | 03/20/2021 . | . Paydown | | | | | | 0 | | 0 | | 0 | | 0 | 0 | 0 | 2,312 | | |
| 1 | | 1 | 1 | MORGAN STANLEY & COMPANY | | | | | | | 1 | | 1 | | | 1 | | | | | |
| | | | | MUNUAN STANLLT & COMPANY | | | | | | | | | | | | | | | | | |
| 458140-BR-0 | INTEL CORP | | 01/05/2021 . | | | 2,377,860 | | 1,995,900 | 1,996,163 | 0 | 6 | 0 | 6 | | 1,996,169 | 0 | | | 22.100 | 03/25/2030 | 1.E FE |
| | | | | KEYBANK CAPITAL MARKETS | | | , , | ,, | | | | | | | | | , . | | , , | | |
| | | | | REIBANK CAPITAL MARKETS | | | | | | | | | | | | | | | | | |
| 465685-4K-1 | ITC HOLDINGS CORP | | | INC | | | 5, 163,000 | | | 0 | 1.848 | 0 | 1,848 | 0 | | 0 | | | | | 2.B FE |
| | | | | | | | | | | | | | | | | | | | | | |
| 4/8160-CP-/ | JOHNSON & JOHNSON | | 03/08/2021 . | . Various | | | | | | 0 | | 0 | 79 | 0 | 7,994,907 | 0 | | | | | 1.A FE |
| | | | | TD SECURITIES (USA) LLC | | | | | | | | | | | | | | | | | |
| | | | | ID SECONTILES (USA) LEC | | | | | | | | | | | | | | | | | |
| 49456B-AM-3 | KINDER MORGAN INC | | 03/16/2021 . | | | 1,044,340 | 1,000,000 | 1,023,920 | 1,015,994 | 0 | (1,681) |) 0 | (1,681) | 0 | 1,014,313 | 0 | | | ,21,263 | .01/15/2023 | |
| 500404 AF 0 | LYB INTERNATIONAL FINANCE III LLC | | .03/23/2021 | DADOLAVO CADITAL INC | | 256,940 | | | | 0 | 37 | 0 | 37 | 0 | .259.250 | 0 | | | | .10/01/2025 | |
| | | | | . BARCLAYS CAPITAL INC | | | | | | 0 | | | | 0 | | U | (2,310) | (2,310) | | | |
| 50543L - AA-0 | LAFL 2016 A1 - ABS | C | 03/15/2021 . | . Paydown | | | | | | 0 | (20) |) 0 | (20) | 0 | | 0 | 0 | 0 | | 01/15/2042 | 2 A FF |
| | | •••••• | | | | | | | | | | | | | | | | | | | |
| | | | | WELLS FARGO SECURITIES | | | | | | | | | | | | | | | | | |
| 53946.I-A.I-3 | LNCR 2019-CRE2 D - CD0/MBS | С | 01/29/2021 . | LLC | | | 1,000,000 | | | 0 | | 0 | | 0 | | 0 | | 61,555 | | 05/15/2036 | 2 A FF |
| | | • | | | | | | | | | | | | | | | | | | | |
| | | | | JP MORGAN SECURITIES LLC | | | | | | | | | | | | | | | | | |
| 53946M_A L_6 | LNCR 2018-CRE1 D - CD0/CMBS | C | 03/01/2021 . | | | 1.599.063 | | 1.576.295 | | 0 | 2.522 | 0 | 2,522 | 0 | 1.578.859 | 0 | | | .8.022 | .05/15/2028 | |
| | | 0 | | | | | | | | 0 | | 0 | | 0 | | 0 | | | | | |
| 53948N-AA-1 | LPSLT 2020-3 A - ABS | C | 03/20/2021 . | Paydown | | | | | | 0 | | 0 | | 0 | | 0 | (7,585) | (7,585) | | | |
| | | | | Credit Suisse First | | - | - | | | | | | | | | | | | | | |
| | | | | | | | | | | | | | | | | | | | | | |
| 55282X-AG-5 | MF1 21FL5 C - CD0 | | 03/15/2021 . | Boston | | | | | 0 | 0 | 0 | 0 | 0 | 0 | | 0 | | 2,500 | D | | 1.G FE |
| 55336V-BQ-2 | | | 03/23/2021 . | | | 4,892,900 | | 4,996,765 | | 0 | 73 | 0 | | 0 | | 0 | (104,043) | | | | |
| | MPLA LP | | | . Various | | 4,892,900 | | | | 0 | | 0 | /3 | 0 | | 0 | (104,043) | (104,043) | | 08/15/2030 . | 2.0 FE |
| | | | | MORGAN STANLEY & CO LLC | | | | | | | | | | | | | | | | | |
| FOFOFA DUL 4 | | 1 | 00/10/0001 | | | 071 000 | 000 000 | 000 057 | 000 407 | · · | | · · | | | 000 400 | | 41 040 | 41 010 | 0.140 | 05 /04 /0005 | |
| 30383A-BH-4 | MARATHON PETROLEUM CORP | | 03/19/2021 . | | | | | | | 0 | | 0 | | 0 | | 0 | 41,618 | 41,618 | | 05/01/2025 | |
| 1 | | 1 | 1 | MORGAN STANLEY & CO. | | 1 | | | | 1 | 1 | 1 | 1 | 1 | | | 1 | | | | |
| 500470 UV - | NETRODALITING LIFE ALADIN. FINDING : | 1 | 00/04/005 | | | 7 570 551 | | 7 000 | 7 050 5 | I - | (0.0.0 | - I | 1 10 0 | | 7 054 1155 | I | 010 11- | 010 11- | 101 0 | | 1 0 55 |
| 5921/G-AX-7 | METROPOLITAN LIFE GLOBAL FUNDING I | | 02/01/2021 . | LLC | | | | 7,333,776 | 7,253,511 | 0 | (2,345) |) 0 | (2,345) | 0 | 7,251,166 | 0 | | | | 01/10/2023 . | 1.D FE |
| | MSAIC 191 A - ABS | 1 | 03/20/2021 . | Paydown | | | .53,335 | | 53.318 | 0 | | 0 | | <u>ہ</u> | 53.335 | 0 | · ^ | | | | |
| | | | | | | | | | | | | | ······································ | | | | | | | | |
| 61946F-AA-3 | MSAIC 2018-1 A - ABS | | 03/20/2021 . | Paydown | | | | | | 0 | | 0 | | 0 | | 0 | 0 | 0 | | 06/22/2043 | |
| 610/6N_4A_6 | MSAIC 2020-1 A - ABS | 1 | 03/20/2021 | Paydown | | | 189,046 | | | 0 | 7 | 0 | 7 | 0 | 189,046 | 0 | 0 | 0 | | .04/20/2046 | |
| 010400-04-0 | MONTO 2020-1 A - ADO | 1 | | | | 103,040 | 103,040 | | | ······································ | ······/ | | ······/ | | | | | 0 | | | · · · · · · · · · · · · · · · · · · · |
| 1 | | 1 | 1 | WELLS FARGO SECURITIES | | 1 | | | | 1 | 1 | 1 | 1 | 1 | | 1 | 1 | 1 | | | 1 |
| 620167 10 0 | NLY 19FL2 C - CDO/CMBS | 1 | 03/08/2021 | LLC | | 990.625 | | | .999.947 | ^ | (1.783) | <u> </u> | (1.783) | ^ | .998.165 | ^ | (7,540) | (7,540) | .5.867 | .02/15/2036 | |
| 029107-AG-2 | NLT ISFL2 0 - 000/0885 | | | | | | | | | 0 | (1,783) | | (1,783) | 0 | | 0 | (/, 540) | (/, 540) | | | |
| 1 | | 1 | 1 | BANK OF AMERICA | | 1 | | | | 1 | 1 | 1 | 1 | 1 | | 1 | 1 | 1 | | | 1 |
| 000077 01 0 | NDO ENEROV INO | 1 | 03/01/2021 | | | 000 000 | 070 000 | 075 700 | 075 700 | - | | - | | | A75 700 | _ | F 000 | E 000 | 4 004 | 10/00/0005 | 0.0 55 |
| | NRG ENERGY INC | | | SECURITIES | | | | | | 0 | ·····/ | 0 | ·····/ | 0 | | 0 | | 5,036 | 1,901 | 12/02/2025 | 2.C FE |
| 629464-40-8 | NPRL 2017-1 A1 - ABS | 1 | 03/20/2021 . | Paydown | | | | | | 0 | 1 1 | 0 | 1 1 | 0 | | 0 | 0 | 0 | | 10/21/2047 | 1.F FE |
| | | 1 | | | | | | | | 0 | ····· | 0 | | 0 | | 0 | | | | | |
| | NPRL 2019-2 A1 - ABS | | 02/19/2021 . | . Paydown | | 13,946 | 13,946 | 13,946 | | 0 | 0 | 0 | 0 | 0 | | 0 | 0 | 0 | | 11/19/2049 | 1.F FE |
| 620474_44_1 | NPRL 2019-2 A1 - ABS | 1 | 03/19/2021 | Paydown | | 1,401,999 | | 1,401,999 | 1,401,999 | 0 | 0 | 0 | 0 | 0 | 1,401,999 | 0 | 0 | 0 | | | 1 |
| | | | | | | | | | | 0 | | 0 | 0 | | | 0 | 0 | 0 | | | |
| 62954J-AA-2 | NPRL 2019-1 A1 - ABS | . I | 03/20/2021 | Paydown | | | | | | 0 | | | 0 | | | 0 | 0 | 0 | | . 09/20/2049 | 1.F FE |
| | | 1 | | | | | | | | ^ | 21 | | ~4 | | | · · · · · · | (45 440) | (4E 440) | | | |
| 04 IU62-AS-3 | NESTLE HOLDINGS INC | | 01/06/2021 . | . J P MORGAN SECURITIES | | 4, 977, 150 | 5,000,000 | | | ·····0 | | ·····0 | 21 | 0 | | 0 | (15,440) | (15,440) | | 09/15/2027 | 1.D FE |
| 1 | | 1 | 1 | MITSUBISHI UFJ | | 1 | | | | 1 | 1 | 1 | 1 | 1 | | 1 | 1 | 1 | | | 1 |
| 044000 17 | NEATHE HOLDINGS ING | 1 | 04 /40 /000 : | | | 4 000 555 | F 000 005 | 4 000 00- | 4 004 00- | | | | | | 1 000 10- | - | (00 | (00 555) | 04 075 | 00 /45 /0005 | 4 0 55 |
| 641062-AI-1 | NESTLE HOLDINGS INC | | 01/19/2021 . | . SECURITIES (USA), INC | | 4,899,550 | | | | 0 | 203 | 0 | | 0 | | 0 | | | | | 1.D FE |
| 1 | | 1 | 1 | NATL FINANCIAL SERVICES | | | | | | | 1 | | | | | | | | | | |
| | l | 1 | 1 | | | | | | | 1 | 1 | 1 | 1 | 1 | | | | | | | |
| 652526-70-8 | NEWTEK BUSINESS SERVICES CORP | | 03/29/2021 . | . CORP (NFS) | | | | | 0 | 0 | 0 | 0 | 0 | 0 | | 0 | | | Ο | 02/01/2026 | |
| | | 1 | | | | | | | | | | | | | | | | | | | |
| 1 | | 1 | 1 | BANK OF AMERICA | | 1 | | | | 1 | 1 | 1 | 1 | | | 1 | 1 | | | | |
| 65473P-A, I-4 | NISOURCE INC | 1 | 01/13/2021 . | SECURITIES | | 3,999,170 | | | | 0 | 42 | 0 | 42 | 0 | 3,487,962 | 0 | | | 25,900 | 05/01/2030 | |
| | | | | | | | | | | | | | | | | | | | | | |
| 6/103B-30-8 | OFS CAPITAL CORP | . | 03/12/2021 . | . Various | | | | | Q | 0 | (1,431) | 0 | (1,431) | 0 | | 0 | 2,015 | 2,015 | | 04/30/2025 | |
| | OFS CAPITAL CORP | 1 | .03/12/2021 | Various | | 162.736 | 162.650 | | | ۰ ۱ | (1,146) | | (1, 146) | <u>ہ</u> | | <u>ہ</u> | 1.633 | 1.633 | | .10/31/2025 | 1 1 |
| | | · · · · · · · | | | | | | | V | ······ | | | | ······································ | | | | | | | |
| 69346T-AJ-3 | PFP 2019-5 D - CDO/CMBS | 1 | 03/01/2021 . | . BARCLAYS CAPITAL INC | | | | | | 0 | (1.064) |) 0 | (1.064) | | | 0 | (4.307) | (4.307) | 2.977 | 04/14/2036 | 2.B FE |
| | | | | | | | | | | | | | | | | | | | | | |
| | | | | | | | | | | | | | | | | | | | | | |

SCHEDULE D - PART 4

| 1 2 3 4 0 6 7 8 9 10 11 12 5 1 10 17 18 10 20 21 10 10 17 18 10 20 21 10 | | <u> </u> | | | - | | <u> </u> | | , | | | | | | 40 | 4- | 4.0 | 10 | | 0 .4 | |
|---|-----------------|---|--------|----------------|--------------------------|-----------|---------------|-------------|-------------|-------------|------------|---------------------------------------|--|-----------|---------------|-----------|-----------|-------------------------|-----------|--------------|----------|
| Line Line <thlin< th=""> Line Line L</thlin<> | 1 | 2 | 3 | 4 | 5 | 6 | / | 8 | 9 | 10 | | | | alue | 16 | 17 | 18 | 19 | 20 | 21 | |
| LUBP Part of Description Support of Part of Description Number of Part of Description | | | | | | | | | | | 11 | 12 | 13 14 | 15 | | | | | | | NAIC |
| LUBP Partial of the second secon | | | | | | | | | | | | | _ | - | | | | | | | Desig_ |
| Lisbe For Depart Number of Depart Cannot Part Mark Number of Adjusted Mark Cannot Mark Control Mark | | | | | | | | | | | | | | | | | | | | | |
| Light Find (particle) Find (particle) None Find (particle) Find (partipart) Find (particle) < | | | | | | | | | | | | | | | | | | | | | |
| Light Fig Fig </td <td></td> <td>NAIC</td> | | | | | | | | | | | | | | | | | | | | | NAIC |
| CLUD For Burgest Name | | | | | | | | | | | | | Tatal | Tatal | | | | | | | - |
| Under ULUBP Form (rep (proces)) Form (rep (proces)) Form (rep (rep (proces)) Form (rep | | | | | | | | | | | | | I otal | I otal | | | | | | | |
| CLUBP For the first of the fir | | | | | | | | | | | | | Current Change in | Foreign | | | | | Bond | | nation |
| Class Fair Disposit Name Since of Disposit Conside Provide Disposit Conside Provide Disposit Conside Provide Disposit Conside Provide Disposit Conside Disposit Conside Disposit Conside Disposit Conside Consid | | | | | | | | | | | | | J. | 0 | Book/ | | | | Interest/ | | Modifier |
| Current biole Name | | | | | | | | | | | | - | | | | | | | | | |
| CLUSP product of the second seco | | | | | | | | | | Prior Year | | Current | Other Than Adjusted | Change in | Adjusted | Foreign | | | Stock | Stated | and |
| CLUSP Process Ducos Number of transmit Construction Addition Construction | | | | | | | | | | Book/ | Unroalized | Voor's | Tomporany Carnying | | Carnving | Evchange | Realized | | Dividende | Con | SVO |
| Interfactor Pire Disposit Disposit <thdisposit< th=""> <</thdisposit<> | 011010 | | | | | | | | | | | | | | | | | T () O (| | | |
| Induce Description East of Production Basic Adv Production Production <td>CUSIP</td> <td></td> <td></td> <td></td> <td></td> <td>Number of</td> <td></td> <td></td> <td></td> <td>Adjusted</td> <td>Valuation</td> <td>(Amor-</td> <td>Impairment Value</td> <td>/Adjusted</td> <td>Value at</td> <td>Gain</td> <td>Gain</td> <td>Total Gain</td> <td>Received</td> <td>tractual</td> <td>Admini-</td> | CUSIP | | | | | Number of | | | | Adjusted | Valuation | (Amor- | Impairment Value | /Adjusted | Value at | Gain | Gain | Total Gain | Received | tractual | Admini- |
| Induce Description Disk off-produce are produced with a produced with produced with a produced with produced with a produced with pr | Ident- | | For- | Disposal | Name | Shares of | Consid- | | Actual | Carrying | Increase/ | tization)/ | $\dot{R}_{PCOG} = (11 + 12)$ | Carrying | Disposal | (Loss) on | (Loss) on | (Loss) on | During | Maturity | strative |
| Dame + V DM - C - MAI C Devaluation Devaluation <thdevaluation< th=""> <thdevaluation< th=""></thdevaluation<></thdevaluation<> | | Description | | | | | | D. Wales | | | | , | | | | | | | 0 | | |
| Dampede Name District Statute District Statute District District <thdistrict< th=""> <thdistrict< th=""> <thdistr< td=""><td></td><td></td><td>eign</td><td>Date</td><td>of Purchaser</td><td>STOCK</td><td></td><td></td><td>Cost</td><td>value</td><td>(Decrease)</td><td>Accretion</td><td>nized 13)</td><td>Value</td><td>Date</td><td>Disposal</td><td>Disposal</td><td>Disposal</td><td>Year</td><td></td><td>Symbol</td></thdistr<></thdistrict<></thdistrict<> | | | eign | Date | of Purchaser | STOCK | | | Cost | value | (Decrease) | Accretion | nized 13) | Value | Date | Disposal | Disposal | Disposal | Year | | Symbol |
| Intro 2+a Num (adde 02 N | 69346W-AJ-6 | PFP 2019-6 D - CMBS | C | 03/04/2021 . | Citigroup (SSB) | | | | 2,600,000 | 2,600,000 | 0 | 0 | | 0 | | 0 | (17,688) | (17,688) | | 04/16/2037 | . 2.A FE |
| Intro 2+a Num (adde 02 N | 72650B-BN-1 | PLAINS ALL AMERICAN PIPELINE LP | | 02/17/2021 | Various | | 1 054 747 | 1 000 000 | 1 062 530 | 0 | 0 | (269) | 0 (269) | 0 | 1 062 261 | 0 | (7 514) | (7 514) | 16 105 | 09/15/2030 | 2 C FF |
| Interson Control Control Same and sam | | | | | | | | | | | | | | | | | | | | | |
| JUDIO M Market Provide Provide <th< td=""><td>704570 40 0</td><td></td><td></td><td>04 (07 (0004</td><td></td><td></td><td>0 700 005</td><td>0 500 000</td><td>0 500 740</td><td>0 500 540</td><td>0</td><td>(405)</td><td>0 (105)</td><td></td><td>0 500 004</td><td>0</td><td>474 004</td><td>474 004</td><td>0.740</td><td>00 /45 /0000</td><td>4.0.55</td></th<> | 704570 40 0 | | | 04 (07 (0004 | | | 0 700 005 | 0 500 000 | 0 500 740 | 0 500 540 | 0 | (405) | 0 (105) | | 0 500 004 | 0 | 474 004 | 474 004 | 0.740 | 00 /45 /0000 | 4.0.55 |
| TSBE-PA Difference TSBE-PA | /315/2-AB-9 | RALPH LAUREN CORP | | | | | | | | | 0 | (125) | | 0 | | 0 | | 1/4,904 | | | . I.G FE |
| JUNE 4-0 INVERT 1 - 88 JUNE 4-0 | | | | | WELLS FARGO ADVISORS LLC | | | | | | | | | | | | | | | | |
| JUNE 4-0 INVERT 1 - 88 JUNE 4-0 | 747525-BK-8 | QUALCOMM INC | | 01/19/2021 | | | 7,826,600 | 7,500,000 | 7,469,700 | 7,471,497 | 0 | | | 0 | 7,471.618 | 0 | | | | .05/20/2030 | . 1.G FE |
| STRE-04 Import InstAuction DP And UNDER AUGN 100 - 10000 - 1000 - 1000 - 1000 - 1000 - 100000 - 10000 - 10000 - 10000 - 10000 - 10000 - 10000 - 10000 - 1000 | | | c | | Pavdown | | | | | (13, 123) | 0 | 2,294 | | 0 | (10,829) | 0 | | | | | |
| State Link State </td <td></td> <td></td> <td>1</td> <td></td> <td></td> <td></td> <td></td> <td></td> <td></td> <td></td> <td>۰ ۱</td> <td></td> <td></td> <td>0</td> <td></td> <td>۰ ۱</td> <td></td> <td></td> <td></td> <td></td> <td></td> | | | 1 | | | | | | | | ۰ ۱ | | | 0 | | ۰ ۱ | | | | | |
| 1980-54 7 EUR 2T IL 1/UIU 0 0/05/201 <t< td=""><td></td><td></td><td></td><td></td><td></td><td></td><td></td><td></td><td></td><td></td><td>0</td><td>············</td><td>······</td><td>0</td><td></td><td>0</td><td></td><td></td><td></td><td></td><td></td></t<> | | | | | | | | | | | 0 | ············ | ······ | 0 | | 0 | | | | | |
| Jambe 4 100 2019 (1 - 00) 100 000 J J J 100 000 J J 100 000 J J 100 000 J J 100 000 J | | | | | | | | | | | 0 | | | 0 | | 0 | | | | | |
| 1989-04 170 2014-11 | | | | | BARCLAYS CAPITAL INC | | | | | | 0 | (6) | | 0 | | 0 | | | | | |
| JP PD OPD PD PD <t< td=""><td>78485W-AG-4</td><td>STWD 2019-FL1 C - CD0</td><td>I</td><td>01/07/2021</td><td>Various</td><td></td><td></td><td>1,000.000</td><td>1,003.438</td><td>1,000.600</td><td>0</td><td></td><td></td><td>0</td><td>1,000.609</td><td>0</td><td>(9.984)</td><td>(9.984)</td><td>1.435</td><td>07/16/2038</td><td>1.G FE</td></t<> | 78485W-AG-4 | STWD 2019-FL1 C - CD0 | I | 01/07/2021 | Various | | | 1,000.000 | 1,003.438 | 1,000.600 | 0 | | | 0 | 1,000.609 | 0 | (9.984) | (9.984) | 1.435 | 07/16/2038 | 1.G FE |
| JMBR-64 IPO 2019-11 D0008 JPO 401 | | | 1 | 1 | | | | | | | | 1 | | | | | | | | | |
| Select Internet rop* Builton Member Integer Select Member Integer | 704058 40 4 | | | 00/00/0001 | or mondain decommende | | 1 000 740 | 1 000 000 | 000 750 | 007 000 | 0 | (1 540) | 0 (1 540) | | 000 040 | 0 | 4 400 | 4 400 | 4 000 | 07/10/0000 | 1.0.55 |
| State State <th< td=""><td>/8485W-AG-4</td><td>51WD 2019-FL1 C - CD0/CMB5</td><td></td><td></td><td></td><td></td><td></td><td></td><td></td><td></td><td>0</td><td>(1,549)</td><td></td><td></td><td></td><td>0</td><td></td><td></td><td>4,062</td><td></td><td>. 1.0 FE</td></th<> | /8485W-AG-4 | 51WD 2019-FL1 C - CD0/CMB5 | | | | | | | | | 0 | (1,549) | | | | 0 | | | 4,062 | | . 1.0 FE |
| Jacobia - Legistic Line Control and Line Control an | | | | | | | | | | | | | | | | | | | | | |
| L228-0-5 SEL INTERVIEWUM FINALE BY C DUNCED Fighthmann 2.488,78 DUNCED Fighthmann 2.488,78 DUNCED Fighthmann DUNCED | 80349A-AD-1 | SARATOGA INVESTMENT CORP | | | ASSOCIATES | | | | | 0 | 0 | 0 | | 0 | | 0 | | | 0 | . 02/28/2026 | |
| L228-0-5 SEL INTERVIEWUM FINALE BY C DUNCED Fighthmann 2.488,78 DUNCED Fighthmann 2.488,78 DUNCED Fighthmann DUNCED | | | | | MORGAN STANLEY & CO | | | | | | | | | | | | | | | | |
| April And Byth A 200 1 4 - 88 D 10/0221 Pyron 21 415 D 10 S 100 | 000E00 CC E | CHELL INTERNATIONAL EINANCE DV | c | 02/02/2021 | | | 0 600 050 | 2 500 000 | 0 400 475 | 0 400 574 | 0 | 22 | 0 22 | 0 | 0 400 507 | 0 | 100 750 | 100 750 | 00.064 | 04/06/2020 | 1 D EE |
| bit/P2+.1 Status Control 10 000 19 | | | L | | | | | | | | 0 | | | 0 | | 0 | | | | | . I.U FE |
| BP/GE-4-5 SN 20.4 - 483 0 -1 0 -1 0 -0 -0 -0 -1 88 00/07/201 Produce -2 0 | | | | | Paydown | | | | | | 0 | 8 | | 0 | | 0 | 0 | 0 | | | |
| strict-4-5 giv 201-7 Profem 4.143 | 86745P-AA-1 | SNVA 2020-2 A - ABS | | | Paydown | | | | | | 0 | (12) | | 0 | | 0 | 0 | 0 | | | |
| protect - 3 | 867460-44-9 | SNVA 20A A - ABS | | | Paydown | | 41 431 | 41 431 | 41 428 | 41 428 | 0 | 3 | 0 3 | 0 | 41 431 | 0 | 0 | 0 | 183 | | |
| 17244-4.3 INUT UTH RF AD 0 <td></td> <td></td> <td></td> <td></td> <td>.,</td> <td></td> <td></td> <td></td> <td></td> <td></td> <td>0</td> <td>0</td> <td>0 0</td> <td>0</td> <td></td> <td>0</td> <td>0</td> <td>0</td> <td></td> <td></td> <td></td> | | | | | ., | | | | | | 0 | 0 | 0 0 | 0 | | 0 | 0 | 0 | | | |
| 17280-44-64 IF 201 4 - 483 00/21/202 Pindom 48, 675 68, 675 0 0 0 0 0.0 0.00/21/202 | | | | | | | | | | | 0 | 0 | | 0 | | 0 | 0 | 0 | | | |
| 127244-24 Fibre LE FAD SETIES 1,100,00 1,705,200 1,702,137 0 0 1,20,217 0 1,80,75 0 1,50,00 9,715 0 1,500,00 1,500,00 1,702,137 0 0 1,90,755 0 1,500,00 1,500,00 1,500,00 | | | C | | | | | | | | 0 | | | 0 | | 0 | 0 | 0 | | | |
| ST759-4-7 TIT 2019-12 9 - 086 FM2 0750, 4-7 TIT 2019-12 9 - 086 TT 2019-12 9 - 086< | 872480-AA-6 | TIF 201 A - ABS | | | Paydown | | | | | | 0 | | | 0 | | 0 | 0 | 0 | | 08/21/2045 | . 1.F FE |
| ST759-4-7 TIT 2019-12 9 - 086 FM2 0750, 4-7 TIT 2019-12 9 - 086 TT 2019-12 9 - 086< | 87264A-BE-4 | T-MOBILE USA INC | | | Various | | 1.684.107 | 1.500.000 | 1.705.260 | 1.702.137 | 0 | (2,422) | | 0 | 1.699.715 | 0 | (15,608) | (15,608) | | .04/15/2030 | 2.0 FE |
| #7275+4-7 TIT 201+28 = 0.065 00719/2021 LC 500.000 500.000 500.000 500.000 0 0 1/108/2001 448 | | | | | WELLS EARGO SECURITIES | | ,, | | | | | | | | ,,. | | | ·····, ···, | | | |
| #2727(4)-44 FIX (FPL3 0-00 p. Urgany22 p. Urgany22 <td>070750 45 7</td> <td></td> <td></td> <td>00/10/0001</td> <td></td> <td></td> <td>500 000</td> <td>500 000</td> <td>500,000</td> <td>0</td> <td>0</td> <td>(700)</td> <td>0 (700)</td> <td></td> <td>400 500</td> <td>0</td> <td>410</td> <td>410</td> <td>1 001</td> <td>11/10/0007</td> <td></td> | 070750 45 7 | | | 00/10/0001 | | | 500 000 | 500 000 | 500,000 | 0 | 0 | (700) | 0 (700) | | 400 500 | 0 | 410 | 410 | 1 001 | 11/10/0007 | |
| SP6T2E-Le IANET COP JUST COP | | | | | | | | | | | 0 | (700) | | | | 0 | | | | | |
| Laprice Let-9 TAREET ORP Log 22/2022 (1) Line A. 225 (00) A. 473 (20) A. 90 (00) 3.989 (30) 3.989 (30) 3.99 (4) 0 1.99 (4) 0 3.99 (4) 0 3.99 (4) 0 3.99 (4) 0 3.98 (4) 0 < | 8/2/6V-AJ-4 | IRIX 19FL3 D - CDO | | | | | 1,490,625 | | 1,500,000 | | 0 | 0 | 0 | 0 | | 0 | | (9,3/5) | 5,078 | 10/1//2034 | . 2.A FE |
| 188016-1-4-0 TRO. 211 A - RBS C. 0072/2021 Paydom 5.430 5.430 0 0 .0 | | | | | JP Morgan Securities | | | | | | | | | | | | | | | | |
| 188016-1-4-0 TRO. 211 A - RBS C. 0072/2021 Paydom 5.430 5.430 0 0 .0 | 87612E-BL-9 | TARGET CORP | | | Inc. | | | 4,000,000 | 3.993.360 | 3.994.112 | 0 | | | 0 | 3.994.306 | 0 | | | | .04/15/2025 | . 1.F FE |
| Besole Description 5.400 5.400 5.400 5.400 5.400 | 88315I - AI - 2 | TMCL 211 A - RMBS | C | | Paydown | | 13 333 | 13 333 | 13 303 | 0 | 0 | 30 | 0 30 | 0 | 13 333 | 0 | 0 | 0 | 25 | | 1 F FF |
| Besserve-Or III, 201-1 A + 485 001/52021 Paydom 33 071/5203 IF FE. Besserve-Or III, 201-1 A + 485 001/52021 Paydom 38, 36 0 7 0 7 0 28, 36 0 0 0 0 0 0 0 90 | | | C | | | | | | | E 400 | 0 | | | 0 | | 0 | 0 | 0 | | | |
| BBBSF-Ak-Co IR. 2021 A k - ABS COV/72221 Paydon Paydon P.E. P.E. <td></td> <td></td> <td>·</td> <td></td> <td>0</td> <td>0</td> <td></td> <td></td> <td></td> <td></td> | | | · | | | | | | | | | | | | | 0 | 0 | | | | |
| Beseden-MD ICF 2021 A BS 0.02/20/221 Paydon 14,167 44,383 0 0 (216) 0 14,167 0 0 157 0 2249 D1 0 0 0 0 0 157 0 1 0 0 0 1 0 0 0 0 1 0 0 0 0 1 0 0 0 0 0 1 0 <td></td> <td></td> <td>1</td> <td></td> <td></td> <td></td> <td></td> <td></td> <td></td> <td></td> <td>0</td> <td></td> <td></td> <td>0</td> <td></td> <td>0</td> <td>0</td> <td>0</td> <td></td> <td></td> <td></td> | | | 1 | | | | | | | | 0 | | | 0 | | 0 | 0 | 0 | | | |
| B9806-EF-4 TIME Control 1 0 407,814 0 1 0 407,814 0 <t< td=""><td>89657A-AC-0</td><td>TRL 2020-1 A - ABS</td><td></td><td></td><td>Paydown</td><td></td><td></td><td></td><td></td><td></td><td>0</td><td></td><td></td><td>0</td><td></td><td>0</td><td>0</td><td>0</td><td></td><td>06/17/2048 .</td><td>. 1.F FE</td></t<> | 89657A-AC-0 | TRL 2020-1 A - ABS | | | Paydown | | | | | | 0 | | | 0 | | 0 | 0 | 0 | | 06/17/2048 . | . 1.F FE |
| B9806-EF-4 TIME Control 1 0 407,814 0 1 0 407,814 0 <t< td=""><td>89680H-AA-0</td><td>TCF 2020-1 A - ABS</td><td></td><td>03/20/2021</td><td>Paydown</td><td></td><td>14, 167</td><td>14.167</td><td></td><td>0</td><td>0</td><td>(216)</td><td></td><td>0</td><td>14.167</td><td>0</td><td>0</td><td>0</td><td></td><td></td><td>. 1.F FE</td></t<> | 89680H-AA-0 | TCF 2020-1 A - ABS | | 03/20/2021 | Paydown | | 14, 167 | 14.167 | | 0 | 0 | (216) | | 0 | 14.167 | 0 | 0 | 0 | | | . 1.F FE |
| 90030FH-A-2 STEM 2018-1 A1 - PIBS (2) 225/2021 Paydon 2, 239, 482 2, 247, 755 0 2, 117 0 2, 249, 872 0 9, 9, 586 9, 96, 586 14, 073 9, 407/2048 1, FF 90030FH-A0 02/5/2021 Variaus 1, 60, 943 1, 500, 000 1, 522, 580 0 0 0 1, 66, 943 1, FF 6 9003FH-AV-5 UNILEVER (LIPER LIPER L | | | 1 | | | | | | | | 0 | 1 | 0 1 | 0 | | 0 | 0 | n | | | |
| 903281-48-0 903281-48-0 903281-48-0 903281-48-0 903281-48-0 903281-48-0 903281-48-0 903281-48-0 903281-48-0 903281-48-0 903281-48-0 903281-48-0 903281-48-0 903281-48-0 903281-48-0 903281-48-0 903281-48-1 903281-48-0 903281-48-1 903281-48-1 903281-48-1 903281-48-0 903281-48-1 99389-48-1 99389-48-1 99389-48-1 99389-48-1 99389-48-1 99389-48-1 903157081 99380-48-1 99389-48-1 903157081 99380-48-1 99389-48-1 903157081 99380-48-1 99380-48-1 99380-48-1 99380-48-1 903157081 99380-48-1 99380-48-1 903157081 99380-48-1 99380-48-1 903157081 99380-48-1 99380-48-1 99380-48-1 903157081 99380-48-1 99380-48-1 99380-48-1 99380-48-1 99380-48-1 99380-48-1 99380-48-1 903157081 99380-48-1 99380-48-1 903157081 99380-48-1 99380-48-1 903157081 99380-48-1 99380-48-1 903157 99380-48-1 99380-48-1 903157 99380-48-1 90315 9000 90 90 90 90 90 90 90 90 90 90 90 9 | | | 1 | | | | | | | | ۰ ۱ | 2 117 | 0 0 117 | ۰ ۱ | | ۰. ۱ | 50 526 | 50 526 | | | |
| 90329/HD-6 STEAL 8221-1 A - R883 0 < | | | | | , | | | | | | | | | | | ·····0 | | | | | |
| 9.9074-AV-5 UNITED RUP CAPTAL COP .03/15/2021 Natifiest Harkets 4.980.623 4.700.000 .4.597.104 .0 .6.439 .0 .937.080 .937.080 .937.080 .937.080 .937.080 .937.080 .937.080 .937.080 .937.080 .937.080 .947.040 .907.0224 .1 E FE .90330-AA-7 UNITED AIRLINES 2014-2 PASS THROUGH TRUS .00/0/2021 Paydown .26.036 .26.036 .26.036 .0 .0 .0 .0 .9244.083 .0 .0 .94.666 .00/07/2024 .1 E FE .9944.042 .95.075 .0 .244.083 .0 .0 .4.666 .00/07/2024 .1 E FE .9940.023 .0 .2.747 .0 .2.447 .0 .2.644.01 .0 .2.747 .0 .2.447.00 .0 .0.0 .2.747 .0 .2.447.00 .0 .0.0 .2.672.175 .2.0 .0.0 .0.0 .2.672.175 .2.0 .0.0 .0.0 .0.0 .0.0 .0.0 .0.0 .0.0 .0.0 .0.0 .0.0 .0.0 .0.0 .0.0 .0.0 .0.0 .0.0 < | | | | | 141 1040 | | | | | | 0 | | | 0 | | 0 | | | | | |
| 9.99316-AA-7 UNITED AIRLINES PASS THROUGH TRUS 0.01/15/2021 Paydown 2.8036 2.8036 2.8036 0.0 0.0 0.0 2.8038 0.0 0.0 0.0 2.8038 0.0 | | | | | Paydown | | | | | ······ | 0 | | | 0 | | 0 | 0 | | | | |
| 9.99316-AA-7 UNITED AIRLINES PASS THROUGH TRUS 0.01/15/2021 Paydown 2.8036 2.8036 2.8036 0.0 0.0 0.0 2.8038 0.0 0.0 0.0 2.8038 0.0 | 904764-AX-5 | UNILEVER CAPITAL CORP | | 03/15/2021 | NatWest Markets | | 4,980.623 | 4,700,000 | 4,504,527 | | 0 | | | 0 | 4,593,543 | 0 | | | | .05/05/2024 | . 1.E FE |
| | | | | | | | | | | | 0 | | | 0 | | 0 | 0 | 0 | | | |
| | | | | | , | | | | | | | · · · · · · · · · · · · · · · · · · · | ······································ | | | | 0 | | | | |
| | | | 1 | | | | | | | | ······ | | | ······ | | | | | | | |
| | | | | | | | | | | | 0 | | | 0 | | 0 | | | | | |
| | | | | | J P MORGAN SECURITIES | | | | | | 0 | | | 0 | | 0 | | | | | |
| sp30400-AL-8 wELTOWER INC 01/28/2021 Amberst Pierpont 1,321,238 1,250,000 1,267,975 1,267,476 (131) | 94353W-AA-3 | WAAV 171 A - ABS | | 03/15/2021 | Paydown | | | | | | | | | | 5.803 | 0 | 0 | | | | 2.B FE |
| | 1 | | 1 | | | | | | | | | | | | | | | | | | |
| | 050400 41 0 | WELL TOWED LINC | 1 | 01/00/0004 | | | 1 001 000 | 1 050 000 | 1 007 075 | 1 007 440 | _ | (104) | | _ | 1 007 005 | | 50.050 | 50.050 | 00 140 | 01/15/0004 | 2 A EF |
| | | | | | | | | | | | 0 | (131) | ······································ | 0 | | 0 | | | | | |
| 3899999. Subtotal - Bonds - Industrial and Miscellaneous (Unaffiliated) 20, 360, 764 211, 619, 323 212, 585, 547 193, 600, 864 0 (30, 143) 0 212, 443, 079 0 6, 928, 403 6, 928, 403 2, 351, 671 XXX XXX 8399997. Total - Bonds - Part 4 357, 139, 526 348, 862, 137 349, 436, 000 301, 370, 089 0 (21, 552) 0 349, 326, 270 0 6, 823, 974 6, 823, 974 2, 428, 287 XXX XXX 8399998. Total - Bonds - Part 5 XXX | | | | | | | | | | | 0 | 7 | | 0 | | 0 | | | | | |
| 8399997. Total - Bonds - Part 4 357, 139, 526 349, 862, 137 349, 436, 000 301, 370, 089 0 (21, 552) 0 349, 326, 270 0 6, 823, 974 6, 823, 974 2, 428, 287 XXX XXX 8399998. Total - Bonds - Part 5 XXX XXX< | P39198-AA-7 | FERMACA ENTERPRISES S DE RL DE CV | D | 03/30/2021 . | Paydown | | | | | | 0 | (891) | | 0 | | 0 | 0 | 0 | 2, 193 | | . 2.B FE |
| 8399997. Total - Bonds - Part 4 357, 139, 526 349, 862, 137 349, 436, 000 301, 370, 089 0 (21, 552) 0 349, 326, 270 0 6, 823, 974 6, 823, 974 2, 428, 287 XXX XXX 8399998. Total - Bonds - Part 5 XXX XXX< | 3800000 | Subtotal - Bonds - Industrial and Misco | allano | ous (Inaffil | ated) | - | 220 260 76/ | 211 610 202 | 212 595 547 | 103 600 964 | ٥ | (00 1/0) | 0 (20 142) | n | 212 //2 070 | 0 | 6 000 A00 | 6 000 A00 | 2 251 671 | XXX | XXX |
| 8399998. Total - Bonds - Part 5 XXX | - | | Suand | | alouj | | | | | | v | | · · · · · · | | | | 1. 1. | | | | |
| 8399999. Total - Bonds 357, 139, 526 348, 862, 137 349, 436, 000 301, 370, 089 0 (21, 552) 0 (21, 552) 0 349, 326, 270 0 6, 823, 974 6, 823, 974 2, 428, 287 XXX XXX | 8399997. T | l otal - Bonds - Part 4 | | | | | 357, 139, 526 | 348,862,137 | 349,436,000 | 301,370,089 | 0 | (21,552) | 0 (21,552) | 0 | 349, 326, 270 | 0 | 6,823,974 | 6,823,974 | 2,428,287 | XXX | XXX |
| 8399999. Total - Bonds 357, 139, 526 348, 862, 137 349, 436, 000 301, 370, 089 0 (21, 552) 0 (21, 552) 0 349, 326, 270 0 6, 823, 974 6, 823, 974 2, 428, 287 XXX XXX | 8399998 T | Fotal - Bonds - Part 5 | | | | | XXX | XXX | XXX | XXX | XXX | XXX | XXX XXX | XXX | XXX | XXX | XXX | XXX | XXX | XXX | XXX |
| | | | | | | | | | | | | | | | | 1 | | | | | |
| 8999997. Total - Preferred Stocks - Part 4 0 XXX 0 XXX XXX | | | | | | | 357, 139, 526 | | 349,436,000 | 301,370,089 | 0 | (21,552) | 0 (21,552) | 0 | 349,326,270 | 0 | 6,823,974 | 6,823,974 | 2,428,287 | | |
| | 8999997. T | Fotal - Preferred Stocks - Part 4 | | | | | 0 | XXX | 0 | 0 | 0 | 0 | 0 0 | 0 | 0 | 0 | 0 | 0 | 0 | XXX | XXX |
| | | | | | | | | | | • | | | , i | | · · | | , v | | v | | |

SCHEDULE D - PART 4

| | | | | | | | | | | | | er Bannig a | le earrein | 0.00.00 | | | | | | | |
|-----------|-------------------------------------|------|----------|--------------|-----------|---------------|-----------|-------------|-------------|------------|------------|-------------|--------------|-----------|-------------|-----------|-----------|------------|-----------|----------|----------|
| 1 | 2 | 3 | 4 | 5 | 6 | 7 | 8 | 9 | 10 | Ch | ange In Bo | ok/Adjusted | Carrying Va | lue | 16 | 17 | 18 | 19 | 20 | 21 | 22 |
| | | | | | | | | | | 11 | 12 | 13 | 14 | 15 | | | | | | | NAIC |
| | | | | | | | | | | | | | | | | | | | | | Desig- |
| | | | | | | | | | | | | | | | | | | | | | nation, |
| | | | | | | | | | | | | | | | | | | | | | NAIC |
| | | | | | | | | | | | | | Total | Total | | | | | | | Desig- |
| | | | | | | | | | | | | Current | Change in | Foreign | | | | | Bond | | nation |
| | | | | | | | | | | | | Year's | Book/ | Exchange | Book/ | | | | Interest/ | | Modifier |
| | | | | | | | | | Prior Year | | Current | Other Than | Adjusted | Change in | Adjusted | Foreign | | | Stock | Stated | and |
| | | | | | | | | | Book/ | Unrealized | Year's | Temporary | | Book | Carrying | Exchange | Realized | | Dividends | Con- | SVO |
| CUSIP | | | | | Number of | | | | Adjusted | Valuation | (Amor- | Impairment | , , | /Adjusted | Value at | Gain | Gain | Total Gain | Received | tractual | Admini- |
| Ident- | | For- | Disposal | Name | Shares of | Consid- | | Actual | Carrying | Increase/ | tization)/ | Recog- | (11 + 12 - | Carrying | Disposal | (Loss) on | (Loss) on | (Loss) on | During | Maturity | strative |
| ification | Description | eign | Date | of Purchaser | Stock | eration | Par Value | Cost | Value | (Decrease) | , | 0 | ` 13) | Value | Date | Disposal | Disposal | Disposal | Year | Date | Symbol |
| 8999998. | Total - Preferred Stocks - Part 5 | | | - | · | XXX | XXX | XXX | XXX | XXX | XXX | XXX | XXX | XXX | XXX | XXX | XXX | XXX | XXX | XXX | XXX |
| 8999999. | Total - Preferred Stocks | | | | | 0 | XXX | 0 | 0 | 0 | 0 | 0 | 0 | 0 | 0 | 0 | 0 | 0 | 0 | XXX | XXX |
| 9799997. | Fotal - Common Stocks - Part 4 | | | | | 0 | XXX | 0 | 0 | 0 | 0 | 0 | 0 | 0 | 0 | 0 | 0 | 0 | 0 | XXX | XXX |
| 9799998. | Fotal - Common Stocks - Part 5 | | | | | XXX | XXX | XXX | XXX | XXX | XXX | XXX | XXX | XXX | XXX | XXX | XXX | XXX | XXX | XXX | XXX |
| 9799999. | Fotal - Common Stocks | | | | | 0 | XXX | 0 | 0 | 0 | 0 | 0 | 0 | 0 | 0 | 0 | 0 | 0 | 0 | XXX | XXX |
| 9899999. | Total - Preferred and Common Stocks | S | | | | 0 | XXX | 0 | 0 | 0 | 0 | 0 | 0 | 0 | 0 | 0 | 0 | 0 | 0 | XXX | XXX |
| 9999999 - | Totals | | | | | 357, 139, 526 | XXX | 349,436,000 | 301,370,089 | 0 | (21,552) | 0 | (21,552) | 0 | 349,326,270 | 0 | 6,823,974 | 6,823,974 | 2,428,287 | XXX | XXX |

Schedule DB - Part A - Section 1 - Options, Caps, Floors, Collars, Swaps and Forwards Open **NONE**

> Schedule DB - Part B - Section 1 - Futures Contracts Open **NONE**

Schedule DB - Part B - Section 1B - Brokers with whom cash deposits have been made **NONE**

Schedule DB - Part D - Section 1 - Counterparty Exposure for Derivative Instruments Open **NONE**

Schedule DB - Part D-Section 2 - Collateral for Derivative Instruments Open - Pledged By **NONE**

Schedule DB - Part D-Section 2 - Collateral for Derivative Instruments Open - Pledged To **NONE**

Schedule DB - Part E - Derivatives Hedging Variable Annuity Guarantees **NONE**

Schedule DL - Part 1 - Reinvested Collateral Assets Owned **NONE**

Schedule DL - Part 2 - Reinvested Collateral Assets Owned **NONE**

STATEMENT AS OF MARCH 31, 2021 OF THE UNITED GUARANTY RESIDENTIAL INSURANCE COMPANY SCHEDULE E - PART 1 - CASH

| •••• | | | | $1 \times 1 + 0$ | | | | |
|---|-------|----------|-------------------|------------------|-------------|---------------------|-------------|---|
| | | Month | End Depository | Balances | | | | |
| 1 | 2 | 3 | 4 | 5 | | lance at End of Eac | | 9 |
| | | | Amount of | Amount of | 6 | uring Current Quart | 8 | - |
| | | | Interest Received | | 0 | 1 | 0 | |
| | | Rate of | | at Current | | | | |
| Depository | Code | Interest | Quarter | Statement Date | First Month | Second Month | Third Month | * |
| Bank of America Concord, CA | | 0.000 | 0 | 0 | | 8,084,250 | | XXX |
| Wells Fargo Charlotte, NC | | 0.000 | 0 | 0 | | 8,514,716 | | XXX |
| Bank of New York Mellon New York, NY | | 0.000 | 0 | 0 | | | | XXX |
| 0199998. Deposits in 0 depositories that do not | | | | | | | | |
| exceed the allowable limit in any one depository (See | | | | | | | | |
| instructions) - Open Depositories | XXX | XXX | 0 | 0 | 0 | 0 | 0 | XXX |
| 0199999. Totals - Open Depositories | XXX | XXX | 0 | 0 | 18,304,214 | 16,918,143 | 21,664,961 | XXX |
| 0299998. Deposits in 0 depositories that do not | | | | | | | | |
| exceed the allowable limit in any one depository (See instructions) - Suspended Depositories | XXX | XXX | 0 | 0 | 0 | 0 | 0 | xxx |
| 0299999. Totals - Suspended Depositories | XXX | XXX | 0 | 0 | 0 | 0 | 0 | XXX |
| 0399999. Total Cash on Deposit | XXX | XXX | 0 | 0 | 18.304.214 | 16,918,143 | 21,664,961 | XXX |
| | | | | ů | 10,304,214 | 10,910,143 | 21,004,901 | |
| 0499999. Cash in Company's Office | XXX | XXX | XXX | XXX | U | U | 0 | XXX |
| | | | | | | | | |
| | ••••• | | | | | | | ••••• |
| | | | | | | | | ••••• |
| | | | | | | | | |
| | | | | | | | | |
| | ••••• | | | | | | | • |
| | | | | | | | | + |
| | | | | | | | | |
| ••••••• | | | | | | | | |
| 0599999. Total - Cash | XXX | XXX | 0 | 0 | 18,304,214 | 16,918,143 | 21,664,961 | XXX |

SCHEDULE E - PART 2 - CASH EQUIVALENTS

Show Investments Owned End of Current Quarter

| 2 | | 3 | ed End of Current | 5 | 6 | 7 | 8 | 9 |
|--|-------------|------|-------------------|-----------------|---------------------------------------|--------------------|--------------------|-----------------|
| | | 5 | - | 5 | 0 | , Book/Adjusted | Amount of Interest | Amount Received |
| CUSIP Descripti | on | Code | Date Acquired | Rate of Interes | t Maturity Date | Carrying Value | Due and Accrued | During Year |
| 0599999. Total - U.S. Government Bonds | | ľ | | | · · · · · · · · · · · · · · · · · · · | 0 | 0 | 0 |
| 1099999. Total - All Other Government Bonds | | | | | | 0 | 0 | 0 |
| 1799999. Total - U.S. States, Territories and Possessions Bonds | | | | | | 0 | 0 | 0 |
| 2499999. Total - U.S. Political Subdivisions Bonds | | | | | | 0 | 0 | 0 |
| 3199999. Total - U.S. Special Revenues Bonds | | | | | | 0 | 0 | 0 |
| 3899999. Total - Industrial and Miscellaneous (Unaffiliated) Bonds | | | | | | 0 | 0 | 0 |
| 4899999. Total - Hybrid Securities | | | | | | 0 | 0 | 0 |
| 5599999. Total - Parent, Subsidiaries and Affiliates Bonds | | | | | | 0 | 0 | 0 |
| 6099999. Subtotal - SVO Identified Funds | | | | | | 0 | 0 | 0 |
| 6599999. Subtotal - Unaffiliated Bank Loans | | | | | | 0 | 0 | 0 |
| 7699999. Total - Issuer Obligations | | | | | | 0 | 0 | 0 |
| 7799999. Total - Residential Mortgage-Backed Securities | | | | | | 0 | 0 | 0 |
| 7899999. Total - Commercial Mortgage-Backed Securities | | | | | | 0 | 0 | 0 |
| 7999999. Total - Other Loan-Backed and Structured Securities | | | | | | 0 | 0 | 0 |
| 8099999. Total - SVO Identified Funds | | | | | | 0 | 0 | 0 |
| 8199999. Total - Affiliated Bank Loans | | | | | | 0 | 0 | 0 |
| 8299999. Total - Unaffiliated Bank Loans | | | | | | 0 | 0 | 0 |
| 8399999. Total Bonds | | | | | | 0 | 0 | 0 |
| 262006-20-8 DREYFUS GVT CSH MGT INST | | | | | 0.030 | | | |
| 262006-20-8 DREYFUS GVT CSH MGT INST | | | | | 0.030 | | | 1 |
| 8699999. Subtotal - All Other Money Market Mutual Funds | | | | | | 49.695.595 | 1.679 | 42 |
| | | | | | | 40,000,000 | 1,010 | |
| | | | | | | | | |
| | | | | | | | | |
| | | | | | | | | |
| | | | | | | | | |
| | | | | | | | | |
| | | | | | | | | |
| | | | | | | | | |
| | | | | | | | | |
| | | | | | | | | |
| | | | | | | | | |
| | | | | | | | | |
| | | | | | | | | |
| | | | | | | | | |
| | | | | | | | | |
| | ······ ·· | | | | | | | |
| 9999999 - Total Cash Equivalents | | | | | | 49.695.595 | 1.679 | |